**Postgraduate Diploma** OPU-IVF and Embryo Transfer in Domestic Mammals



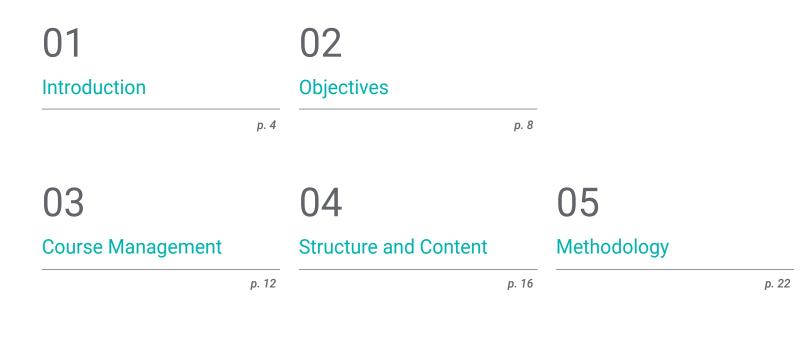


**Postgraduate Diploma** OPU-IVF and Embryo Transfer in Domestic Mammals

- » Modality: online
- » Duration: 6 months
- » Certificate: TECH Technological University
- » Dedication: 16h/week
- » Schedule: at your own pace
- » Exams: online

Website: www.techtitute.com/us/veterinary-medicine/postgraduate-diploma/postgraduate-diploma-opu-ivf-embryo-transfer-domestic-mammals

## Index



06 Certificate

## 01 Introduction

Update your knowledge in OPU-IVF and Embryo Transfer in Domestic Mammals with this complete program. During these months of specialization, you will learn to analyze the physiology of reproduction in females; examine the methods and programs of artificial insemination in the different species of domestic mammals, and study new reproduction technologies in depth, as well as their effectiveness in their technical application.



This program is the best option you can find to specialize in OPU-IVF and Embryo Transfer in Domestic Mammals and make more accurate diagnoses"

## tech 06 | Introduction

From the earliest data on animal reproduction in Egyptian hieroglyphs, through the ancient veterinarians to the present day, humankind has always been interested in the study of animal reproduction to increase populations and obtain better yields.

Animal reproduction has evolved exponentially in recent decades and its current development means that technologies implemented a few years ago are now obsolete. Technique, science and human genius combine and bring, as a consequence, results that are identical to natural reproduction.

The objective of this Postgraduate Diploma focuses on the mastery and control of all physiological, pathological and biotechnological aspects that affect the organic reproductive function of domestic animals. The species studied in this Postgraduate Diploma are: bovids, equidae, swine, sheep, goats and canids; selection made based on the importance and development of assisted reproduction at present.

This Postgraduate Diploma is developed to provide more in-depth knowledge of the specialization in the different techniques of OPU-IVF and Embryo Transfer in Domestic Mammals.

The group of professors teaching the Postgraduate Diploma is made up of specialists in animal reproduction with a work history of more than 30 years of experience, not only in the field of teaching, but also with practical activity, research and directly in livestock farms and animal reproduction centers. In addition, the teaching team is actively developing the most up-to-date techniques in assisted reproduction biotechnologies, making genetic material of different species of international zootechnical interest available to the market.

The Postgraduate Diplomawill be based on the theoretical and scientific aspects, combining them with the practical and applicable professionalism of each of the subjects in the current work. Continuous specialization after completing undergraduate studies is sometimes complicated and difficult to balance with professional and family activities, so, this TECH Postgraduate Diploma gives students the opportunity to continue training and specializing online with a large amount of practical audiovisual support that will allow them to advance in reproductive techniques in their work environment.

This **Postgraduate Diploma in OPU-IVF and Embryo Transfer in Domestic Mammals** contains the most complete and up-to-date educational program on the market. The most important features of the program include:

- Case studies presented by experts in OPU- IVF and Embryo Transfer in Domestic Mammals
- The graphic, schematic, and practical contents with which they are created, provide scientific and practical information on the disciplines that are essential for professional development
- Latest developments in OPU-IVF and Embryo Transfer in Domestic Mammals
- Practical exercises where self-assessment can be used to improve learning
- Its special emphasis on innovative methodologies in OPU- IVF and Embryo Transfer in Domestic Mammals
- Theoretical lessons, questions to the expert, debate forums on controversial topics, and individual reflection assignments
- Content that is accessible from any fixed or portable device with an Internet connection



Do not miss the opportunity to take this Postgraduate Diploma in OPU-FIV and Embryo Transfer in Domestic Mammals with us. It's the perfect opportunity to advance your career"

### Introduction | 07 tech

This Postgraduate Diploma is the best investment you can make in selecting a refresher program to update your knowledge in OPU-IVF and Embryo Transfer in Domestic Mammals"

The multimedia content, developed with the latest educational technology, will provide the professional with situated and contextual learning, i.e., a simulated environment that will provide immersive learning programmed to train in real situations.

This program is designed around Problem-Based Learning, whereby the specialist must try to solve the different professional practice situations that arise throughout the program. For this purpose, the professional will be assisted by an innovative interactive video system created by renowned experts in OPU-IVF and Embryo Transfer in Domestic Mammals with extensive experience. This program comes with the best educational material, providing you with a contextual approach that will facilitate your learning.

This 100% online program will allow you to combine your studies with your professional work while increasing your knowledge in this field.

# 02 **Objectives**

The program in OPU- FIV and Embryo Transfer in Domestic Mammals is oriented to facilitate the performance of the veterinary professional with the latest advances and most innovative treatments in the sector.

66


This is the best option to learn about the latest advances in OPU- IVF and Embryo Transfer in Domestic Mammals"

## tech 10 | Objectives



### **General Objectives**

- Analyze the physiology of reproduction in females
- Establish the specific and concrete differences between the estrous cycle and the sexual cycle in different mammalian females
- Define the pathologies that affect reproduction programs in females
- Examine artificial insemination methods and programs in different species of domestic mammals
- Identify the importance of embryo transfer as a methodology for germplasm banking and genetic improvement
- Examine the development of follicular puncture (OPU), in vitro fertilization (IVF) and intracytoplasmic sperm injection (ICSI) as application techniques in embryo implantation and genetic improvement programs
- Analyze the use of the latest reproductive technologies in genetic selection programs
- Develop a comprehensive study of new reproductive technologies and their effectiveness in their technical application
- Specify the epigenetic alterations in animal reproduction and the bioethical aspects of their application in animals



## Objectives | 11 tech



### **Specific Objectives**

#### Module 1. Female Reproduction

- Demonstrate the onset of sexual activity in females and the functioning of the hypothalamic-pituitary-gonadal axis
- Develop the scientific mechanisms of follicular surges in the sexual cycle
- Identify hormonal factors for growth and regulation of oocyte maturation
- Examine and establish the importance of the corpus luteum as an endocrine organ in female reproduction
- Substantiate the importance of the uterus and its physiology in the development of gestation
- Evaluate postpartum reproductive activity of females
- Compile methods of diagnosis and treatment of reproductive pathologies in females

#### Module 2. Reproductive Biotechnologies in Females

- Analyze synchronization protocols for fixed-time artificial insemination (FTAI)
- Substantiate the effects of hormones in the IATF programs
- Evaluate the issues involved in an embryo transfer program
- Present superovulation and synchronization protocols in embryo donors
- Establish systems for handling and valuation of embryos at commercial level
- Compile the different methods of embryo and oocyte preservation
- Develop OPU programs as an alternative methodology to embryo transfer
- Analyze the assessment criteria for embryo implantation in recipients

#### Module 3. Latest Advances in Reproductive Technologies

- Examine MOET, BLUP and Genomics methods for their implementation in selection programs
- Establish the technique of oocyte collection in impuberant females and its effective application as a shortening of the generation interval
- Determine the methods of animal cloning and their technical application
- Propose the different embryo biopsy techniques for preimplantational genetic diagnosis
- Establish the characteristics of transgenic animals
- Apply primordial embryonic cells in animal production
- Substantiate the mechanism of action in the application of the CRISPR technique



A path to achieve training and professional growth that will propel you towards a greater level of competitiveness in the employment market"

## 03 Course Management

The program includes in its teaching staff leading experts in OPU-IFV and Embryo Transfer in Domestic Mammals who bring the experience of their work to this specialization. They are world-renowned doctors from different countries with proven theoretical and practical professional experience.

GG

Our teaching team, experts in OPU-IVF in Embryo Transfer in Domestic Mammals, will help you achieve success in your profession"

## tech 14 | Course Management

#### Management




#### Dr. Gomez Peinado, Antonio

- Coordinator of Obstetrics and Reproduction at Alfonso X El Sabio University, Faculty of Veterinary Medicine
- Degree in Veterinary Medicine
- Doctorate in Alfonso X El Sabio University Faculty of Veterinary Medicine Professor of Animal Production



### Dr. Gómez Rodríguez, Elisa

- Professor of Veterinary Medicine at the Alfonso X El Sabio University
- Work development of assisted reproduction techniques at the "Spanish Institute of Animal Genetics and Reproduction" (IEGRA) in Talavera de la Reina, Toledo
- Degree in Veterinary Medicine, Complutense University Madrid
- Postgraduate course "Assisted Reproduction in Cattle Taught by IEGRA, UAX and HUMECO, Talavera de la Reina
- Course on "Bovine Reproductive Ultrasound" Taught by Dr. Giovanni Gnemmi (HUMECO), Talavera de la Reina



## Course Management | 15 tech

### Professors

#### Mr. Pinto González, Agustín

- Veterinarian of the Spanish Institute of Animal Genetics and Reproduction
- Sani Lidia's Veterinarian
- Degree in Veterinary Medicine
- Specialization in Animal Reproduction at IEGRA
- IEGRA's Diploma in Artificial Insemination in Cattle

**666** Update your knowledge through the program in OPU-IVF and Embryo Transfer in Domestic Mammals"

## 04 Structure and Content

The structure of the contents has been designed by the best professionals in the field of OPU-IVF and Embryo Transfer in Domestic Mammals, with an extensive experience and recognized prestige in the profession, supported by the volume of cases reviewed, studied and diagnosed, and with a wide mastery of new technologies applied to veterinary medicine.

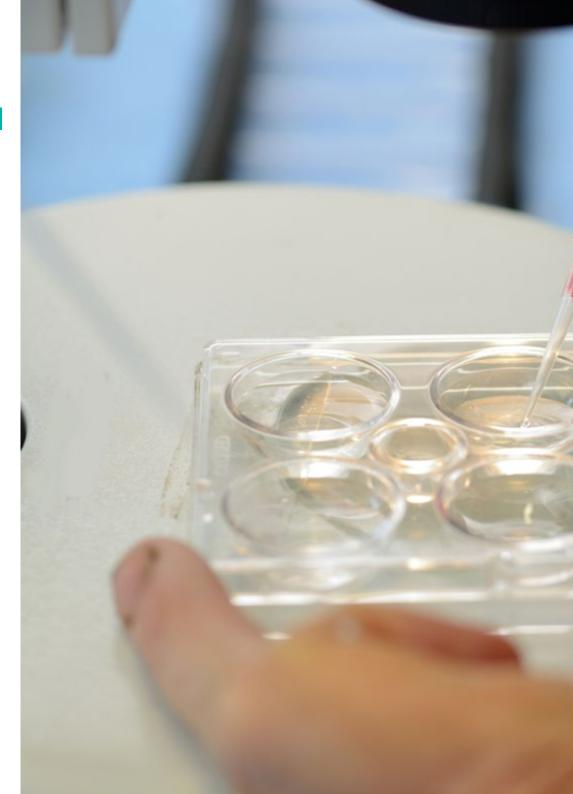
Structure and Content | 17 tech

5 This Postgraduate Diploma in OPU-IVF and Embryo Transfer in Domestic Mammals contains the most complete and up-to-date scientific program on the market"

## tech 18 | Structure and Content

#### Module 1. Female Reproduction

- 1.1. Reproductive Physiology in Females
  - 1.1.1. Onset of Sexual Activity in Females
  - 1.1.2. Hypothalamic-Pituitary-Gonadal Axis
  - 1.1.3. Hormone Control Feedback System
  - 1.1.4. Intervention of Photoperiod in Female Reproductive Physiology
- 1.2. Estrous Cycle and Sexual Cycle Follicular Waves
  - 1.2.1. Estrous Cycle and Sexual Cycle in the Cow
  - 1.2.2. Estrous Cycle and Sexual Cycle in the Mare
  - 1.2.3. Estrous Cycle and Sexual Cycle in Sows
  - 1.2.4. Estrous Cycle and Sexual Cycle in the Goat
  - 1.2.5. Estrous Cycle and Sexual Cycle in Sheep
  - 1.2.6. Estrous Cycle and Sexual Cycle in Female Dogs
- 1.3. Oocyte Maturation and Ovulation
  - 1.3.1. Nuclear Maturation of the Oocyte
  - 1.3.2. Cytoplasmic Maturation of the Oocyte
  - 1.3.3. Hormones and Growth Factors in the Regulation of Oocyte Maturation
  - 1.3.4. Phenomenology of Ovulation
  - 1.3.5. Ovulation Disorders
- 1.4. Corpus Luteum Histology and Pathophysiology
  - 1.4.1. Luteal Cells Histology of the Corpus Luteum
  - 1.4.2. Morphological and Functional Evolution of the Corpus Luteum
  - 1.4.3. Luteolisis
  - 1.4.4. Pathophysiology of the Corpus Luteum
- 1.5. The Uterus and Preparation for Pregnancy
  - 1.5.1. The Uterus as an Organ of Gestation Reception
  - 1.5.2. Histological and Physiological Study of the Uterus
  - 1.5.3. Changes Produced in the Uterus from the Beginning of Gestation to Its Termination
  - 1.5.4. Uterine Pathophysiology





### Structure and Content | 19 tech

- 1.6. Beginning of Postpartum Reproductive Activity
  - 1.6.1. Physiological Conditions Occurring after Childbirth
  - 1.6.2. Recovery of Hypothalamic-Pituitary Activity
  - 1.6.3. Structural Changes of the Gonads in the Postpartum Period
  - 4.6.4. Etiological and Therapeutic Study of Postpartum Anestrus
  - 4.6.5. Fertility-Related Postpartum Incidences
- 1.7. Oocyte Biology and Pathology
  - 1.7.1. Oocyte Morphology
  - 1.7.2. Impact of Nutrition on Oocyte Quality
  - 1.7.3. Alterations in Oocyte Gene Expression
- 1.8. Reproductive Pathologies in Females
  - 1.8.1. Extrinsic Factors Affecting Reproduction in Females
  - 1.8.2. Congenital and Fetal Disorders
  - 1.8.3. Infectious Infertility
  - 1.8.4. Physical and Chromosomal Abnormalities
  - 1.8.5. Hormonal Disorders
- 1.9. Chromosomal Behavior and Achromatic Spindle Formation in Mammalian Oocytes
  - 1.9.1. Introduction
  - 1.9.2. Formation of Achromatic Spindle in Metaphase I and Metaphase II
  - 1.9.3. Chromosome Dynamics and Segregation During Metaphase I and Metaphase II
- 1.10. Follicle and Oocyte Metabolism in Vivo and In Vitro
  - 1.10.1. Relationships between Follicular Cells and the Oocyte
  - 1.10.2. Metabolism of Primordial Follicles and Oocytes
  - 1.10.3. Metabolism of Growing Follicles and Oocytes
  - 1.10.4. Metabolism During the Periovulatory Period

## tech 20 | Structure and Content

#### Module 2. Reproductive Biotechnologies in Females

- 2.1. Artificial Insemination in Ruminant Females
  - 2.1.1. Evolution of Artificial Insemination Methodologies in Females
  - 2.1.2. Heat Detection Methods
  - 2.1.3. Artificial Insemination in Cows
  - 2.1.4. Artificial Insemination in Sheep
  - 2.1.5. Artificial Insemination in Goats
- 2.2. Artificial Insemination in Mare, Sows and Female Dogs
  - 2.2.1. Artificial Insemination in Mares
  - 2.2.2. Artificial Insemination in Sows
  - 2.2.3. Artificial Insemination in Female Dogs
- 2.3. Fixed-Time Artificial Insemination Programs (FTAI)
  - 2.3.1. Functions, Advantages and Disadvantages of FTAI
  - 2.3.2. FTAI Methods
  - 2.3.3. Prostaglandin in Estrus Synchronization
  - 2.3.4. Ovsynch, Cosynch y Presynch
  - 2.3.5. Double-Ovsynch, G6G, Ovsynch-PMSG, and Resynchronization
  - 2.3.6. Effect of Estrogens for Synchronization
  - 2.3.7. Study of Progesterone in Synchronization Programs
- 2.4. Embryo Transfer Donor and Recipient Selection and Management
  - 2.4.1. Importance of Embryo Transfer in Different Species of Domestic Mammals
  - 2.4.2. Reproductive Interest Criteria for Donor Selection
  - 2.4.3. Criteria for the Selection of Recipients
  - 2.4.4. Preparation and Handling of Donors and Recipients
- 2.5. Embryo Transfer Superovulation and Embryo Collection Techniques
  - 2.5.1. Superovulatory Treatments in Different Species of Domestic Mammals
  - 2.5.2. Artificial Insemination During the Development of an E.T
  - 2.5.3. Preparation of the Donor for E.T
  - 2.5.4. Embryo Recovery Techniques in Different Species of Domestic Mammals

- 2.6 Handling and Commercial Evaluation of Embryos
  - 2.6.1. Isolation of Embryos
  - 2.6.2. Embryo Search and Handling Means Used
  - 2.6.3. Embryo Classification
  - 2.6.4. Embryo Washing
  - 2.6.5. Straw Preparation for Transfer or Transport
  - 2.6.6. Physicochemical Conditions for Embryo Maintenance
  - 2.6.7. Basic Equipment and Materials Used
- 2.7. Follicular Puncture (OPU)
  - 2.7.1. Principles of the Technique
  - 2.7.2. Preparation of OPU Females for OPU: Stimulation or Nonstimulation
  - 2.7.3. Methodology of the OPU Technique
- 2.8 In Vitro Fertilization and Intracytoplasmic Sperm Injection (ICSI)
  - 2.8.1. Procurement and Selection of COCS
  - 2.8.2. In Vitro Maturation (IVM)
  - 2.8.3. Conventional in Vitro Fertilization (IVF)
  - 2.8.4. Intracytoplasmic Sperm Injection (ICSI)
  - 2.8.5. In Vitro Culture (IVC)
- 2.9. Embryo Implantation in Recipients
  - 2.9.1. Receiver Synchronization Protocols
  - 2.9.2. Recipient Assessment Criteria Following Synchronization Protocols
  - 2.9.3. Embryo Implantation Technique and Equipment Required
- 2.10. Oocyte and Embryo Cryopreservation
  - 2.10.1. Introduction
  - 2.10.2. Embryo and Oocyte Preservation Methods
  - 2.10.3. Cryopreservation Techniques
  - 2.10.4. Comparison of Embryos Produced In Vitro and In Vivo Embryo Assessment for Freezing and Techniques of Choice

### Structure and Content | 21 tech

#### Module 3. Latest Advances in Reproductive Technologies

- 3.1. Assistance of the Latest Reproductive Technologies in Breeding Programs
  - 3.1.1. Genetic Manipulation Concept and Historical Introduction
  - 3.1.2. Promoters and Gene Expression
  - 3.1.3. Mammalian Cell Transformation Systems
  - 3.1.4. Application Methods in Genetic Improvement: MOET, BLUP and Genomics
- 3.2. Oocyte Collection in Impuberant Females
  - 3.2.1. Donor Selection and Preparation
  - 3.2.2. Ovarian Stimulation Protocols
  - 3.2.3. OPU Technique
  - 3.2.4. Differences between Prepubertal and Adult Females in the Results of Oocyte Retrieval and In Vitro Embryo Production (IVP)
- 3.3. Cloning of Animals of Zootechnical Interest
  - 3.3.1. Introduction and Phases of the Cell Cycle
  - 3.3.2. Methodology of Cloning by Means of Nuclear Transfer
  - 3.3.3. Cloning Application and Effectiveness
- 3.4. Preimplantational Genetic Diagnosis
  - 3.4.1. Introduction
  - 3.4.2. Assisted Hatching
  - 3.4.3. Embryo Biopsy
  - 3.4.4. Applications and Methods of Preimplantational Genetic Diagnosis in Domestic Mammals
- 3.5. Applied Genomics and Proteomics in Genetic Programs
  - 3.5.1. Introduction and Application of Genomics and Proteomics in Veterinary Medicine
  - 3.5.2. Genetic Polymorphisms
  - 3.5.3. Construction of Genetic Maps
  - 3.5.4. Genome Projects and Manipulation
- 3.6. Transgenesis
  - 3.6.1. Introduction
  - 3.6.2. Transgenesis Applications in Domestic Mammals
  - 3.6.3. Gene Transfer Techniques
  - 3.6.4. Characteristics of Transgenic Animals

- 3.7. Primordial Embryonic Cells
  - 3.7.1. Introduction
  - 3.7.2. Pluripotent Embryonic Cell Lines
  - 3.7.3. Embryonic Primordial Cells and Genetic Modification
  - 3.7.4. Application of Primordial Embryonic Cells in Animal Production
- 3.8. Epigenetic Alterations in Animal Reproduction
  - 3.8.1. Introduction and Main Types of Epigenetic Information
  - 3.8.2. Genomic Imprinting Disorders and Assisted Reproduction
  - 3.8.3. Epigenetic Alterations
  - 3.8.4. Epigenetics and Its Intergenerational Responses
  - 3.8.5. Alterations in Normal Oocyte Physiology and Etiology of Imprinting Alterations in Assisted Reproductive Techniques
- 3.9. CRISPR/CAS
  - 3.9.1. Introduction
  - 3.9.2. Structure and Mechanism of Action
  - 3.9.3. Application of the CRISPR/CAS Technique in Animal and Human Models Clinical Trials
  - 3.9.4. The Present and Future of Gene Editing
- 3.10. Bioethics in Mammalian Reproduction
  - 3.10.1. What Is Bioethics?
  - 3.10.2. Ethical and Moral Aspects in the Manipulation of Animal Embryos
  - 3.10.3. Interferences in Genetic Manipulation and Benefits to the Human Species
  - 3.10.4. Biotechnologies: New Horizons



This training will allow you to advance in your career comfortably"

# 05 **Methodology**

This academic program offers students a different way of learning. Our methodology uses a cyclical learning approach: **Relearning.** 

This teaching system is used, for example, in the most prestigious medical schools in the world, and major publications such as the **New England Journal of Medicine** have considered it to be one of the most effective.

## Methodology | 23 tech

Discover Relearning, a system that abandons conventional linear learning, to take you through cyclical teaching systems: a way of learning that has proven to be extremely effective, especially in subjects that require memorization"

## tech 24 | Methodology

#### At TECH we use the Case Method

What should a professional do in a given situation? Throughout the program you will be presented with multiple simulated clinical cases based on real patients, where you will have to investigate, establish hypotheses and, finally, resolve the situation. There is an abundance of scientific evidence on the effectiveness of the method. Specialists learn better, faster, and more sustainably over time.

With TECH you will experience a way of learning that is shaking the foundations of traditional universities around the world. 
 Patient

 Patient

 Research

 Clinical

 Data

According to Dr. Gérvas, the clinical case is the annotated presentation of a patient, or group of patients, which becomes a "case", an example or model that illustrates some peculiar clinical component, either because of its teaching power or because of its uniqueness or rarity. It is essential that the case is based on current professional life, in an attempt to recreate the actual conditions in a veterinarian's professional practice.

Did you know that this method was developed in 1912, at Harvard, for law students? The case method consisted of presenting students with real-life, complex situations for them to make decisions and justify their decisions on how to solve them. In 1924, Harvard adopted it as a standard teaching method"

## The effectiveness of the method is justified by four fundamental achievements:

1. Veterinarians who follow this method not only manage to assimilate concepts, but also develop their mental capacity through exercises to evaluate real situations and knowledge application

**2.** Learning is solidly translated into practical skills that allow the student to better integrate into the real world.

- 3. Ideas and concepts are understood more efficiently, given that the example situations are based on real-life.
- 4. The feeling that the effort invested is effective becomes a very important motivation for veterinarians, which translates into a greater interest in learning and an increase in the time dedicated to working on the course.



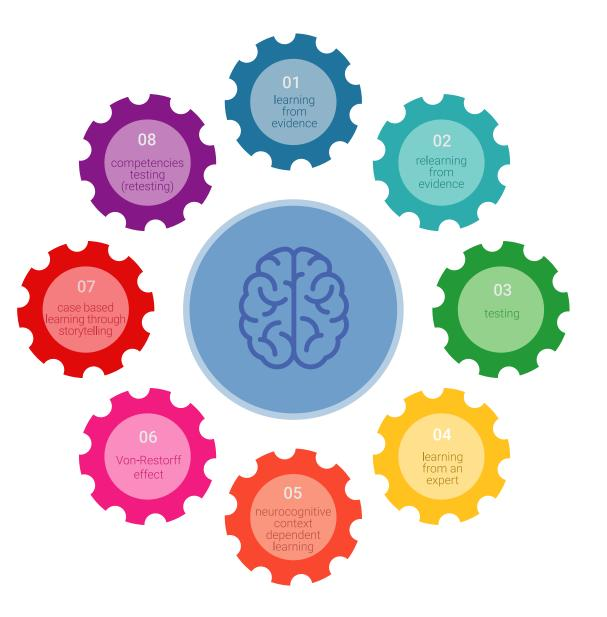
## tech 26 | Methodology

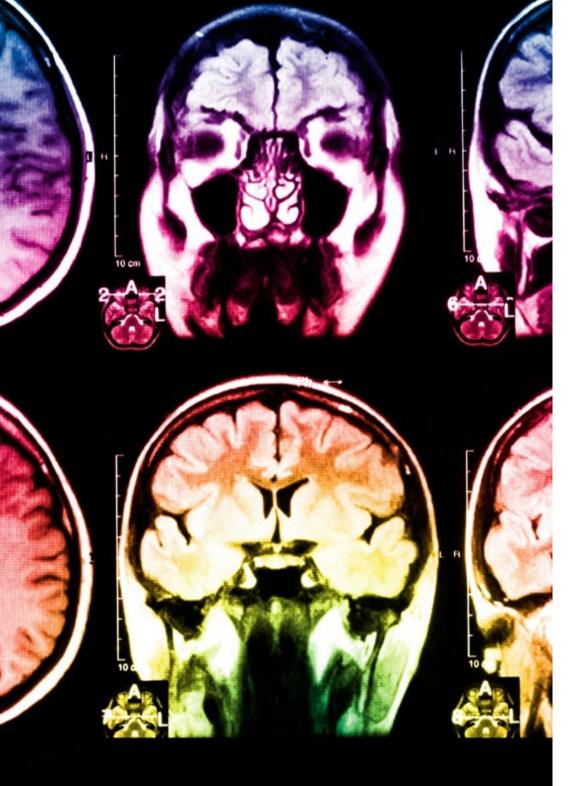
### **Relearning Methodology**

At TECH we enhance the Harvard case method with the best 100% online teaching methodology available: Relearning.

This university is the first in the world to combine the study of clinical cases with a 100% online learning system based on repetition, combining a minimum of 8 different elements in each lesson, a real revolution with respect to the mere study and analysis of cases.

Veterinarians will learn through real cases and by resolving complex situations in simulated learning environments. These simulations are developed using state-of-the-art software to facilitate immersive learning.





## Methodology | 27 tech

At the forefront of world teaching, the Relearning method has managed to improve the overall satisfaction levels of professionals who complete their studies, with respect to the quality indicators of the best online university (Columbia University).

With this methodology more than 65,000 veterinarians have been trained with unprecedented success in all clinical specialties, regardless of the surgical load. Our teaching method is developed in a highly demanding environment, where the students have a high socio-economic profile and an average age of 43.5 years.

Relearning will allow you to learn with less effort and better performance, involving you more in your training, developing a critical mindset, defending arguments, and contrasting opinions: a direct equation for success.

In our program, learning is not a linear process, but rather a spiral (learn, unlearn, forget, and re-learn). Therefore, we combine each of these elements concentrically.

The overall score obtained by TECH's learning system is 8.01, according to the highest international standards.

## tech 28 | Methodology

This program offers the best educational material, prepared with professionals in mind:



#### **Study Material**

All teaching material is produced by the specialists who teach the course, specifically for the course, so that the teaching content is highly specific and precise.

20%

15%

3%

15%

These contents are then applied to the audiovisual format, to create the TECH online working method. All this, with the latest techniques that offer high quality pieces in each and every one of the materials that are made available to the student.



#### Latest Techniques and Procedures on Video

TECH introduces students to the latest techniques, the latest educational advances and to the forefront of current and procedures of veterinary techniques. All of this in direct contact with students and explained in detail so as to aid their assimilation and understanding. And best of all, you can watch the videos as many times as you like.



#### **Interactive Summaries**

The TECH team presents the contents attractively and dynamically in multimedia lessons that include audio, videos, images, diagrams, and concept maps in order to reinforce knowledge.

This exclusive educational system for presenting multimedia content was awarded by Microsoft as a "European Success Story".



#### **Additional Reading**

Recent articles, consensus documents and international guidelines, among others. In TECH's virtual library, students will have access to everything they need to complete their course.

## Methodology | 29 tech



#### Expert-Led Case Studies and Case Analysis

Effective learning ought to be contextual. Therefore, TECH presents real cases in which the expert will guide students, focusing on and solving the different situations: a clear and direct way to achieve the highest degree of understanding.

20%

7%

3%

17%



#### **Testing & Retesting**

We periodically evaluate and re-evaluate students' knowledge throughout the program, through assessment and self-assessment activities and exercises, so that they can see how they are achieving their goals.



#### Classes

There is scientific evidence suggesting that observing third-party experts can be useful.

Learning from an Expert strengthens knowledge and memory, and generates confidence in future difficult decisions.



#### **Quick Action Guides**

TECH offers the most relevant contents of the course in the form of worksheets or quick action guides. A synthetic, practical, and effective way to help students progress in their learning.

## 06 **Certificate**

The Postgraduate Diploma in OPU- IVF and Embryo Transfer in Domestic Mammals guarantees students, in addition to the most rigorous and up-to-date education, access to a qualification issued by TECH Technological University.



Successfully complete this program and receive your university qualification without having to travel or fill out laborious paperwork"

## tech 32 | Certificate

This **Postgraduate Diploma in OPU-IVF and Embryo Transfer in Domestic Mammals** contains the most complete and up-to-date scientific program on the market.

After the student has passed the assessments, they will receive their corresponding **Postgraduate Diploma** issued by **TECH Technological University** via tracked delivery\*.

The diploma issued by **TECH Technological University** will reflect the qualification obtained in the Postgraduate Diploma, and meets the requirements commonly demanded by labor exchanges, competitive examinations, and professional career evaluation committees.

Title: Postgraduate Diploma in OPU-IVF and Embryo Transfer in Domestic Mammals Official N° of Hours: **450 h**.



\*Apostille Convention. In the event that the student wishes to have their paper diploma issued with an apostille, TECH EDUCATION will make the necessary arrangements to obtain it, at an additional cost.

technological university Postgraduate Diploma **OPU-IVF and Embryo** Transfer in Domestic Mammals » Modality: online » Duration: 6 months » Certificate: TECH Technological University » Dedication: 16h/week » Schedule: at your own pace » Exams: online

## **Postgraduate Diploma** OPU-IVF and Embryo Transfer in Domestic Mammals

