



Postgraduate Certificate

Neonatology in Large Animals

» Modality: online

» Duration: 6 weeks

» Certificate: TECH Technological University

» Dedication: 16h/week

» Schedule: at your own pace

» Exams: online

Website: www.techtitute.com/in/veterinary-medicine/postgraduate-certificate/neonatology-large-animals

Index

> 06 Certificate

> > p. 28





tech 06 | Introduction

The Postgraduate Certificate in Neonatology in Large Animals incorporates innovative knowledge, based on the latest scientific evidence, that allows veterinary professionals to stay up-to-date on the newest treatments and emerging diseases that affect large animals across the world as a consequence of globalization.

Specialized and advanced knowledge of these diseases is necessary since outbreaks of some diseases considered eradicated or new ones may occur in all countries of the world.

With respect to ruminants, although their handling and the diseases they suffer from are different from those of horses, they must also be understood with sufficient scientific expertise to be able to establish adequate treatments and accurate prognoses. Horses are animals that are used both for leisure and as companion animals, as well as in different sports disciplines, which adds an important added economic value. It is essential to have a high level of knowledge in Internal Medicine to be able to work with these horses, since, due to their economic value, they are not readily accessible to clinicians with little training.

This Postgraduate Certificate is designed by professors with the highest recognized degree of specialization, thus guaranteeing its quality in all aspects, both clinical and scientific, of large animals.

This **Postgraduate Certificate in Neonatology in Large Animals** contains the most complete and up-to-date scientific program on the market. The most important features include:

- Practical Cases presented by experts in Neonatology in Large Animals
- The graphic, schematic, and practical contents with which they are created, provide scientific and practical information on the disciplines that are essential for professional development
- Latest innovations on Neonatology in Large Animals
- Practical exercises where self-assessment can be used to improve learning
- Special emphasis on innovative methodologies in Neonatology in Large Animals
- Theoretical lessons, questions to the expert, debate forums on controversial topics, and individual reflection assignments
- Content that is accessible from any fixed or portable device with an Internet connection



Get trained with us and learn how to diagnose and treat diseases in large animals, in order to improve their quality of life"



This course is the best investment you can make when choosing a refresher program to update your existing knowledge of Neonatology in Large Animals"

The teaching staff includes professionals from the field of veterinary medicine, who bring to this training the experience of their work, in addition to recognized specialists from reference societies and prestigious universities.

The multimedia content, developed with the latest educational technology, will provide the professional with situated and contextual learning, i.e., a simulated environment that will provide immersive training programmed to train in real situations.

This program is designed around Problem-Based Learning, whereby the specialist must try to solve the different professional practice situations that arise throughout the program. For this, the professional will have the help of an innovative interactive video system made by renowned and experienced experts in Internal Medicine in Large Animals.

This program comes with the best educational material, providing you with a contextual approach that will facilitate your learning.

A 100% online program will allow you to combine your studies with your professional work while increasing your knowledge in this field.







tech 10 | Objectives

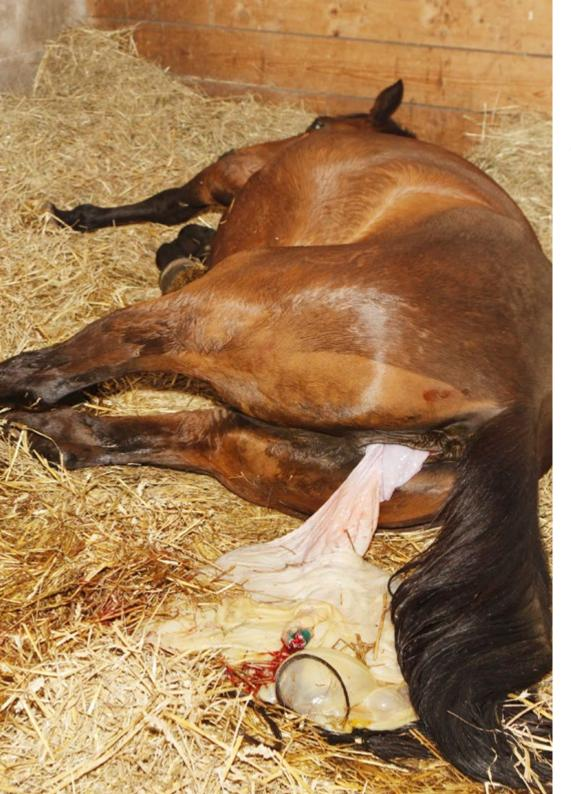


General Objectives

- Establish an appropriate methodology for emergency care in newborns
- Develop knowledge of the main pathologies that affect them, their diagnosis and treatment
- Establish monitoring and treatment guidelines for a hospitalized foal







Objectives | 11 tech



Specific Objectives

- Determine how to perform a complete physical examination of systems in a newborn foal
- Analyze the diagnostic procedures used in neonatology and their interpretation
- Recognize the diseases specific to neonates and the particularities of those that also occur in adult horses
- Establish neonatal intensive care, care of the nursing foal, and enteral and parenteral feeding of the foal that cannot suckle
- Determine the need to carry out a cardiopulmonary resuscitation and how to do so
- Identify foals in a critical condition and establish the prognosis according to the clinical and laboratory parameters
- Examine the particularities of antibiotherapy, fluid therapy and other treatments in newborn foals
- Analyze the main pathologies affecting newborn calves, sheep, goats and camelids





tech 14 | Course Management

Management




Dr. Martín Cuervo, María

- Doctor of Veterinary Medicine from the University of Extremadura. Doctoral thesis on Inflammation Markers in Horses in a Critica Condition, 2017
- Degree in Veterinary Medicine from the University of Cordoba
- President of the Scientific Committee in the National Congress of the Spanish Association of Equine Veterinarians (AVEE), 2020
- Member of the Scientific Committee in the International Committee of the International Purebred Spanish Horse Show (SICAB), 2020
- Veterinarian, member of the European Board of Veterinary Specialization (EBVS) and the European College of Equine International Medicine (ECVIM)
- Member of the Spanish Association of Equine Veterinarians (AVEE)
- Head of the Equinie Internal Medicine Services in the University of Extremadura (from 2015-present)



Dr. Barba Recreo, Marta

- PhD in Biomedical Sciences, Auburn University, Alabama, USA, in 2016
- Diplomate of the American College of Internal Medicine, Large Animal in 2015
- Degree in Veterinary Medicine from the University of Zaragoza in 2009
- Head of the Equine Internal Medicine Service, Clinical Veterinary Hospital, CEU Cardenal Herrera University, Valencia



Course Management | 15 tech

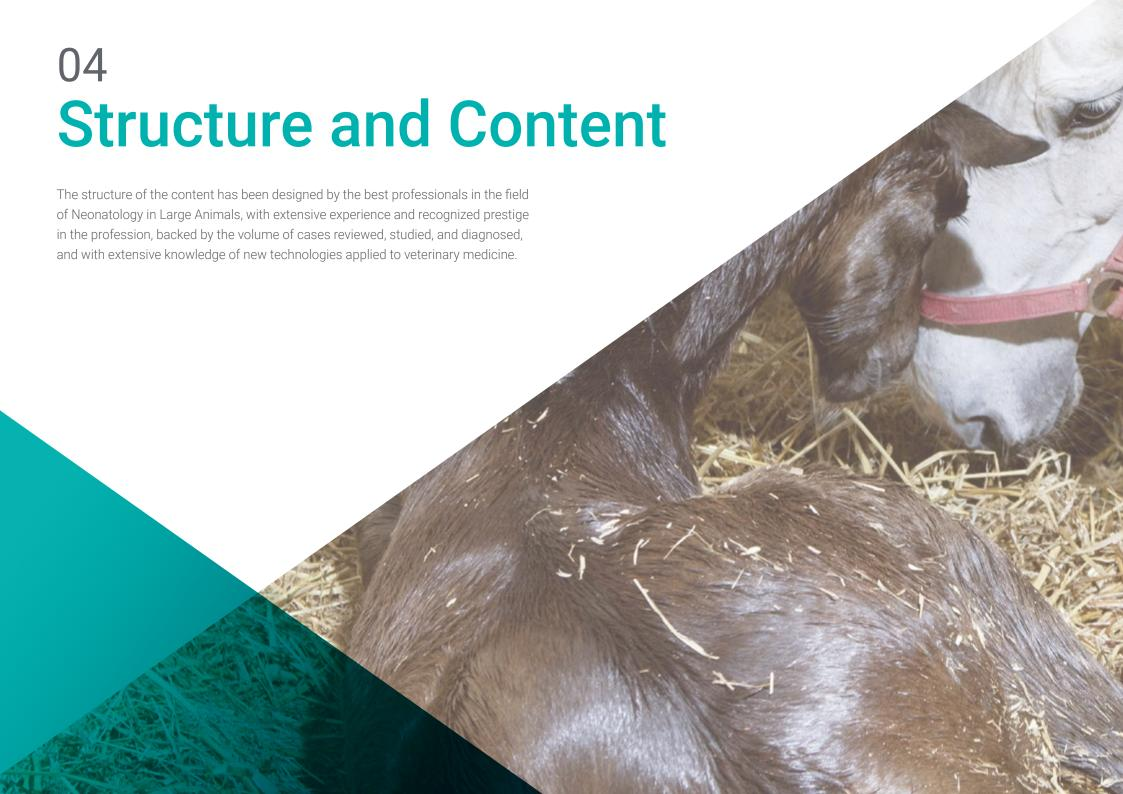
Professors

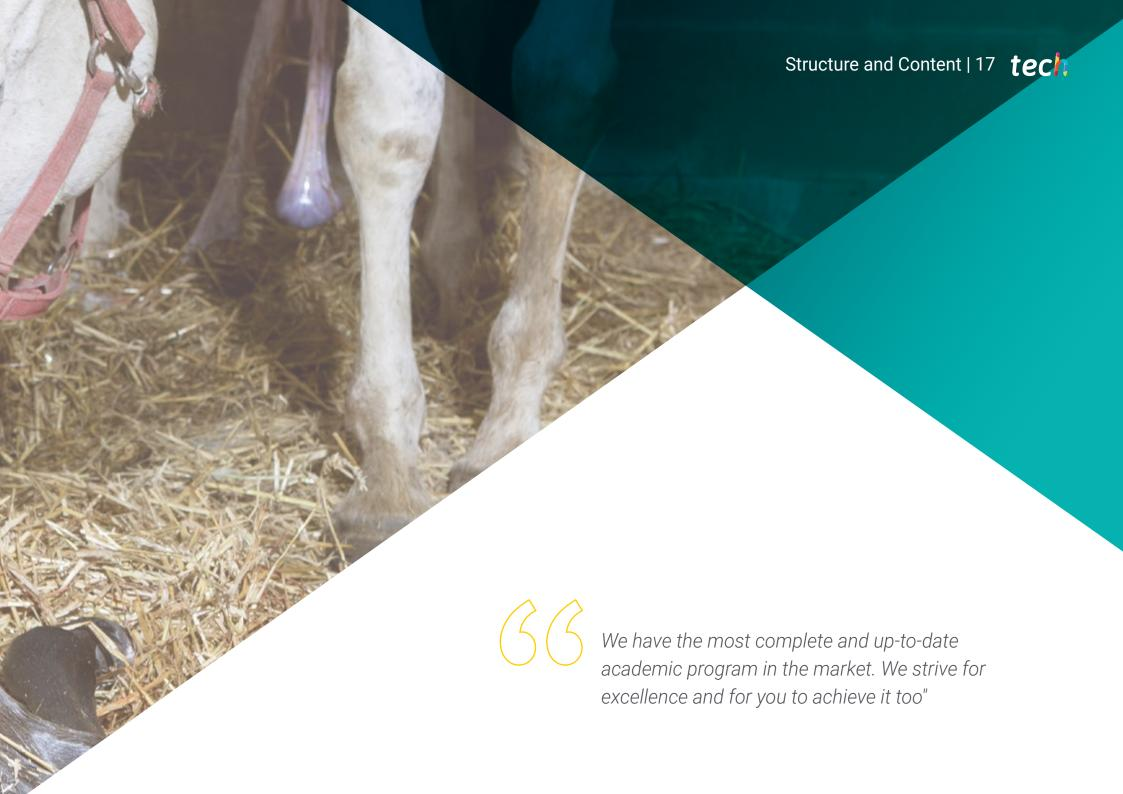
Dr. Díez de Castro, Elisa

- PhD Veterinary Medicine from the University of Cordoba Doctoral thesis in Equine Endocrinology in 2015
- Graduate of the European College of Equine Internal Medicine (ECEIM)
- Degree in Veterinary Medicine from the University of Cordoba
- Associate Professor of the Animal Medicine and Surgery Department at the University of Cordoba for the training and evaluation of the supervised internship (rotatory) of the fifth year students of the veterinary degree
- Equine Internal Medicine Service at Clinical Veterinary Hospital at the University of Cordoba

Dr. Medina Torres, Carlos E.

- PhD in Veterinary Sciences from the University of Guelph, Ontario, Canada, 2009
- Diploma from the American College of Internal Medicine, specializing in Large Animals and from the European College of Equine Internal Medicine
- PhD from the University of Queensland, Australia, 2015
- 2017- Senior Lecturer and Clinical Specialist in Internal Medicine at the University of Queensland, Australia





tech 18 | Structure and Content

Module 1. Neonatology in Large Animals

- 1.1. Clinical Approach to Newborn Foals
 - 1.1.1. Examination of Newborn Foals
 - 1.1.2. System Evaluation
 - 1.1.3. Examination of the Mother and the Placenta
- 1.2. Septicemia in Foals
 - 1.2.1. Risk Factors
 - 1.2.2. Clinical Signs
 - 1.2.3. Diagnosis
 - 1.2.4. Treatment
 - 1.2.5. Prognosis
- 1.3. Neonatal Hypoxia Syndrome in Foals
 - 1.3.1. Etiopathogenesis
 - 1.3.2. Clinical Signs
 - 1.3.3. Diagnosis
 - 1.3.4. Treatment
 - 1.3.5. Prognosis
- 1.4. Respiratory Alterations in Newborn Foals
 - 1.4.1. Choanal Atresia
 - 1.4.2. Wry Nose
 - 1.4.3. Pneumonia
 - 1.4.4. Acute Respiratory Distress Syndrom
 - 1.4.5 Rib Fracture
 - 1.4.6. Management of Foals With Pulmonary Pathologies
- 1.5. Genitourinary Alterations in Newborn Foals
 - 1.5.1. Patent Urachus
 - 1.5.2. Uroperitoneum
 - 1.5.3. Renal Insufficiency
 - 1.5.4. Inquinal and Scrotal Hernias
 - 1.5.5. Ectopic Urethers

- Digestive Alterations in Newborn Foals
 - 1.6.1. Dysphagia
 - 1.6.2. Gastric Ulcer Syndrome
 - 1.6.3. Approach to Newborns With Colic
 - 1.6.4. Meconium Impaction
 - 1.6.5. Diarrhea / Enterocolitis
- 1.7. Intensive Care, Treatment and Procedures
 - 1.7.1. Monitoring of the Newborn
 - 1.7.2. Care of the Nursing Foal
 - 1.7.3. Fluid Therapy
 - 1.7.4. Food for a Sick Foal
 - 1.7.5. Antibiotherapy
 - 1.7.6. Cardiopulmonary Resuscitation
- 1.8. Main Problems in Calves
 - 1.8.1. Congenital Diseases
 - 1.8.2. Trauma and Death During Birth
 - 1.8.3. Prematurity, Dysmaturity and Neonatal Maladjustment
 - 1.8.4. Diseases and Perinatal Problems
 - 1.8.5. Diseases Associated With Reproductive Biotechnologies
 - 1.8.6. Failure of Transfer of Colostral Immunoglobulins
 - 1.8.7. Diarrhea in Calves
- 1.9. Main Problems in New Born Small Ruminants
 - 1.9.1. Congenital Diseases
 - 1.9.2. Prematurity, Dysmaturity and Neonatal Maladjustment
 - 1.9.3. Perinatal Problems
 - 1.9.4. Gastrointestinal Tract Diseases
 - 1.9.5. Locomotor Apparatus Diseases
 - 1.9.6. Failure of Transfer of Colostral Immunoglobulins
- 1.10. Main Problems in Newborn Camelids
 - 1.10.1. Congenital Diseases
 - 1.10.2. Prematurity, Dysmaturity and Neonatal Maladjustment
 - 1.10.3. Perinatal Problems
 - 1.10.4. Gastrointestinal Tract Diseases
 - 1.10.5. Locomotor Apparatus Diseases
 - 1.10.6. Failure of Transfer of Colostral Immunoglobulins





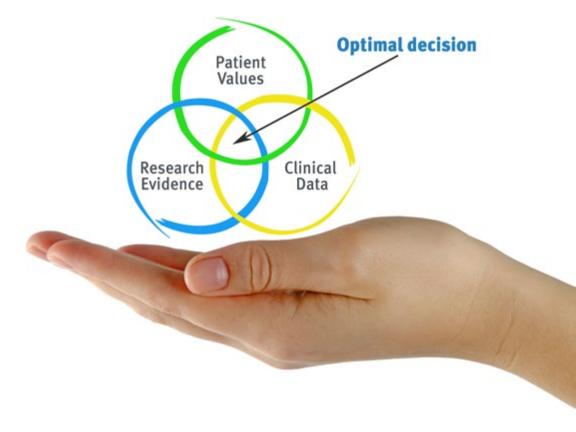


tech 22 | Methodology

At TECH we use the Case Method

What should a professional do in a given situation? Throughout the program you will be presented with multiple simulated clinical cases based on real patients, where you will have to investigate, establish hypotheses and, finally, resolve the situation. There is an abundance of scientific evidence on the effectiveness of the method. Specialists learn better, faster, and more sustainably over time.

With TECH you will experience a way of learning that is shaking the foundations of traditional universities around the world.



According to Dr. Gérvas, the clinical case is the annotated presentation of a patient, or group of patients, which becomes a "case", an example or model that illustrates some peculiar clinical component, either because of its teaching power or because of its uniqueness or rarity. It is essential that the case is based on current professional life, in an attempt to recreate the actual conditions in a veterinarian's professional practice.



Did you know that this method was developed in 1912, at Harvard, for law students? The case method consisted of presenting students with real-life, complex situations for them to make decisions and justify their decisions on how to solve them. In 1924, Harvard adopted it as a standard teaching method"

The effectiveness of the method is justified by four fundamental achievements:

- 1. Veterinarians who follow this method not only manage to assimilate concepts, but also develop their mental capacity through exercises to evaluate real situations and knowledge application
- 2. Learning is solidly translated into practical skills that allow the student to better integrate into the real world.
- 3. Ideas and concepts are understood more efficiently, given that the example situations are based on real-life.
- **4.** The feeling that the effort invested is effective becomes a very important motivation for veterinarians, which translates into a greater interest in learning and an increase in the time dedicated to working on the course.





Relearning Methodology

At TECH we enhance the case method with the best 100% online teaching methodology available: Relearning.

This university is the first in the world to combine the study of clinical cases with a 100% online learning system based on repetition, combining a minimum of 8 different elements in each lesson, a real revolution with respect to the mere study and analysis of cases.

Veterinarians will learn through real cases and by resolving complex situations in simulated learning environments. These simulations are developed using state-of-the-art software to facilitate immersive learning.



Methodology | 25 tech

At the forefront of world teaching, the Relearning method has managed to improve the overall satisfaction levels of professionals who complete their studies, with respect to the quality indicators of the best online university (Columbia University).

With this methodology more than 65,000 veterinarians have been trained with unprecedented success in all clinical specialties, regardless of the surgical load. Our teaching method is developed in a highly demanding environment, where the students have a high socio-economic profile and an average age of 43.5 years.

Relearning will allow you to learn with less effort and better performance, involving you more in your training, developing a critical mindset, defending arguments, and contrasting opinions: a direct equation for success.

In our program, learning is not a linear process, but rather a spiral (learn, unlearn, forget, and re-learn). Therefore, we combine each of these elements concentrically.

The overall score obtained by TECH's learning system is 8.01, according to the highest international standards.

tech 26 | Methodology

This program offers the best educational material, prepared with professionals in mind:



Study Material

All teaching material is produced by the specialists who teach the course, specifically for the course, so that the teaching content is highly specific and precise.

These contents are then applied to the audiovisual format, to create the TECH online working method. All this, with the latest techniques that offer high quality pieces in each and every one of the materials that are made available to the student.



Latest Techniques and Procedures on Video

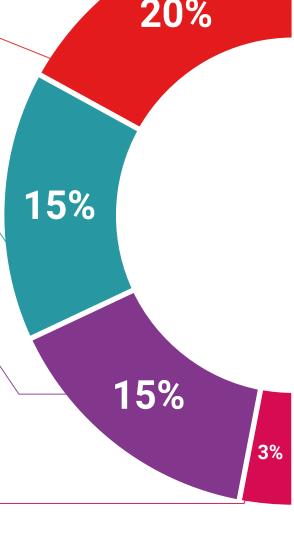
TECH introduces students to the latest techniques, the latest educational advances and to the forefront of current and procedures of veterinary techniques. All of this in direct contact with students and explained in detail so as to aid their assimilation and understanding. And best of all, you can watch the videos as many times as you like.



Interactive Summaries

The TECH team presents the contents attractively and dynamically in multimedia lessons that include audio, videos, images, diagrams, and concept maps in order to reinforce knowledge.

This exclusive educational system for presenting multimedia content was awarded by Microsoft as a "European Success Story".





Additional Reading

Recent articles, consensus documents and international guidelines, among others. In TECH's virtual library, students will have access to everything they need to complete their course.

Expert-Led Case Studies and Case Analysis Therefore, TECH presents real cases in which

Effective learning ought to be contextual. Therefore, TECH presents real cases in which the expert will guide students, focusing on and solving the different situations: a clear and direct way to achieve the highest degree of understanding.

Testing & Retesting



We periodically evaluate and re-evaluate students' knowledge throughout the program, through assessment and self-assessment activities and exercises, so that they can see how they are achieving their goals.

Classes



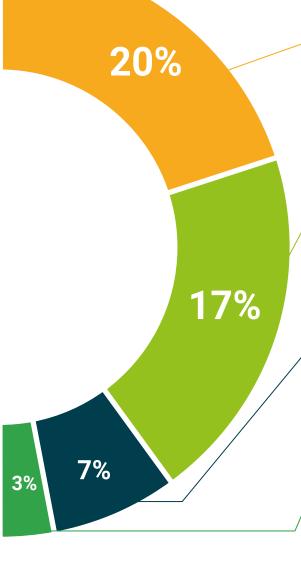
There is scientific evidence suggesting that observing third-party experts can be useful.

Learning from an Expert strengthens knowledge and memory, and generates confidence in future difficult decisions.

Quick Action Guides



TECH offers the most relevant contents of the course in the form of worksheets or quick action guides. A synthetic, practical, and effective way to help students progress in their learning.







tech 30 | Certificate

This **Postgraduate Certificate in Neonatology in Large Animals** contains the most complete and up-to-date scientific program on the market.

After the student has passed the assessments, they will receive their corresponding **Postgraduate Certificate** issued by **TECH Technological University** via tracked delivery*.

The certificate issued by **TECH Technological University** will reflect the qualification obtained in the Postgraduate Certificate, and meets the requirements commonly demanded by labor exchanges, competitive examinations and professional career evaluation committees.

Title: Postgraduate Certificate in Neonatology in Large Animals
Official N° of Hours: 150 h.



POSTGRADUATE CERTIFICATE

in

Neonatology in Large Animals

This is a qualification awarded by this University, equivalent to 150 hours, with a start date of dd/mm/yyyy and an end date of dd/mm/yyyy.

TECH is a Private Institution of Higher Education recognized by the Ministry of Public Education as of June 28, 2018.

June 17, 2020

Tere Guevara Navarro

This qualification must always be accompanied by the university degree issued by the competent authority to practice professionally in each country

e TECH Code: AFW0RD23S techtitute.co

^{*}Apostille Convention. In the event that the student wishes to have their paper certificate issued with an apostille, TECH EDUCATION will make the necessary arrangements to obtain it, at an additional cost.

health confidence people
education information tutors
guarantee accreditation teaching
institutions technology learning
community commitment



Postgraduate Certificate Neonatology in Large Animals

- » Modality: online
- » Duration: 6 weeks
- » Certificate: TECH Technological University
- » Dedication: 16h/week
- » Schedule: at your own pace
- » Exams: online

