



General Examination of Cardiovascular Pathology in Large Animals:

Equidae, Ruminants and Swine

» Modality: online

» Duration: 6 weeks

» Certificate: TECH Technological University

» Dedication: 16h/week

» Schedule: at your own pace

» Exams: online

Website: www.techtitute.com/us/veterinary-medicine/postgraduate-certificate/general-examination-cardiovascular-pathology-large-animals-equidae-ruminants-swine

Index

> 06 Certificate

> > p. 30





tech 06 | Introduction

Cardiovascular disorders in animals are highly significant because they can affect their quality of life and life expectancy. Advanced knowledge of cardiology is indispensable for large animal veterinarians: ruminants (cattle, sheep, goats), camelids (alpacas, camels and llamas), swine (pigs, wild boars) and equidae (donkeys and mules).

Cardiology in ruminants and swine has been limited for a long time due to the limited literature and diagnostic limitations, especially in advanced therapeutic procedures.

Regarding Equidae, a high number of horses are used for sporting purposes and cardiac pathologies limit their capacity and even force the animal to withdraw from competition. This is more evident the more demanding the equine is in terms of sport and cardiovascular effort. The management of food species differs, but it also affects their production capacity.

In recent years, there has been a boom in the development of novel diagnostic and therapeutic techniques, such as intracardiac electrocardiograms, electrophysiological mapping in arrhythmias, pacemaker implantation and other intracardiac devices that can be implemented in larger species. These advances, which are necessary for an adequate clinical approach, are not available in books.

Therefore, this Postgraduate Certificate offers a comprehensive and well-developed syllabus that addresses advanced cardiology topics, providing detailed descriptions of the different procedures performed depending on the species, as well as a guide for clinical decision-making and patient selection.

This program covers the basics of Cardiology and delves into the most up-to-date and advanced techniques currently available, offering extensive and in-depth content.

The Postgraduate Certificate in General Examination of Cardiovascular Pathology in Large Animals: Equidae, Ruminants and Swine, brings together all the detailed information in the different areas of Cardiology at a high and advanced level of specialization and is taught by renowned professors in the field of internal medicine, cardiology and minimally invasive surgery in veterinary medicine.

This Postgraduate Certificate in General Examination of Cardiovascular Pathology in Large Animals: Equidae, Ruminants and Swine contains the most complete and up-to-date educational program on the market. The most important features of the program include:

- Practical cases presented by experts in Advanced Techniques for Cardiovascular Pathology in Large Animals: Equidae, Ruminants and Swine
- The graphic, schematic, and practical contents with which they are created, provide scientific and practical information on the disciplines that are essential for professional development.
- New developments in General Examination of Cardiovascular Pathology in Large Animals: Equidae, Ruminants and Swine
- Practical exercises where self-assessment can be used to improve learning.
- Special emphasis on General Examination of Cardiovascular Pathology in Large Animals: Equidae, Ruminants and Swine
- Theoretical lessons, questions to the expert, debate forums on controversial topics, and individual reflection assignments
- Content that is accessible from any fixed or portable device with an Internet connection



Don't miss the opportunity to study this Postgraduate Certificate with us. It's the perfect opportunity to advance your career and stand out in an industry with high demand for professionals"



This course is the best investment you can make when choosing a refresher program to update your existing knowledge of Veterinary Cardiology"

This program comes with the best educational material, providing you with a contextual approach that will facilitate your learning.

This 100% online Postgraduate Certificate will allow you to combine your studies with your professional work while expanding your knowledge in this field.

The multimedia content, developed with the latest educational technology, will provide the professional with situated and contextual learning, i.e., a simulated environment that will provide immersive training programmed to train in real situations.

This program is designed around Problem-Based Learning, whereby the professional must try to solve the different professional practice situations that arise during the program. For this purpose, the professional will be assisted by an innovative interactive video system created by renowned and experienced experts in General Examination of Cardiovascular Pathology in Large Animals: Equidae, Ruminants and Swine







tech 10 | Objectives



General Objectives

- Establish a suitable methodology for animal cardiopathy examination
- Identify all clinical signs associated with cardiovascular disease
- Generate specialized knowledge of cardiac auscultation
- Establish the specific clinical approach to animals with a cardiovascular disorder










Specific Objectives

- Develop specialized information on the clinical examination of cardiac patients.
- Accurately recognize the normal sounds that can be encountered
- Differentiate between physiological murmurs and pathological murmurs
- Establish differential diagnoses of abnormal rhythms in terms of irregularity and heart rate.
- Establish a work methodology for patients with murmurs and for patients with arrhythmias.
- Generate a work methodology for patients with syncope
- Develop a work methodology for animals with heart failure







International Guest Director

Dr. Brian Scansen is a professor and chief of cardiology and cardiac surgery

Pharmacodynamics. at Colorado State University. In addition, he is a member of the editorial board of the Journal of Veterinary Cardiology and gives international conferences on heart diseases in animals. His clinical and research interests focus oncongenital heart disease, advanced cardiac imaging, and minimally invasive therapies.

Recently has led several sessions on cardiac disease in dogs and cats. at veterinary conferences. In these sessions, Scansen addressed mitral valve disease in dogs and presented new therapies and strategies in development to treat heart disease and heart failure in dogs. He shared information about the progression of the disease and highlighted the importance of identifying dogs at risk for heart failure.

Regarding his academic career, Scansen graduated from veterinary school at Michigan State
University, where he graduated with Doctor of Veterinary Medicine and Master of Science
degrees.. He subsequently completed a fellowship in Interventional Radiology and Endoscopy at
the University of Pennsylvania and Animal Medical center, New York.

He has published more than 200 original journal articles, book chapters, proceedings and scientific abstracts related to heart diseases in animals. Moreover, he is a member of the Editorial Committee of the Journal of Veterinary Cardiology and Founding Member of the Society of Veterinary Interventional Radiology and Interventional Endoscopy.



Dr. Scansen, Brian

- Chief of the cardiology and cardiac surgery service at Colorado State University
- PhD in Medicine from the University of Michigan
- Doctor of Science, University of Michigan
- Member of the editorial board of the Journal of Veterinary Cardiology
- Author of more than 200 original articles in magazines, book chapters, minutes and scientific summaries related to heart disease in animals



tech 16 | Course Management

Management



Dr. Villalba Orero, María

- Scientific Advisor on cardiovascular and pulmonary ultrasound at the National Center for Cardiovascular Research
- Head and Founder of MVO Equine Cardiology
- Head of the Equine Anesthesia Service at Asurvet Equidos
- Doctor of Veterinary Medicine, Complutense University of Madrid.
- Degree in Veterinary Medicine from the Complutense University Madrid
- Master's Degree in Veterinary Sciences from the Complutense University of Madrid
- Master's Degree in Veterinary Cardiology
- Certificate European Certificate in Veterinary Cardiology by the European School of Veterinary Postgraduate Studies (ESVPS)



Course management | 17 tech

Professors

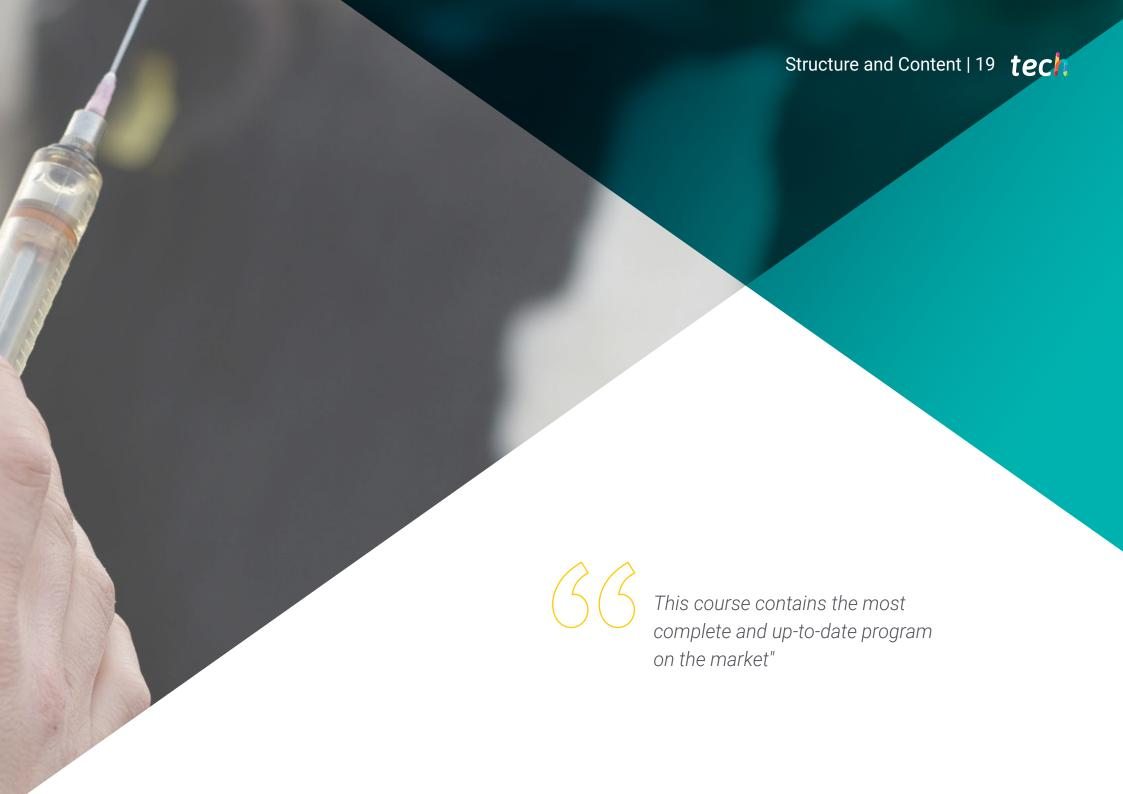
Dr. Pradillo Martínez Alicia

- Equine Trainer and Veterinarian in Private Company
- Researcher in the Scientific Project with INDIBA Animal Health
- Graduate in Veterinary Medicine from the Complutense University of Madrid

Dr. Sanchez Afonso, Tiago

- Specialist in Veterinary Cardiology and Internal Medicine in Larger Species
- Full Professor of Equine Internal Medicine at the Massey Equine Veterinary Clinic
- University. New Zealand
- Senior Lecturer in Equine Internal Medicine at the Equine Health and Performance Center
- from the University of Adelaide. Australia
- · Senior Internal Medicine Veterinarian at Goulburn Valley Equine Hospital.
- Congupna, Australia
- · Doctor in Veterinary Medicine from the University of Georgia. USA
- Doctoral Thesis with a research topic in Equine Cardiology at the University
- from Georgia
- Graduate in Veterinary Medicine from the University of Lisbon. Portugal
- Master in Veterinary Medicine from the Technical University of Lisbon
- Diploma in the Specialty of Large Animal Internal Medicine from the American
- College of Veterinary Internal Medicine






tech 20 | Structure and Content

Module 1. General Examination of Cardiovascular Pathology in Large Animals: Equidae, Ruminants and Swine

- 1.1. Medical History, General and Specific Clinical Examination in Equidae
 - 1.1.1. Medical History
 - 1.1.2. General Physical Examination
 - 1.1.3. Cardiovascular System Examination
- 1.2. Medical History, General and Specific Clinical Examination of Ruminants and Camelids
 - 1.2.1. Ruminants
 - 1.2.1.1. Medical history
 - 1.2.1.2. General Physical Examination
 - 1.2.1.3. Cardiovascular System Examination
 - 1.2.2. Camelids
 - 1.2.2.1. Medical history
 - 1.2.2.2. General Physical Examination
 - 1.2.2.3. Cardiovascular System Examination
- 1.3. General Auscultation of Heart Sounds
 - 1.3.1. Interpretation of Normal Heart Sounds
 - 1.3.2. General Characteristics of Heart Murmurs
 - 1.3.3. Physiological Murmurs
 - 1.3.4. Differential Diagnosis of Physiological Murmurs
- 1.4. Auscultation of Murmurs and Arrhythmias
 - 1.4.1. Systolic Pathological Murmurs
 - 1.4.2. Diastolic Pathological Murmurs
 - 1.4.3. Continuous Murmurs
 - 1.4.4. Irregular Rhythms
- 1.5. Blood Pressure Measurement
 - 1.5.1. Role of Systemic Arterial Pressure
 - 1.5.2. Reference Values
 - 1.5.3. Alterations in Systemic Arterial Blood Pressure
 - 1.5.4. Methods for Measuring Systemic Blood Pressure





Structure and Content | 21 tech

- 1.6. Cardiac Output Measurement
 - 1.6.1. Definition and Regulation of Cardiac Output
 - 1.6.2. Monitoring
 - 1.6.3. Indications for Monitoring
- 1.7. Interpretation of Blood Analysis I
 - 1.7.1. Blood Count:
 - 1.7.2. Leukogram
 - 1.7.3. Platelet Disorders
 - 1.7.4. Biochemistry
- 1.8. Interpretation of Blood Analysis II
 - 1.8.1. Electrolyte Disorders
 - 1.8.2. Troponin, BNP and ANP
- 1.9. Clinical Approach to Animals with Heart Murmur or Arrhythmias
 - 1.9.1. Interpretation of Clinical Signs and Assessment of Clinical Significance
 - 1.9.2. Prognosis
- 1.10. Clinical Approach to Syncope
 - 1.10.1. Interpretation of Clinical Signs and Assessment of Clinical Significance
 - 1.10.2. Prognosis





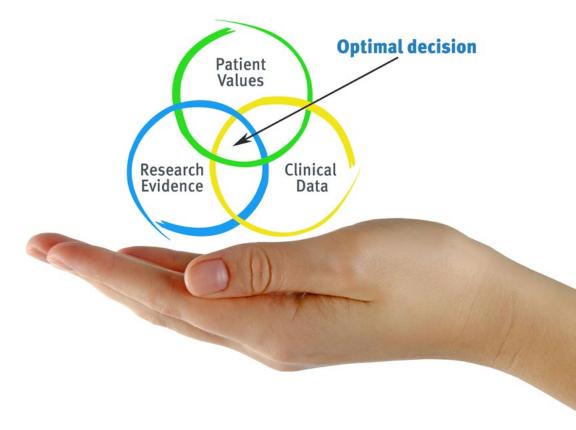


tech 24 | Methodology

At TECH we use the Case Method

What should a professional do in a given situation? Throughout the program you will be presented with multiple simulated clinical cases based on real patients, where you will have to investigate, establish hypotheses and, finally, resolve the situation. There is an abundance of scientific evidence on the effectiveness of the method. Specialists learn better, faster, and more sustainably over time.

With TECH you will experience a way of learning that is shaking the foundations of traditional universities around the world.



According to Dr. Gérvas, the clinical case is the annotated presentation of a patient, or group of patients, which becomes a "case", an example or model that illustrates some peculiar clinical component, either because of its teaching power or because of its uniqueness or rarity. It is essential that the case is based on current professional life, in an attempt to recreate the actual conditions in a veterinarian's professional practice.



Did you know that this method was developed in 1912, at Harvard, for law students? The case method consisted of presenting students with real-life, complex situations for them to make decisions and justify their decisions on how to solve them. In 1924, Harvard adopted it as a standard teaching method"

The effectiveness of the method is justified by four fundamental achievements:

- 1. Veterinarians who follow this method not only manage to assimilate concepts, but also develop their mental capacity through exercises to evaluate real situations and knowledge application
- 2. Learning is solidly translated into practical skills that allow the student to better integrate into the real world.
- 3. Ideas and concepts are understood more efficiently, given that the example situations are based on real-life.
- **4.** The feeling that the effort invested is effective becomes a very important motivation for veterinarians, which translates into a greater interest in learning and an increase in the time dedicated to working on the course.





Relearning Methodology

At TECH we enhance the case method with the best 100% online teaching methodology available: Relearning.

This university is the first in the world to combine the study of clinical cases with a 100% online learning system based on repetition, combining a minimum of 8 different elements in each lesson, a real revolution with respect to the mere study and analysis of cases.

Veterinarians will learn through real cases and by resolving complex situations in simulated learning environments. These simulations are developed using state-of-the-art software to facilitate immersive learning.



Methodology | 27 tech

At the forefront of world teaching, the Relearning method has managed to improve the overall satisfaction levels of professionals who complete their studies, with respect to the quality indicators of the best online university (Columbia University).

With this methodology more than 65,000 veterinarians have been trained with unprecedented success in all clinical specialties, regardless of the surgical load. Our teaching method is developed in a highly demanding environment, where the students have a high socio-economic profile and an average age of 43.5 years.

Relearning will allow you to learn with less effort and better performance, involving you more in your training, developing a critical mindset, defending arguments, and contrasting opinions: a direct equation for success.

In our program, learning is not a linear process, but rather a spiral (learn, unlearn, forget, and re-learn). Therefore, we combine each of these elements concentrically.

The overall score obtained by TECH's learning system is 8.01, according to the highest international standards.

This program offers the best educational material, prepared with professionals in mind:



Study Material

All teaching material is produced by the specialists who teach the course, specifically for the course, so that the teaching content is highly specific and precise.

These contents are then applied to the audiovisual format, to create the TECH online working method. All this, with the latest techniques that offer high quality pieces in each and every one of the materials that are made available to the student.



Latest Techniques and Procedures on Video

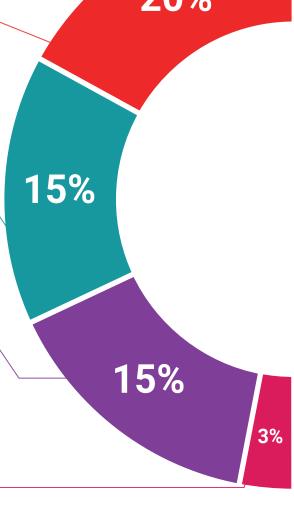
TECH introduces students to the latest techniques, the latest educational advances and to the forefront of current and procedures of veterinary techniques. All of this in direct contact with students and explained in detail so as to aid their assimilation and understanding. And best of all, you can watch the videos as many times as you like.



Interactive Summaries

The TECH team presents the contents attractively and dynamically in multimedia lessons that include audio, videos, images, diagrams, and concept maps in order to reinforce knowledge.

This exclusive educational system for presenting multimedia content was awarded by Microsoft as a "European Success Story".





Additional Reading

Recent articles, consensus documents and international guidelines, among others. In TECH's virtual library, students will have access to everything they need to complete their course.

Expert-Led Case Studies and Case Analysis Effective learning ought to be contextual. Therefore, TECH presents real cases in which the expert will guide students, focusing on and solving the different situations: a clear



Testing & Retesting

We periodically evaluate and re-evaluate students' knowledge throughout the program, through assessment and self-assessment activities and exercises, so that they can see how they are achieving their goals.

and direct way to achieve the highest degree of understanding.



Classes

There is scientific evidence suggesting that observing third-party experts can be useful.

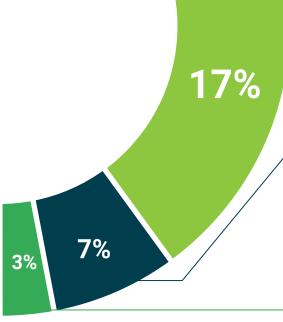
Learning from an Expert strengthens knowledge and memory, and generates confidence in future difficult decisions.



Quick Action Guides

TECH offers the most relevant contents of the course in the form of worksheets or quick action guides. A synthetic, practical, and effective way to help students progress in their learning.





20%





tech 30 | Certificate

This Postgraduate Certificate in General Examination of Cardiovascular Pathology in Large Animals: Equidae, Ruminants and Swine contains the most complete and up-to-date scientific program on the market.

After passing the assessments, the student will receive their corresponding **Postgraduate Certificate** issued by **TECH Technological University** via tracked delivery*.

The diploma issued by TECH Technological University will reflect the qualification obtained in the Postgraduate Certificate, and meets the requirements commonly demanded by labor exchanges, competitive examinations, and professional career evaluation committees.

Title: Postgraduate Certificate in General Examination of Cardiovascular Pathology in Large Animals: Equidae, Ruminants and Swine

Official No of Hours: 150 hours.



For having passed and accredited the following program

POSTGRADUATE CERTIFICATE

in

General Examination of Cardiovascular Pathology in Large Animals: Equidae, Ruminants and Swine

This is a qualification awarded by this University, equivalent to 150 hours, with a start date of dd/mm/yyyy and an end date of dd/mm/yyyy.

TECH is a Private Institution of Higher Education recognized by the Ministry of Public Education as of June 28, 2018.

June 17, 2020

Tere Guevara Navarro

This qualification must always be accompanied by the university degree issued by the competent authority to practice professionally in each country

ue TECH Code: AFWORD23S techtitut

health

guarantee

Leannellan

guarantee

Leannellan

technological
university

Postgraduate Certificate

General Examination of Cardiovascular Pathology in Large Animals: Equidae, Ruminants and Swine

- » Modality: online
- » Duration: 6 weeks
- » Certificate: TECH Technological University
- » Dedication: 16h/week
- » Schedule: at your own pace
- » Exams: online

