Postgraduate Diploma Business Statistics

Summary

China Africa





Postgraduate Diploma Business Statistics

- » Modality: online
- » Duration: 6 months
- » Certificate: TECH Technological University
- » Dedication: 16h/week
- » Schedule: at your own pace
- » Exams: online
- » Target Group: University graduates and professionals in the field of Business Sciences who would like to further their studies in this field.

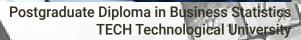
Website: www.techtitute.com/us/school-of-business/postgraduate-diploma/postgraduate-diploma-business-statistics

Index

| 01 | 02 | | 03 | | 04 | |
|---------|-----------------------|-------|------------------------|-------|------------------------|-------|
| Welcome | Why Study at TECH? | | Why Our Program? | | Objectives | |
| р. 4 | | р. б | | р. 10 | | p. 14 |
| | 05 | | 06 | | 07 | |
| | Structure and Content | | Methodology | | Our Students' Profiles | |
| | | р. 20 | | p. 28 | | р. 36 |
| | 80 | | 09 | | 10 | |
| | Impact on Your Career | | Benefits for Your Comp | any | Certificate | |
| | | р. 40 | | р. 44 | | p. 48 |

01 **Welcome**

This very complete TECH Technological University program was created with the objective of providing students with the tools to analyze economic data. To that end, the program includes an exhaustive study of the importance and functioning of economics and statistics in business, and how these disciplines play a fundamental role in the development and consolidation of an organization. This knowledge will be the professional's main asset to enter a business field that is increasingly demanding experts who can conduct exhaustive analyses of business data, both internally and externally, by means of statistical tools.



112

SIL MER

You will master the techniques used in business economics and statistics that are fundamental to consolidate the growth of any organization"

245 0

Ы

02 Why Study at TECH?

TECH is the world's largest 100% online business school. It is an elite business school, with a model based on the highest academic standards. A world-class centre for intensive managerial skills training.

66

TECH is a university at the forefront of technology, and puts all its resources at the student's disposal to help them achieve entrepreneurial success"

tech 08 | Why Study at TECH?

At TECH Technological University



Innovation

The university offers an online learning model that combines the latest educational technology with the most rigorous teaching methods. A unique method with the highest international recognition that will provide students with the keys to develop in a rapidly-evolving world, where innovation must be every entrepreneur's focus.

"Microsoft Europe Success Story", for integrating the innovative, interactive multi-video system.



The Highest Standards

Admissions criteria at TECH are not economic. Students don't need to make a large investment to study at this university. However, in order to obtain a qualification from TECH, the student's intelligence and ability will be tested to their limits. The institution's academic standards are exceptionally high...



of TECH students successfully complete their studies



Networking

Professionals from countries all over the world attend TECH, allowing students to establish a large network of contacts that may prove useful to them in the future.



executives trained each year

200+

different nationalities



Empowerment

Students will grow hand in hand with the best companies and highly regarded and influential professionals. TECH has developed strategic partnerships and a valuable network of contacts with major economic players in 7 continents.

500+

collaborative agreements with leading companies

Talent

This program is a unique initiative to allow students to showcase their talent in the business world. An opportunity that will allow them to voice their concerns and share their business vision.

After completing this program, TECH helps students show the world their talent.



Multicultural Context

While studying at TECH, students will enjoy a unique experience. Study in a multicultural context. In a program with a global vision, through which students can learn about the operating methods in different parts of the world, and gather the latest information that best adapts to their business idea.

TECH students represent more than 200 different nationalities.



Why Study at TECH? | 09 tech

TECH strives for excellence and, to this end, boasts a series of characteristics that make this university unique:



Analysis

TECH explores the student's critical side, their ability to question things, their problem-solving skills, as well as their interpersonal skills.



Learn with the best

In the classroom, TECH's teaching staff discuss how they have achieved success in their companies, working in a real, lively, and dynamic context. Teachers who are fully committed to offering a quality specialization that will allow students to advance in their career and stand out in the business world.

Teachers representing 20 different nationalities.

At TECH, you will have access to the most rigorous and up-to-date case studies in the academic community"



Academic Excellence

TECH offers students the best online learning methodology. The university combines the Relearning method (a postgraduate learning methodology with the highest international rating) with the Case Study. A complex balance between tradition and state-of-the-art, within the context of the most demanding academic itinerary.



Economy of Scale

TECH is the world's largest online university. It currently boasts a portfolio of more than 10,000 university postgraduate programs. And in today's new economy, **volume + technology = a ground-breaking price**. This way, TECH ensures that studying is not as expensive for students as it would be at another university.

03 Why Our Program?

Studying this TECH program means increasing the chances of achieving professional success in senior business management.

It is a challenge that demands effort and dedication, but it opens the door to a promising future. Students will learn from the best teaching staff and with the most flexible and innovative educational methodology.

GG

We have highly qualified teachers and the most complete syllabus on the market, which allows us to offer you training of the highest academic level"

tech 12 | Why Our Program?

This program will provide students with a multitude of professional and personal advantages, particularly the following:



A significant career boost

By studying at TECH, students will be able to take control of their future and develop their full potential. By completing this program, students will acquire the skills required to make a positive change in their career in a short period of time.

70% of participants achieve positive career development in less than 2 years.



Develop a strategic and global vision of companies

TECH offers an in-depth overview of general management to understand how each decision affects each of the company's different functional areas.

Our global vision of companies will improve your strategic vision.



Consolidate the student's senior management skills

Studying at TECH means opening the doors to a wide range of professional opportunities for students to position themselves as senior executives, with a broad vision of the international environment.

You will work on more than 100 real senior management cases.



Take on new responsibilities

The program will cover the latest trends, advances and strategies, so that students can carry out their professional work in a changing environment.

45% of graduates are promoted internally.

Why Our Program? | 13 tech



Access to a powerful network of contacts

TECH connects its students to maximize opportunities. Students with the same concerns and desire to grow. Therefore, partnerships, customers or suppliers can be shared.

> You will find a network of contacts that will be instrumental for professional development.



Thoroughly develop business projects

Students will acquire a deep strategic vision that will help them develop their own project, taking into account the different areas in companies.

20% of our students develop their own business idea.



Improve soft skills and management skills

TECH helps students apply and develop the knowledge they have acquired, while improving their interpersonal skills in order to become leaders who make a difference.

Improve your communication and leadership skills and enhance your career.



Be part of an exclusive community

Students will be part of a community of elite executives, large companies, renowned institutions, and qualified professors from the most prestigious universities in the world: the TECH Technological University community.

We give you the opportunity to train with a team of world renowned teachers.

04 **Objectives**

The objectives of this program are based on meeting the specialization needs of Business Science professionals in business statistics and its power to accurately analyze data. In this sense, a complete specialization program has been realistically established to lead students to academic excellence and encourage them to efficiently advance in their professional careers. Thus, the program will be a journey for students toward both personal and professional growth that will lead them to the highest level of performance as experts in business.

Your knowledge in statistics will be essential to make accurate decisions in any company"

tech 16 | Objectives

Your goals are our goals. We work together to help you achieve them The Postgraduate Diploma in Business Statistics qualifies students to:



Know how to correctly administrate and manage companies of all sizes and in all sectors



Know how to work with descriptive statistics and probability



Have a vision of economics at a global scale





Know how to apply and work with business mathematics



Thoroughly understand the fundamentals of microeconomics and macroeconomics

Objectives | 17 tech



Know how to analyze the application of econometrics at a global scale



Understand the different techniques and mathematical methods used within the financial framework of a company





Apply mathematical techniques and methods to the financial framework of the company



Know the basic elements that make up business mathematics: linear and matrix algebra, matrices, matrix transposition, calculus, matrix inversion, systems of equations, etc.



Recognize the basic concepts of statistics and probability

tech 18 | Objectives

11

Apply the different methods of data selection, pooling and presentation



Understand how future investments work



Design and select samples by identifying the means, techniques and tools to record information



Apply the various probability distribution and statistical models for reliable decision making in relation to the company's situation



Objectives | 19 **tech**



Manage investment results in accordance with company policies and the country's economy



Analyze economic theories by means of estimation methods, calculations or by interval and hypothesis testing, both parametric and non-parametric



Conduct economic policy assessments of a country's government



Generate predictions about a country's economy

05 Structure and Content

The syllabus for this Postgraduate Diploma has been designed by a team of experts in the field to respond specifically to the needs of Business Science professionals. This compendium of content has also been created with a focus on applied learning, which will allow professionals to successfully intervene by means of a broad vision of real environments in the profession.

GG

This curriculum will lead you to job success through comprehensive learning about business statistics"

tech 22 | Structure and Content

Syllabus

The TECH Technological University Postgraduate Diploma in Business Statistics is an intensive program that prepares students to face business challenges and decisions at a global scale. The content is designed to develop managerial skills, allowing for more thorough decision making in uncertain environments.

Over 600 hours, students will analyze a multitude of practical cases to gain a deep and complete understanding that will be very useful in professional practice. It is, therefore, an authentic immersion in real business situations.

This Postgraduate Diploma deals with the different areas of a company in depth, and it is designed for managers to understand business management from a strategic, international and innovative perspective. A plan designed for students focused on their professional development, which prepares them for excellence in business management and administration. A program that understands your needs and those of your company and, therefore, offers innovative content based on the latest trends, supported by the best educational methodology and an exceptional teaching staff, which will provide you with the necessary skills to creatively and efficiently resolve critical situations.

This Postgraduate Diploma takes place over six months completely online.

| Module 1 | Business Mathematics |
|----------|----------------------|
| Module 2 | Statistics I |
| Module 3 | Statistics II |
| Module 4 | Econometrics |



Structure and Content | 23 tech

Where, When and How is it Taught?

TECH offers the possibility of developing this Postgraduate Diploma in Business Statistics completely online. Over the course of 6 months, you will be able to access all the contents of this program at any time, allowing you to self-manage your study time.

A unique, key, and decisive educational experience to boost your professional development and make the definitive leap.

| Mod | ule 1. Business Mathematics | | | | | | |
|---------------------------------|---|------------------|--|--------|--|---------------------------------|---|
| 1.1. 1.1.1. 1.1.2. | Basic Elements of Linear and Matrix Algebra The Vector Space of IRn, Functions and Variables 1.1.1.1. Graphical Representation of Sets in R 1.1.1.2. Basic Concepts of Functions of Several Real Variables. Operations with Functions 1.1.1.3. Function Types 1.1.1.4. Weierstrass Theorem Optimization with Inequality Constraints 1.1.2.1. Two-Variable Graphical Method | 1.1.3. | Function Types 1.1.3.1. Separate Variables 1.1.3.2. Polynomial Variables 1.1.3.3. Rational Variables 1.1.3.4. Quadratic Forms | | Matrices: Types, Concepts and Operations Basic Definitions 1.2.1.1. Matrix of Order m by n 1.2.1.2. Square Matrices 1.2.1.3. Identity Matrix Matrix Operations 1.2.2.1. Matrix Addition 1.2.2.2. Scalar Multiplication 1.2.2.3. Matrix Multiplication | 1.3. 1.3.1. 1.3.2. | Transpose Diagonalizable Matrix Transpose Properties 1.3.2.1. Involution |
| 1.4. | Determinants: Calculation and Definition | 1.5. | Invertible Matrices | 1.6. | Solving Systems of Equations | 1.7. | Quadratic Forms |
| 1.4.2. | The Concept of Determinants 1.4.1.1. Determinant Definition 1.4.1.2. Square Matrix of Order 2.3 and Greater Than 3 Triangular Matrices 1.4.2.1. Determinant of Triangular Matrices 1.4.2.2. Determinant of Non-Triangular Square Matrices Properties of Determinants 1.4.3.1. Simplifying Calculations 1.4.3.2. Calculation in any Case | 1.5.2. | Properties of Invertible Matrices 1.5.1.1. The Concept of Inversion 1.5.1.2. Definitions and Basic Concepts Invertible Matrix Calculation 1.5.2.1. Methods and Calculation 1.5.2.2. Exceptions and Examples Expression Matrices and Matrix Equations 1.5.3.1. Expression Matrices 1.5.3.2. Matrix Equations | 1.6.1. | Linear Equations 1.6.1.1. Discussion of the System: Rouché– Capelli Theorem 1.6.1.2. Cramer's Rule: Solving the System 1.6.1.3. Homogeneous Systems Vector Spaces 1.6.2.1. Properties of Vector Spaces 1.6.2.2. Linear Combination of Vectors 1.6.2.3. Linear Dependence and Independence 1.6.2.4. Coordinate Vectors 1.6.2.5. The Basis Theorem | 1.7.1. 1.7.2. | Concept and Definition of Quadratic Forms Quadratic Matrices 1.7.2.1. Law of Inertia for Quadratic Forms 1.7.2.2. Study of the Sign by Eigenvalues 1.7.2.3. Study of the Sign by Minors |
| 1.8. 1.8.1. | Functions of One Variable Analysis of the Behavior of a Magnitude 1.8.1.1. Local Analysis 1.8.1.2. Continuity 1.8.1.3. Restricted Continuity | 1.9.1. 1.9.2. | Limits of Functions, Domain and Image in Real Functions Functions of Several Variables 1.9.1.1. Vector of Several Variables The Domain of a Function 1.9.2.1. Concept and Applications Function Limits 1.9.3.1. Limits of a Function at a Point 1.9.3.2. Lateral Limits of a Function 1.9.3.3. Limits of Rational Functions | | Indeterminacy 1.9.4.1. Indeterminacy in Functions with Roots 1.9.4.2. Indetermination 0/0 The Domain and Image of a Function 1.9.5.1. Concept and Characteristics 1.9.5.2. Domain and Image Calculation | 1.10.1 | Derivatives: Behavior Analysis . Derivatives of a Function at a Point 1.10.1.1. Concept and Characteristics 1.10.1.2. Geometric Interpretation . Differentiation Rules 1.10.2.1. Derivative of a Constant 1.10.2.2. Derivative of a Sum or Differentiation 1.10.2.3. Derivative of a Product 1.10.2.4. Derivative of an Opposite Function 1.10.2.5. Derivative of a Composite Function |

Structure and Content | 25 tech

| 1.11. Application of Derivatives to Study Functions 1.11.1. Properties of Differentiable Functions 1.11.2. Valuation of Economic Quantities 1.11.3. Differentiable Functions | 1.12. Optimization of Functions of Several Variables 1.12.1. Function Optimization 1.12.1.1. Optimization with Equality Constraint 1.12.1.2. Critical Points 1.12.1.3. Relative Extremes | 1.12.2. Convex and Concave Functions1.12.2.1. Properties of Convex and Concave Functions1.12.2.2. Inflection Points1.12.2.3. Growth and Decay | 1.13. Antiderivatives 1.13.1. Antiderivatives 1.13.1.1. Basic Concepts 1.13.1.2. Calculation Methods 1.13.2. Immediate Integrals 1.13.2.1. Properties of Immediate Integrals 1.13.3. Integration Methods 1.13.3.1. Rational Integrals |
|---|---|---|--|
| 1.14. Definite Integrals 1.14.1. Barrow's Fundamental Theorem 1.14.1.1. Definition of the Theorem 1.14.1.2. Calculation Basis 1.14.1.3. Applications of the Theorem | 1.14.2. Curve Cut-off in Definite Integrals 1.14.2.1. Concept of Curve Cut-off 1.14.2.2. Calculation Basis and Operations Study 1.14.2.3. Applications of Curve Cut-off Calculation | 1.14.3. Mean Value Theorem 1.14.3.1. Concept and Closed Interval Theorem 1.14.3.2. Calculation Basis and Operations Study 1.14.3.3. Applications of the Theorem | |
| Module 2. Statistics I | | | |
| 2.1. Introduction to Statistics 2.1.1. Basic Concepts 2.1.2. Types of Variables 2.1.3. Statistical Information | 2.2. Data Record Sorting and Classifying 2.2.1. Description of Variables 2.2.2. Frequency Distribution Table 2.2.3. Quantitative and Qualitative Frequency Distribution Tables | 2.3. ICT Applications and Practical Systems 2.3.1. Basic Concepts 2.3.2. Tools 2.3.3. Data Representation | 2.4. Summary Statistics I 2.4.1. Descriptive Statistics 2.4.2. Centralization Measurements 2.4.3. Measures of Dispersion 2.4.4. Measures of Shape and Position |
| 2.5. Summary Statistics II 2.5.1. Box Plots 2.5.2. Identifying Outliers 2.5.3. Transformation | 2.6. Statistical Analysis of the Relationship between the Two Variables 2.6.1. Tabulation | 2.7. Time Series and Index Numbers 2.7.1. Time Series 2.7.2. Variation Rates 2.7.2. Index Numbers | 2.8. Introduction to Probability: Calculation and Basic Concepts 2.8.1. Basic Concepts 2.8.2. Set Theory |
| | 2.6.2. Contingency Tables and Graphical Representations2.6.3. Linear Relationship between Quantitative Variables | 2.7.3. Index Numbers2.7.4. Consumer Prices Index (CPI) and Deflated Time Series | 2.8.3. Probability Calculation |

tech 26 | Structure and Content

| Module 3. Statistics II | | | |
|---|---|--|--|
| 3.1. Probability: Random Variables3.1.1. Random Experiments3.1.2. Axioms of Probability3.1.3. Elementary Properties | 3.2. Probability Models 3.2.1. Random Variables 3.2.2. Bernoulli's Distribution 3.2.3. Binomial Distribution 3.2.4. Multinomial Distribution | 3.3. Calculating Probabilities and Critical Points with R 3.3.1. Normal or Gaussian Distribution 3.3.2. R Commander 3.3.3. Properties | 3.4. Statistical Inference: Some Preliminary Concepts 3.4.1. Definition and Preliminary Concepts 3.4.2. Binomial Distribution and Calculation 3.4.3. Normal Curve and Calculation |
| 3.5. Point Estimators: Sampling Distributions and Properties 3.5.1. General Concepts of Sampling Distribution 3.5.2. Point Estimation 3.5.3. Interval Estimation | 3.6. Confidence Intervals (CI): Mean, Proportion, Variance. CI in Two Populations 3.6.1. Intervals for One or Several Samples 3.6.2. Bootstrap Method 3.6.3. Bayesian Intervals | 3.7. Hypothesis Testing in Statistical Inference Methods 3.7.1. Statistical Hypothesis Testing 3.7.2. Region of Rejection and Acceptance 3.7.3. Decision Rules | 3.8. Particular Cases: Population Mean, Variance and Proportion. Parametric Contrasts 3.8.1. Known and Unknown Variances 3.8.2. Likelihood Ratio 3.8.3. Equality Test |
| 3.9. Chi-Squared Goodness-of-Fit Test 3.9.1. Data Grouping 3.9.2. Critical Region 3.9.3. Expected Frequency | 3.10. Normality Assumption Test: Jarque- Bera Test 3.10.1. Significant Variables 3.10.2. Central Limit Theorem 3.10.3. Estimators, Histogram | 3.11. Hypothesis of Independence with Two Qualitative Variables 3.11.1. Concept of Independent Variables 3.11.2. Observed and Expected Frequencies 3.11.3. Calculating the Contrast Ratio | 3.12. Simple Linear Regression Models and Point Estimation 3.12.1. Regression and Linear Correlation Coefficient 3.12.2. Parameter Inference 3.12.3. Model Assumptions |
| 3.13. Confidence Interval and Regression Lines 3.13.1. Linear Functions and Regression 3.13.2. Simple Linear Regression 3.13.3. Exogenous and Endogenous Variables | 3.14. Predictions and Applications of Information and Communication Technology 3.14.1. Theoretical and Conceptual Framework 3.14.2. Collection and Analysis Techniques 3.14.3. General and Specific Objectives | 3.15. Multiple Regression Models and Point Estimation 3.15.1. Hypothesis and Estimation 3.15.2. Types of Error and Model Adjustments 3.15.3. Linear Model Extensions | 3.16. Global Significance Test of Regression 3.16.1. ANOVA Table 3.16.2. Multicollinearity |

Structure and Content | 27 tech

| 4.1. | The Ordinary Least Squares (OLS) | 4.2. | OLS Method in Other Scenarios | 4.3. | Properties of OLS Estimators | 4.4. | OLS Variance Calculation |
|------------------|---|--------|--|--------|------------------------------------|----------------|--|
| 4.1. | Method | | Abandoning Basic Assumptions | | Moments and Properties | 4.4.1 . | |
| 4.1.1. | Linear Regression Models | 4.2.2. | Method Behavior | | Variance Estimation | | Hypothesis Testing |
| 4.1.2. | Types of Content General Line and OLS Estimation | 4.2.3. | Effect of Measurement Changes | 4.3.3. | Matrix Forms | 4.4.3. | Model Coefficients |
| 4.5. | Hypothesis Testing in Linear Regression | 4.6. | Confidence Intervals | 4.7. | Specification Problems | 4.8. | Prediction in Linear Regression Models |
| | Models | | Objectives | | Use and Concept | 4.8.1. | Prediction |
| 4.5.1. | T-Contrast | | In a Coefficient | | Types of Problems | | Average Value Intervals |
| 4.5.2. 4.5.3. | F-Contrast Global Contrasts | 4.0.3. | In a Combination of Coefficients | 4.7.3. | Unobservable Explanatory Variables | 4.8.3. | Applications |
| 4.9. | Residual Analysis in Linear Prediction | 4.10. | Qualitative Variables in GLRM I | 4.11. | Qualitative Variables in GLRM II | 4.12. | Autocorrelation |
| 4.9.1. | Objectives and General Concepts | 4.10.1 | Fundamentals | 4.11.1 | . Binary Variables | | . Basic Concepts |
| | Analysis Tools | | Models with Various Types of Information | | . Use of Dummy Variables | | Consequences |
| 4.9.3. | Waste Analysis | 4.10.3 | Linear Metrics | 4.11.3 | . Time Series | 4.12.3 | . Contrast |

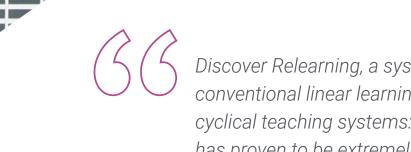
- 4.13.1. Concept and Contrasts 4.13.2. Consequences 4.13.3. Time Series

06 **Methodology**

This academic program offers students a different way of learning. Our methodology uses a cyclical learning approach: **Relearning.**

This teaching system is used, for example, in the most prestigious medical schools in the world, and major publications such as the **New England Journal of Medicine** have considered it to be one of the most effective.





Discover Relearning, a system that abandons conventional linear learning, to take you through cyclical teaching systems: a way of learning that has proven to be extremely effective, especially in subjects that require memorization"

tech 30 | Methodology

TECH Business School uses the Case Study to contextualize all content

Our program offers a revolutionary approach to developing skills and knowledge. Our goal is to strengthen skills in a changing, competitive, and highly demanding environment.

666 At TECH, you will experience a learning methodology that is shaking the foundation methodology that is shaking the foundations of traditional universities around the world"



This program prepares you to face business challenges in uncertain environments and achieve business success.

Methodology | 31 tech



Our program prepares you to face new challenges in uncertain environments and achieve success in your career.

A learning method that is different and innovative

This TECH program is an intensive educational program, created from scratch to present executives with challenges and business decisions at the highest level, whether at the national or international level. This methodology promotes personal and professional growth, representing a significant step towards success. The case method, a technique that lays the foundation for this content, ensures that the most current economic, social and business reality is taken into account.



You will learn, through collaborative activities and real cases, how to solve complex situations in real business environments"

The case method has been the most widely used learning system among the world's leading business schools for as long as they have existed. The case method was developed in 1912 so that law students would not only learn the law based on theoretical content. It consisted of presenting students with real-life, complex situations for them to make informed decisions and value judgments on how to resolve them. In 1924, Harvard adopted it as a standard teaching method.

What should a professional do in a given situation? This is the question we face in the case method, an action-oriented learning method. Throughout the program, the studies will be presented with multiple real cases. They must integrate all their knowledge, research, argue and defend their ideas and decisions.

tech 32 | Methodology

Relearning Methodology

TECH effectively combines the Case Study methodology with a 100% online learning system based on repetition, which combines different teaching elements in each lesson.

We enhance the Case Study with the best 100% online teaching method: Relearning.

Our online system will allow you to organize your time and learning pace, adapting it to your schedule. You will be able to access the contents from any device with an internet connection.

At TECH you will learn using a cutting-edge methodology designed to train the executives of the future. This method, at the forefront of international teaching, is called Relearning.

Our online business school is the only one in the world licensed to incorporate this successful method. In 2019, we managed to improve our students' overall satisfaction levels (teaching quality, quality of materials, course structure, objectives...) based on the best online university indicators.



Methodology | 33 tech

In our program, learning is not a linear process, but rather a spiral (learn, unlearn, forget, and re-learn). Therefore, we combine each of these elements concentrically. With this methodology we have trained more than 650,000 university graduates with unprecedented success in fields as diverse as biochemistry, genetics, surgery, international law, management skills, sports science, philosophy, law, engineering, journalism, history, markets, and financial instruments. All this in a highly demanding environment, where the students have a strong socio-economic profile and an average age of 43.5 years.

Relearning will allow you to learn with less effort and better performance, involving you more in your specialization, developing a critical mindset, defending arguments, and contrasting opinions: a direct equation to success.

From the latest scientific evidence in the field of neuroscience, not only do we know how to organize information, ideas, images and memories, but we know that the place and context where we have learned something is fundamental for us to be able to remember it and store it in the hippocampus, to retain it in our long-term memory.

In this way, and in what is called neurocognitive context-dependent e-learning, the different elements in our program are connected to the context where the individual carries out their professional activity.



tech 34 | Methodology

This program offers the best educational material, prepared with professionals in mind:



Study Material

All teaching material is produced by the specialists who teach the course, specifically for the course, so that the teaching content is highly specific and precise.

These contents are then applied to the audiovisual format, to create the TECH online working method. All this, with the latest techniques that offer high quality pieces in each and every one of the materials that are made available to the student.

30%

10%

8%

3%



Classes

There is scientific evidence suggesting that observing third-party experts can be useful.

Learning from an Expert strengthens knowledge and memory, and generates confidence in future difficult decisions.



Management Skills Exercises

They will carry out activities to develop specific executive competencies in each thematic area. Practices and dynamics to acquire and develop the skills and abilities that a high-level manager needs to develop in the context of the globalization we live in.



Additional Reading

Recent articles, consensus documents and international guidelines, among others. In TECH's virtual library, students will have access to everything they need to complete their course.

Methodology | 35 tech



Case Studies

Students will complete a selection of the best case studies chosen specifically for this program. Cases that are presented, analyzed, and supervised by the best senior management specialists in the world.



Interactive Summaries

The TECH team presents the contents attractively and dynamically in multimedia lessons that include audio, videos, images, diagrams, and concept maps in order to reinforce knowledge.

This exclusive educational system for presenting multimedia content was awarded by Microsoft as a "European Success Story".



30%

4%



We periodically evaluate and re-evaluate students' knowledge throughout the program, through assessment and self-assessment activities and exercises, so that they can see how they are achieving their goals.

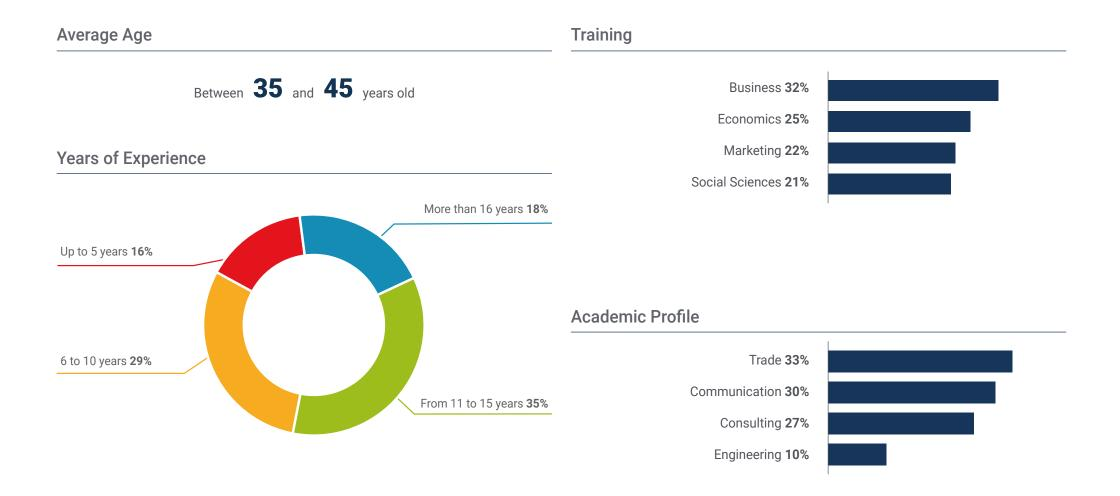


07 Our Students' Profiles

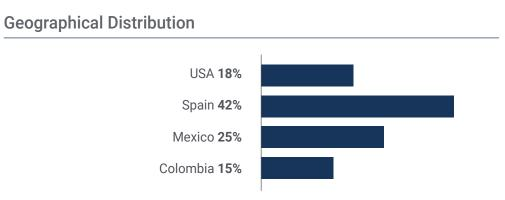
The Postgraduate Diploma in Business Statistics is a program aimed at business professionals who want to update their knowledge in the area of data analysis at the business level, and advance their professional career towards a promising future in the field. The compendium of knowledge they will acquire after this comprehensive program will enable them to practice in the field with guarantees of success and to position themselves as experts in statistics.

A high-level program to teach professionals who strive for excellence"

tech 38 | Our Students' Profiles



Our Students' Profiles | 39 tech





Adriana Rodríguez Ugarte

Manager

"Getting an in-depth understanding of business statistics was always an outstanding issue for me, and a major obstacle that hindered my career growth. Luckily, I found this TECH Postgraduate Diploma, which allowed me to specialize in this incredibly important aspect of my work"

08 Impact on Your Career

Improving professionally, whether a promotion or a change of company, demands highlevel training. Therefore, this program is intended to offer students a unique opportunity to broaden their qualifications and, in doing so, make a positive impact on their career. This is, without a doubt, an opportunity that business professionals who want to work in the corporate world cannot miss, since they will update on the most important aspects of business statistics.



Are you ready to take the leap? Excellent professional development awaits you

With this program you will be able to drastically advance in your career, although there is no doubt that, in order to do so, you will have to make an investment in different areas, such as economic, professional and personal. However, the goal is to improve in your professional life and, to do so, it is necessary to fight.

A high-level academic program, created to improve students' qualifications.

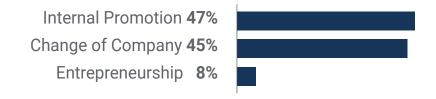
Thanks to this program, you will receive a large number of job offers with which you will be able to start your professional growth.

Achieve the job opportunity you want by acquiring high-level training in the field.

When the change occurs



Type of change



Salary increase

This program represents a salary increase of more than **25.22%** for our students.





09 Benefits for Your Company

The Postgraduate Diploma in Business Statistics contributes to elevate an organization's talent to its maximum potential by creating high-performing leaders. Therefore, participating in this academic program will not only improve you on a personal level, but, above all, on a professional level, enhancing your knowledge and improving your managerial skills. Additionally, joining TECH's educational community is a unique opportunity to access a powerful network of contacts in which to find future professional partners, clients, or suppliers.

Benefits for Your Company | 45 tech

Specialization in this field will allow you to bring new ideas to your business"

tech 46 | Benefits for Your Company

Developing and retaining talent in companies is the best long-term investment.



Intellectual Capital and Talent Growth

The executive will introduce the company to new concepts, strategies, and perspectives that can bring about significant changes in the organization.



Building agents of change

You will be able to make decisions in times of uncertainty and crisis, helping the organization overcome obstacles.



Retaining high-potential executives to avoid talent drain

This program strengthens the link between the company and the executive and opens new avenues for professional growth within the company.



Increased international expansion possibilities

Thanks to this program, the Organisation will come into contact with the main markets in the world economy.



Benefits for Your Company | 47 **tech**



Project Development

Students will be able to work on a real project or develop new projects.



Increased competitiveness

This program will equip students with the skills to take on new challenges and drive the organization forward.

10 **Certificate**

The Postgraduate Diploma in Business Statistics guarantees students, in addition to the most rigorous and up-to-date education, access to a Postgraduate Diploma issued by TECH Technological University.

Certificate | 49 tech

Successfully complete this program and receive your university qualification without having to travel or fill out laborious paperwork"

tech 50 | Certificate

This **Postgraduate Diploma in Business Statistics** contains the most complete and upto-date academic program on the market.

After the student has passed the assessments, they will receive their corresponding **Postgraduate Diploma**, issued by **TECH Technological University** via tracked delivery*.

The diploma issued by **TECH Technological University** will reflect the qualification obtained in the Postgraduate Diploma, and meets the requirements commonly demanded by labor exchanges, competitive examinations, and professional career evaluation committees.

Title: **Postgraduate Diploma in Business Statistics** Official N° of hours: **600 h.**



*Apostille Convention. In the event that the student wishes to have their paper diploma issued with an apostille, TECH EDUCATION will make the necessary arrangements to obtain it, at an additional cost.



Postgraduate Diploma Business Statistics

- » Modality: online
- » Duration: 6 months
- » Certificate: TECH Technological University
- » Dedication: 16h/week
- » Schedule: at your own pace
- » Exams: online

Postgraduate Diploma Business Statistics



18,321

37.91%