





Postgraduate Diploma Community and Hospital Infections in Pediatrics

Course Modality: Online
Duration: 6 months

Certificate: TECH Technological University

Official N° of Hours: 725 h.

Website: www.techtitute.com/pk/pharmacy/postgraduate-diploma/postgraduate-diploma-community-hospital-infections-pediatrics

Index

> 06 Certificate

> > p. 32



tech 06 | Introduction

This program offers the student the possibility of deepening and updating knowledge, using the latest educational technology. It offers a global vision of Community and Hospital Infections in Pediatrics, while focusing on the most important and innovative aspects.

This program arises as a response to an important need in the field of Infectious Diseases. Today, this need responds, among other things, to the emergence of certain diseases that are unknown or have little practice (zika, chikungunya, hemorrhagic fevers, among others), and with others that have fallen into oblivion or are unknown to less experienced pharmacists such as diphtheria, measles, pertussis (whooping cough), or flaccid paralysis associated with poliovirus vaccines.

At the therapeutic level, the emergence of resistance (BLEES, MRSA, carbapenem-resistant enterobacteria, etc.), often caused by the unwise and rational use of drugs, creates problems for the clinician perform it comes to initial empirical treatment in certain situations.

On the other hand, parents who refuse vaccines, children from low-income backgrounds, infections in transplant recipients, children with devices, fevers without focus in well-vaccinated children are increasingly common situations that the pharmacist has to deal with.

All this means that, in order to provide the best possible care, the pharmacist must continuously update themselves, even if they are not a specialist, since the percentage of visits or inter-consultations related to infection is very high. If we add to this the increasing amount of information provided by parents, sometimes not always contrasted, professional updating becomes essential to be able to provide adequate information according to the current scientific evidence at all times.

With this program you will have the opportunity to study a teaching program that brings together the most advanced and in-depth knowledge in the field, where a group of professors of high scientific prestige and extensive international experience provides you with the most complete and up-to-date information on the latest advances and techniques on Community and Hospital Infections in Pediatrics.

This Postgraduate Diploma in Community and Hospital Infections in Pediatrics contains the most complete and up-to-date scientific program on the market. The most important features include:

- The development of case studies presented by experts in Community and Hospital Infections in Pediatrics
- The graphic, schematic, and practical contents with which they are created provide scientific and practical information on the disciplines that are essential for professional practice
- * What's new in Community and Hospital Infections in Pediatrics
- Practical exercises where the self-assessment process can be carried out to improve learning
- Its emphasis on innovative methodologies in Community and Hospital Infections in Pediatrics
- Theoretical lessons, questions to the expert, debate forums on controversial topics, and individual reflection assignments
- Content that is accessible from any fixed or portable device with an Internet connection



An essential Postgraduate Diploma for the pharmacy professional that will allow you to provide complete and quality care to patients"



This Postgraduate Diploma is the best investment you can make in the selection of a refresher program for two reasons: in addition to updating your knowledge in Community and Hospital Infections in Pediatrics, you will obtain a qualification from TECH Technological University"

It includes, in its teaching staff, expert professionals who bring to this program the experience of their work, in addition to recognized specialists from prestigious reference societies and universities.

The multimedia content, developed with the latest educational technology, will provide the professional with situated and contextual learning, i.e., a simulated environment that will provide an immersive experience designed to prepare students for real-life situations.

The design of this program focuses on Problem-Based Learning, through which the pharmacist must try to solve the different professional practice situations that arise. For this purpose, the specialists will be assisted by an innovative interactive video system developed by renowned and experienced experts in the field of Community and Hospital Infections in Pediatrics.

Increase your decision-making confidence by updating your knowledge through this Postgraduate Diploma.

Take the opportunity to learn about the latest advances in this field and apply it to your daily practice.





tech 10 | Objectives



General Objective

• Update the knowledge of the pharmacist who cares for children, through the latest advances in the field of Primary Care or Hospital Infectious Diseases, in order to increase the quality of care, the pharmacist's safety and to achieve the best outcome for the patient



Specific Objectives

Module 1. Current Overview in Infectious Diseases

- Describe the current epidemiology with the changes that have occurred in the last decade
- Identify the epidemiological situation of bacterial meningitis
- Explain the epidemiology of tuberculosis in our environment and the resistance to treatment
- Describe the microbiome, its relationship to health and disease
- Explain the role of fever associated with infection and antipyretic therapeutics
- Describe the alterations of the immune system that contribute to vulnerability to infection





Objectives | 11 tech

Module 2. Eye, Skin, Soft Tissue and Skeletal System Infections

- Analyze the different complementary explorations to be used cost-effectively in community-acquired infections
- Describe the clinical manifestations of diseases affecting the skin and soft tissues
- Develop a correct strategy in the differential diagnosis of diseases with exanthema

Module 3. ENT and Respiratory Infections

- Identify complications of diseases such as community-acquired pneumonia or pyelonephritis
- Describe the appropriate management of tuberculosis: infection, disease and contact study
- Acquire current knowledge of Mycoplasma pathology

Module 4. Gastrointestinal and Urinary Tract Infections and STIs

- Define the procedure for exploratory and preventive actions for renal or urinary malformations, as well as Vesicoureteral reflux in urinary tract infections
- Describe the management of severe sepsis and code sepsis

Module 5. Systemic, Cardiovascular and Nervous System Infections

• Describe the management of central nervous system infections and the differential diagnosis with autoimmune encephalitis

Module 6. Febrile Syndromes and Exanthems

• Identify the up-to-date diagnostic criteria for viral hepatitis and its current treatment

Module 7. Nosocomial Infections

- Discern the use of antibacterial treatments in surgical pathology
- Differentiate between viral and bacterial respiratory infections by clinical, epidemiological and complementary examinations
- Addressing hospital-acquired infection with outbreak control and the topicality of multidrug-resistant bacteria





tech 14 | Course Management

Guest Director



Dr. Hernández-Sampelayo Matos, Teresa

- Head of Pediatrics Service and ACES Cajal Hospital Gregorio Marañon General University Hospital
- Head of the Pediatric Infectious Diseases Section at the Gregorio Marañon General University Hospital
- Accreditation by ANECA as a contract professor Doctor of the National Agency for Quality Assessment and Accreditation
- Emergency Pediatrics at the Autonomous University of Madrid. Medicine
- Pediatric Gastroenterology, Autonomous University of Madrid. Medicine
- Neonatology Autonomous University of Madrid. Medicine
- Project on Determination of free cytokine profile in plasma and specific response against Mycobacterium tuberculosis. Utility as biomarkers in children with active tuberculous disease and latent tuberculous infection
- Pediatric Antifungal Optimization Program at Astllas Pharma Europe Ltd.

Management



Dr. Otero Reigada, María del Carmen

- Former chief clinician in infectious diseases and infants, La Fe from Valencia University Hospital
- Pediatric Infectious Diseases Specialist.
- Specialist in Clinical Microbiology
- Currently pediatrician and pediatric infectologist, at Valencia Hospital

Professors

Dr. Aguilera Alonso, David

- Attending Physician in Pediatrics and Specific Areas / Pediatric Infectious Diseases Unit at the Gregorio Marañon General University Hospital
- Degree in Medicine and Surgery, University of Valencia
- Master's Degree in Pediatric Infectious Diseases Complutense University of Madrid
- Professional Mas'er's Degree on HIV infection Rey Juan Carlos University
- University Expert in Basic Pediatric Infectious Diseases Rey Juan Carlos University

Dr. Calle Miguel, Laura

- Health Service of the Principality of Asturias, Health Area V, Pediatric Specialist Physician
- Mas'er's Degree in Research in Medicine at the University of Oviedo
- Degree in Medicine and Surgery, University of Oviedo
- Doctor of Medicine. Pediatric Diseases, University of Oviedo
- Specialist in Pediatrics and Specific Areas of Gijón, Principality of Asturias, Spain

Dr. Hernanz Lobo, Alicia

- Assistant Pediatric Physician at the Gregorio Marañon General University Hospital.
 Graduated in Medicine, Complutense University of Madrid (UCM)
- Specialist in Pediatrics and its Specific Areas, having Training as a resident intern at the Gregorio Marañón General University Hospital
- Mas'er's Degree in Pediatric Infectious Diseases Complutense University of Madrid
- Degree and Master's Degree in Medicine Complutense University of Madrid
- Official Doctoral Program in Health Sciences Research Complutense , University of Madrid

Ms. Manzanares Casteleiro, Ángela.

- Doctor, Autonomous University of Madrid. Completion of the Pediatrics specialty
- Currently working up to 12/31/2020 in the Pediatric Infectious Diseases Section, 12 de Octubre University Hospital and the Pediatric Clinical Research Unit, 12 de Octubre Hospital
- Studying since October 2020 the Master's Degree in Pediatric Infectious Diseases at the Complutense University of Madrid with clinical practice at the Gregorio Marañón Hospital
- Researcher at the Foundation for investigation. Research at the 12 de Octubre University Hospital
- Resident Medical Intern, 12 de Octubre University Hospital, Madrid

Dr. Argilés Aparicio, Bienvenida.

 MIR Specialist in Pediatrics and its Specialized Areas at La Fe University Hospital(Valencia)

Dr. Bosch Moragas, María.

MIR Specialist in Pediatrics and its specific areas at La Fe University Hospital, Valencia.
 CAP st Anadreu, Barcelona

Dr. Cantón Lacasa, Emilia

• Research Center (Microbiology Laboratory), La Fe University Hospital (Valencia)

Dr. Cambra Sirera, José Isidro

• Head of Section, Pediatrics Service, Lluís Alcanyís Hospital (Xàtiva)

tech 16 | Course Management

Dr. Canyete Nieto, Adela

• Head of Pediatric Oncology Unit, La Fe Polytechnic and University Hospital (Valencia)

Dr. Couselo Jerez, Miguel

- Doctor of Medicine
- Specialist in Pediatric Surgery.
- Pediatric Surgery Service, La Fe University and Polytechnic Hospital (Valencia)

Dr. Cortell Aznar, Isidoro

• Specialist in Pediatric Pulmonology, La Fe University and Polytechnic Hospital (Valencia)

Dr. Dasí Carpio, María Ángeles

- Head of Hematology Unit, La Fe Polytechnic and University Hospital (Valencia)
- Professor at the Universitat de València

Dr. Fonseca Martín, Rosa

- · Specialist in Pediatric Surgery.
- Pediatric Surgery Service, La Fe University and Polytechnic Hospital (Valencia)

Dr. Gobernado Serrano, Miguel

 Specialist in Clinical Microbiology, attached to the University and Polytechnic Hospital of La Fe (Valencia)

Dr. González Granda, Damiana

• Microbiology Unit of (Xàtiva Hospital, Valencia Spain)

Dr. Ibáñez Martínez, Elisa

 Specialist in Clinical Microbiology and Parasitology, La Fe University and Polytechnic Hospital (Valencia)

Dr. Izquierdo Macián, Isabel

 Head of the Neonatology Service of the Child Disease Area, La Fe Polytechnic and University Hospital (Valencia)

Dr. Martínez Morel, Héctor

 Area Specialist Physician (FEA) in Preventive Medicine and Public Health, La Fe Polytechnic and University Hospital (Valencia)

Dr. Meyer García, María Carmen

 Area Specialist Physician (FEA) in Preventive Medicine and Public Health, La Fe Polytechnic and University Hospital (Valencia)

Dr. Modesto i Alarcón, Vicente

 Head of Section of Pediatric ICU and Resuscitation, La Fe Polytechnic and University Hospital (Valencia)

Dr. Mollar Maseres, Juan

• Doctor of Medicine. Head of Section of Preventive Medicine, La Fe University and Polytechnic Hospital (Valencia)

Dr. Monte Boquet, Emilio

 Head of Department Pharmacy Service, La Fe University and Polytechnic Hospital (Valencia)

Dr. Monteagudo Montesinos, Emilio

• Head of the Pediatrics Department, La Fe University and Polytechnic Hospital (Valencia)

Dr. Negre Policarpo, Sergio

- PhD in Medicine and Surgery from the University of Valencia
- Head of the Pediatric Gastroenterology and Nutrition Section at the Quironsalud Hospital (Valencia)



Course Management | 17 tech

Dr. Oltra Benavent, Manuel

• Pediatric Specialist Physician in Pediatrics and its Specialized Areas, Francesc de Borja Hospital. Gandía Health Department

Dr. Ortí Martín, Ana

• Specialist in Pediatrics and its Specific Areas, Centro de Salud Padre Jofré (Valencia)

Dr. Peiró Molina, Esteban

- Specialist Physician
- Pediatric Cardiology Section, La Fe University and Polytechnic Hospital (Valencia)

Dr. Rincón Lopez, Elena María

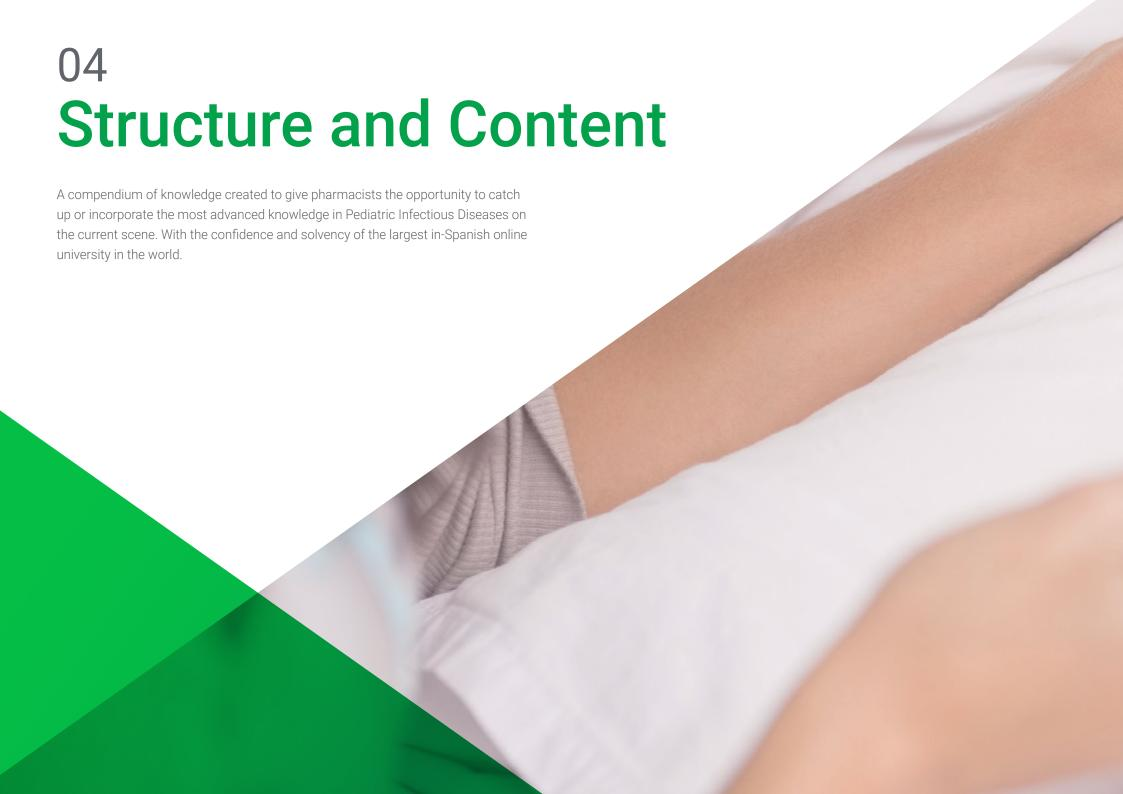
- Assistant Physician, Pediatric Infectious Diseases Section, Gregorio Marañón General University Hospital (Madrid)
- Professional Master's Degree in Pediatric Infectious Diseases at the Complutense University of Madrid

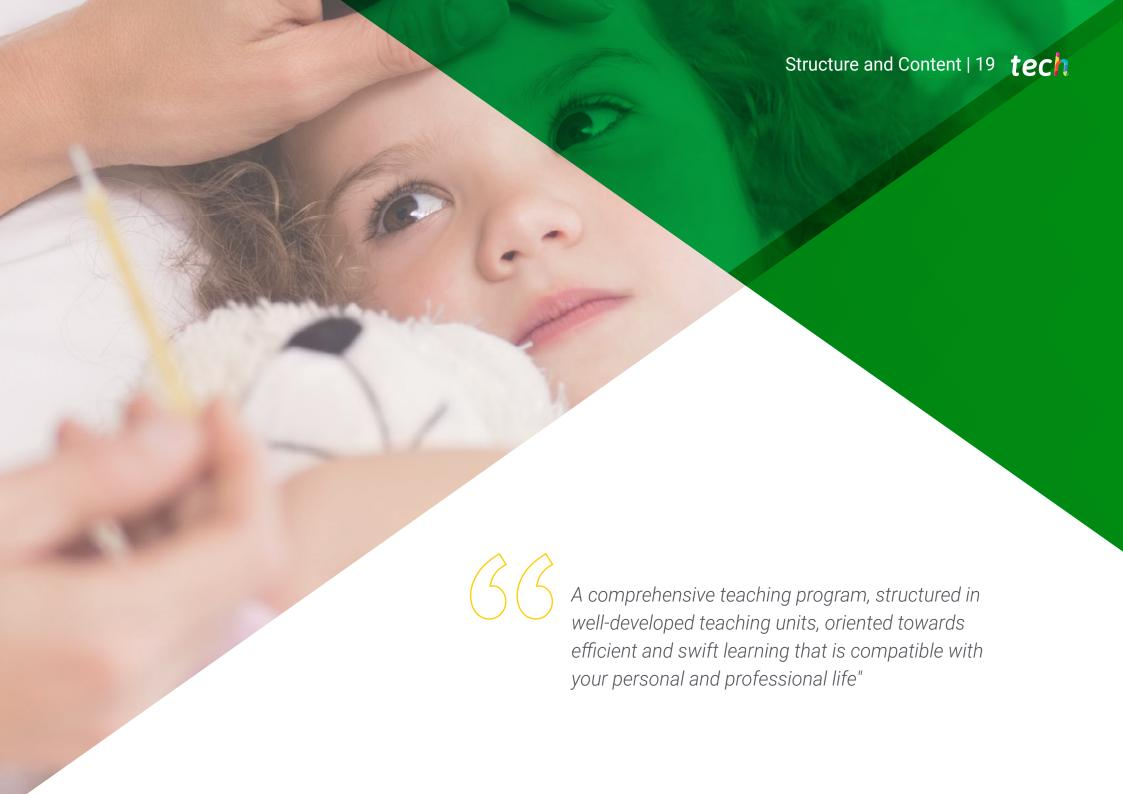
Dr. Rodríguez, Héctor

• Specialist in Pediatrics and its Specific Areas, Centro de Salud at Manises Hospital (Valencia)

Ms. Sastre Cantón, Macrina

- Vaccine Research Area
- Foundation for the Promotion of Health and Biomedical Research of the Valencian Community (FISABIO)





tech 20 | Structure and Content

Module 1. Current Overview in Infectious Diseases

- 1.1. Update on Epidemiological and Public Health Aspects
 - 1.1.1. Current Status of the Epidemiology of Vaccine-Preventable Diseases in the World
- 1.2. Current Epidemiology of Relevant Infectious Pathologies in our Environment
 - 1.2.1. Current Epidemiology of Bacterial Meningitis
 - 1.2.2. Current Epidemiology of Poliomyelitis and Flaccid Paralysis due to Non-Poliovirus and Live Attenuated Virus Vaccine
 - 1.2.3. Epidemiology of Tuberculosis and its Resistance in High-Income Countries
 - 1.2.4. Epidemiology of Sexually Transmitted Infections in Adolescents
- 1.3. Transmission Mechanisms in Pediatrics
 - 1.3.1. Dynamics and Transmission Mechanisms of the Most Common Agents in Pediatrics Today (Includes Intrafamily Transmission)
 - 1.3.2. Seasonality of Infection in Pediatrics Outbreak Management
 1.3.2.1. Temporal Epidemiological Parameters in the Most Common Infections in the Community, Common Point Sources, Continuous, Propagative and Mixed exposure
- 1.4. Microbiota, Defensive and Immunomodulatory Function
 - 1.4.1. Composition of the Intestinal Flora, Modification with Age
 - 1.4.2. Defensive and Immunomodulatory Role of the Microbiota
- 1.5. Fever and Inflammatory Response
 - 1.5.1. Update on the Role of Fever in Infection and Antipyretic Therapeutics
 - 1.5.2. Inflammatory Response and Systemic Inflammatory Response Syndrome
- 1.6. Infections in the Immunocompromised Patient
- 1.7. Image Interpretation of Infectious Diseases in the Pediatric Age
 - 1.7.1. Interpretation of Ultrasound Images Applied to Infectious Pathology
 - 1.7.2. Interpretation of TC Applied to Infectious Pathology
 - 1.7.3. MRI Interpretation Applied to Infectious Pathology

Module 2. Eye, Skin, Soft Tissue and Skeletal System Infections

- 2.1. Bacterial or Viral Conjunctivitis
- 2.2. Dacryocystitis
- 2.3. Endophthalmitis
- 2.4. Preseptal and Postseptal Orbital Cellulitis
- 2.5. Bacterial Skin Infections
- 2.6. Viral Skin Infections
- 2.7. Parasitic Skin Infections
- 2.8. Dermatophyte Skin Infections
- 2.9. Candida and Malasezzia Skin Infections
- 2.10. Involvement of Methicillin-Resistant Staphylococcus Aureus (MRSA) in Pediatric Skin and Soft Tissue Infections in our Environment
- 2.11. Adenitis
- 2.12. Lymphangitis
- 2.13. Necrotizing Fasciitis
- 2.14. Bite Infections
 - 2.14.1. Bites in Urban Environment
 - 2.14.2. Bites in Rural Environment
- 2.15. Osteomyelitis and Arthritis
- 2.16. Myositis and Pyomyositis
- 2.17. Spondylodiscitis

Module 3. ENT and Respiratory Infections

- 3.1. Pharyngotonsillitis
- 3.2. Peritonsillar Regional Abscesses and Lemierre's Syndrome
 - 3.2.1. Abscesses in Periatonsillar Region
 - 3.2.2. Mastoiditis
- 8.3. Otitis and Mastoiditis
- 3.4. Sinusitis
- 3.5. Update on Diphtheria
- 3.6. Oral Mucosa Infections Odontogenic Infections



Structure and Content | 21 tech

- 3.7. Common Cold
- 3.8. Influenza in Pediatrics
- 3.9. Pertussis Syndrome
- 3.10. Update on Bronchiolitis Treatment
- 3.11. Community-Acquired Pneumonia (CAP)
 - 3.11.1. Etiological Agents by Age
 - 3.11.2. Diagnosis
 - 3.11.3. Severity Factors
 - 3.11.4. Treatment
- 3.12. Pleural Empyema
- 3.13. Tuberculosis
 - 3.13.1. Current Guidelines
 - 3.13.2. Infections
 - 3.13.3. Disease
 - 3.13.4. Diagnosis
 - 3.13.5. Treatment

Module 4. Gastrointestinal and Urinary Tract Infections and STIs

- 4.1. Acute Gastroenteritis.
 - 4.1.1. Current Management
- 4.2. Traveler's Diarrhea in Children
- 4.3. Current Role of Parasites in Diarrheal Syndromes in our Environment.
- 4.4. Update on Hepatitis A and E
- 4.5. Hepatitis B and Hepatitis C
 - 4.5.1. Current Treatment Options
 - 4.5.2. Risk Factors for Disease Progression
- 4.6. Update on Clostridium Difficile in Pediatrics
- 4.7. Acute Appendicitis in Children
 - 4.7.1. Need or Not of Antibiotic Treatment

tech 22 | Structure and Content

- 4.8. Urinary Infection
 - 4.8.1. Current Treatment Management
 - 4.8.2. Complementary Evaluations
 - 4.8.3. Prophylaxis
 - 4.8.4. Role of Vesicoureteral Reflux
- 4.9. Epidemiology, Clinical Manifestations, Diagnosis and Treatment of the Most Common Sexually Transmitted Infections
 - 4.9.1. Syphilis
 - 4.9.2. Gonorrhea
 - 4.9.3. Papillomavirus
 - 4.9.4. Chlamydia Trachomatis
 - 4.9.5. Herpes Virus 1 and 2
- 4.10. Perirectal Abscesses

Module 5. Systemic, Cardiovascular and Nervous System Infections

- 5.1. Endocarditis
- 5.2. Bacterial Meningitis
 - 5.2.1. Action in Case of Suspicion
- 5.3. Viral Meningitis
 - 5.3.1. Current Agents
- 5.4. Cerebral Abscess
 - 5.4.1. Infections Associated with Surgical Procedures
 - 5.4.2. Venous Thrombosis
- 5.5. Cat Scratch Disease
- 5.6. Mononucleosis Syndromes
- 5.7. Hemorrhagic Fevers
 - 5.7.1. Diagnosis
 - 5.7.2. Treatment
- 5.8. Endocarditis
- 5.9. Pericarditis
- 5.10. Encephalitis
- 5.11. Sepsis, Severe Sepsis and Septic Shock in Pediatrics





Structure and Content | 23 tech

Module 6. Febrile Syndromes and Exanthems

- 6.1. Fever Without a Focus in Children Less than 3 Months Old
 - 6.1.1. Algorithm of Action
 - 6.1.2. Fever of Unknown Origin in Pediatrics
- 6.2. Recurrent and Periodic Fever
 - 6.2.1. Differential Diagnosis
- .3. Leishmaniasis
- 6.4. Exanthematous Diseases and Differential Diagnosis
- 6.5. Mycoplasma Pneumoniae Non-Pulmonary Pathology

Module 7. Nosocomial Infections

- 7.1. Healthcare Associated Infections (HAIs) in Pediatrics
- 7.2. Device-Associated Infections
 - 7.2.1. Infections Associated with Intravascular Devices
 - 7.2.2. Ventilator-Associated Infections
- 7.3. Infection of Surgical Wounds Current Management



A unique, key, and decisive educational experience to boost your professional development"



tech 26 | Methodology

At TECH we use the Case Method

What should a professional do in a given situation? Throughout the program, students will be confronted with multiple simulated clinical cases based on real patients, in which they will have to investigate, establish hypotheses and ultimately, resolve the situation. There is an abundance of scientific evidence on the effectiveness of the method. Pharmacists learn better, more quickly and more sustainably over time.

With TECH you will experience a way of learning that is shaking the foundations of traditional universities around the world.



According to Dr. Gérvas, the clinical case is the annotated presentation of a patient, or group of patients, which becomes a "case", an example or model that illustrates some peculiar clinical component, either because of its teaching power or because of its uniqueness or rarity. It is essential that the case is based on current professional life, attempting to recreate the actual conditions in a pharmacist's professional practice.



Did you know that this method was developed in 1912, at Harvard, for law students? The case method consisted of presenting students with real-life, complex situations for them to make decisions and justify their decisions on how to solve them. In 1924, Harvard adopted it as a standard teaching method"

The effectiveness of the method is justified by four fundamental achievements:

- 1. Pharmacists who follow this method not only grasp concepts, but also develop their mental capacity, by evaluating real situations and applying their knowledge.
- 2. Learning is solidly translated into practical skills that allow the student to better integrate into the real world.
- 3. Ideas and concepts are understood more efficiently, given that the example situations are based on real-life.
- 4. Students like to feel that the effort they put into their studies is worthwhile. This then translates into a greater interest in learning and more time dedicated to working on the course.





Relearning Methodology

At TECH we enhance the case method with the best 100% online teaching methodology available: Relearning.

Our University is the first in the world to combine the study of clinical cases with a 100% online learning system based on repetition, combining a minimum of 8 different elements in each lesson, which represent a real revolution with respect to simply studying and analyzing cases.

Pharmacists will learn through real cases and by solving complex situations in simulated learning environments. These simulations are developed using state-of-the-art software to facilitate immersive learning.



Methodology | 29 tech

At the forefront of world teaching, the Relearning method has managed to improve the overall satisfaction levels of professionals who complete their studies, with respect to the quality indicators of the best online university (Columbia University).

With this methodology, more than 115,000 pharmacists have been trained with unprecedented success in all clinical specialties, regardless of the surgical load. This pedagogical methodology is developed in a highly demanding environment, with a university student body with a high socioeconomic profile and an average age of 43.5 years.

Relearning will allow you to learn with less effort and better performance, involving you more in your specialization, developing a critical mindset, defending arguments, and contrasting opinions: a direct equation to success.

In our program, learning is not a linear process, but rather a spiral (learn, unlearn, forget, and re-learn). Therefore, we combine each of these elements concentrically.

The overall score obtained by TECH's learning system is 8.01, according to the highest international standards.

This program offers the best educational material, prepared with professionals in mind:



Study Material

All teaching material is created specifically for the course by specialist pharmacists who will be teaching the course, so that the didactic development is highly specific and accurate.

These contents are then applied to the audiovisual format, to create the TECH online working method. All this, with the latest techniques that offer high quality pieces in each and every one of the materials that are made available to the student.



Video Techniques and Procedures

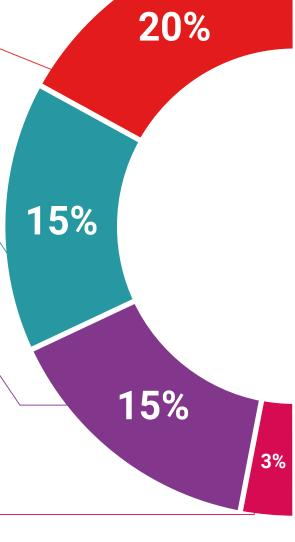
TECH introduces students to the latest techniques, to the latest educational advances, to the forefront of current pharmaceutical care procedures. All of this, first hand, and explained and detailed with precision to contribute to assimilation and a better understanding. And best of all, you can watch them as many times as you want.



Interactive Summaries

The TECH team presents the contents attractively and dynamically in multimedia lessons that include audio, videos, images, diagrams, and concept maps in order to reinforce knowledge.

This unique multimedia content presentation training system was awarded by Microsoft as a "European Success Story".





Additional Reading

Recent articles, consensus documents and international guidelines, among others. In TECH's virtual library, students will have access to everything they need to complete their course.



Effective learning ought to be contextual. Therefore, we will present you with real case developments in which the expert will guide you through focusing on and solving the different situations: a clear and direct way to achieve the highest degree of understanding.

Testing & Retesting



We periodically evaluate and re-evaluate students' knowledge throughout the program, through assessment and self-assessment activities and exercises, so that they can see how they are achieving their goals.

Classes



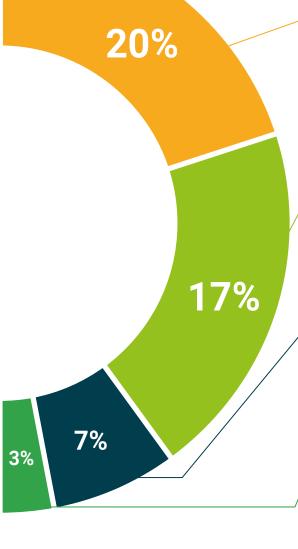
There is scientific evidence on the usefulness of learning by observing experts.

The system known as Learning from an Expert strengthens knowledge and memory, and generates confidence in future difficult decisions.

Quick Action Guides



TECH offers the most relevant contents of the course in the form of worksheets or quick action guides. A synthetic, practical, and effective way to help students progress in their learning.







tech 34 | Certificate

This **Postgraduate Diploma in Community and Hospital Infections in Pediatrics** contains the most complete and up-to-date scientific program on the market.

After the student has passed the assessments, they will receive their corresponding **Postgraduate Diploma** issued by **TECH Technological University** via tracked delivery*.

The certificate issued by **TECH Technological University** will reflect the qualification obtained in the Postgraduate Diploma, and meets the requirements commonly demanded by labor exchanges, competitive examinations, and professional career evaluation committees.

Title: Postgraduate Diploma in Community and Hospital Infections in Pediatrics
Official N° of Hours: **725 h.**





Postgraduate Diploma Community and Hospital Infections in Pediatrics

Course Modality: Online Duration: 6 months.

Certificate: TECH Technological University

Official N° of Hours: 725 h.

