



Postgraduate Certificate

Mycobacteriosis and Anaerobic and Parasitic Infections

» Modality: online

» Duration: 6 weeks

» Certificate: TECH Technological University

» Dedication: 16h/week

» Schedule: at your own pace

» Exams: online

Website: www.techtitute.com/us/pharmacy/postgraduate-certificate/mycobacteriosis-anaerobic-parasitic-infections

Index

> 06 Certificate





tech 06 | Introduction

Infectious diseases are re-emerging as a top priority worldwide and to meet the needs of the 21st century, pharmacy care professionals must have solid knowledge in the field In addition to the challenge of combating diseases traditionally known among the population, a new challenge is being added: the emergence in recent years of several new diseases with high morbidity, which requires a significant level of updating.

In this case, pharmacy professionals will learn about mycobacteriosis and anaerobic infections. Among the most widely known pathologies are leprosy and tetanus, but there are other conditions caused by these microorganisms that affect people all over the world.

Despite scientific advances in pharmaceutical sciences, the development of public health and the pharmaceutical and biotechnology industry, there are infectious diseases that continue to have high morbimortality rates, which makes it necessary to never stop working and researching in these areas.

To learn how to combat or reduce the effects of infections, experts in infectious diseases have created this diploma course, which focuses on the treatment of mycobacteriosis and anaerobic infections. This training aims to provide healthcare professionals with the necessary tools to become specialists in the diagnosis and treatment of this type of infection, which can nowadays occur anywhere in the world.

This **Postgraduate Certificate** endorses the latest advances in Mycobacteriosis and Anaerobic and Parasitic Infections with a teaching program that positions it as an educational product of the highest scientific rigor at international level. Additionally, this program provides training and professional development in different areas:

- Clinical symptoms development medicine to be able to address the infectious healthdisease process in a particular person through the study of the most prevalent and deadly infectious diseases, and, in epidemiology, to study the behaviour of the same phenomenon in a population
- Training and professional development in the indication, performance and interpretation
 of the main state-of-the-art diagnostic tests to complement clinical skills in the diagnostic
 process. Emphasizing the most up-to-date microbiological tests used to rapidly diagnose
 germs and study antimicrobial
- The complex and determining pathophysiological relationships between the immune response and infectious agents.
- Germs related to neoplasms and chronic non-communicable diseases.
- Development and production of vaccines for the control of morbidity and mortality due to infectious diseases.
- The important field of antimicrobial therapeutics, providing the best available information on the development and production of new antibiotics.



Pharmacists have been offered a great opportunity to train and become prestigious professionals in the field"



Update your knowledge in the management of infections and improve your professional assessment as a pharmacist"

Here we present the best Postgraduate Course you can take in mycobacteriosis and anaerobic infections.

Its teaching staff is made up of prestigious and renowned professionals with a long career in health care, teaching and research, who have worked in many countries on several continents, developing professional and teaching experience that they deliver in an extraordinary way in this Postgraduate Certificate.

The methodological design of this Postgraduate Certificate, developed by a multidisciplinary team of e-learning experts, integrates the latest advances in educational technology for the creation of numerous educational multimedia tools that allow the professional, based primarily around the Problem-Based Learning method, to address real problems in their daily clinical practice, which will allow them to advance by acquiring knowledge and developing skills that will impact their future professional work.

It should be noted in this Postgraduate Certificate that each of the contents generated, as well as the videos, self-evaluations, clinical cases and exams, have been thoroughly reviewed, updated, and integrated by the teachers and the team of experts that make up the working group, to facilitate the learning process with a step-by-step approach in order to achieve the teaching program objectives.

You will feel how you improve in your work after completing this training.





tech 10 | Objectives



General Objective

• Guarantee professional improvement, through up-to-date and in-depth knowledge of the best scientific evidence, for the prevention, diagnosis, and treatment of infectious diseases with a multidisciplinary and integrative approach that facilitates the control of these pathologies



If you want to advance in your profession, take advantage of the opportunity and take take advantage of the opportunity and take this Postgraduate Certificate course with us"





Objectives | 11 tech



Specific Objectives

- Provide students with advanced, in-depth, updated, and multidisciplinary information that allows them to comprehensively approach the process of health-infectious diseases
- Provide training and practical theoretical improvement that will enable reliable clinical assignments supported by the efficient use of diagnostic methods to indicate an effective integral treatment.
- Assess and interpret the epidemiological characteristics and conditions in the continents where the appearance and development of infectious diseases often occur.
- Explain the mycoses with the highest morbidity and mortality rates.





tech 14 | Course Management

Management



Dr. Díaz Pollán, Beatriz

- Faculty Specialist Déu Hospital La Paz University Hospital
- Official Doctoral Programme in Clinical Medicine Clinical symptoms, University Rey Juan Carlos
- Degree in Medicine and Surgery, Universidad Autónoma de Madrid.
- Master's Degree in Infectious Diseases and Antimicrobial Treatment from CEU Cardenal Herrera University
- · Postgraduate Certificate in Community and Nosocomial Infections from CEU Cardenal Herrera University
- Postgraduate Certificate in Chronic Infectious Diseases and Imported Infections from CEU Cardenal Herrera University
- Postgraduate Certificate in Microbiological Diagnosis, Antimicrobial Treatment and Research in Infectious Pathology from CEU Cardenal Herrera University
- Faculty Specialist Déu Hospital San Carlos Clinical Hospital
- · Resident doctor, San Carlos Clinical Hospital

Professors

Dr. Rico, Alicia

- Specialist in the Microbiology and Parasitology Department at La Paz University Hospital, Madrid
- Degree in Medicine from the Complutense University of Madrid.
- Doctorate Courses at the Complutense University of Madrid
- Assistant and co-founder of the Infectious Diseases and Clinical Microbiology Unit, La Paz University Hospital, Madrid
- Clinical teaching collaborator Department of Medicine of the UAM

Dr. Ramos, Juan Carlos

- Doctor at La Paz University Hospital, Madrid
- Official Doctoral Programme in Clinical Medicine. University of Alcalá
- Degree in Medicine and Surgery from the Complutense, University of Madrid
- Master's Degree in Infectious Diseases in Intensive Care, Fundación Universidad-Empresa Valencia
- Author of several community publications

Dr. Loeches Yagüe, María Belén

- Specialist in the area of Infectious Diseases at La Paz General University Hospital, Madrid.
- Doctor in Medicine, Autonomous University, Madrid
- Degree in Medicine at Madrid Complutense University
- Master in Theoretical and Practical Learning in Infectious Diseases. Complutense University of Madrid
- Specialised Training in Microbiology and Infectious Diseases. Gregorio Marañón General University Hospital
- Professor of Infectious Diseases at the Infanta Sofía University Hospital in Madrid, European University of Madrid

Dr. Arribas López, José Ramón

- Head of Department of the Infectious Diseases and Clinical Microbiology Unit, La Paz University Hospital of Internal Medicine, Madrid
- * Doctor in Medicine, Autonomous University, Madrid.
- Degree in Medicine and Surgery from the Complutense University of Madrid.
- Coordinator of the High-Level Isolation Unit La Paz Carlos III
- Member Interministerial Committee for the management of the Ebola crisis
- Head of the AIDS and Infectious Diseases research group at IdiPAZ

Dr. Mora Rillo, Marta

- * Specialist in the area of Infectious Diseases at La Paz University Hospital
- Doctor in Medicine, Autonomous University, Madrid
- Degree in Medicine and Surgery, University of Zaragoza.
- Master's Degree in Infectious Diseases in Intensive Care, University of Valencia
- Online Master's Degree in Infectious Diseases and Antimicrobial Treatment from CEU Cardenal Herrera University
- Master's Degree in Tropical Medicine and International Health, Autonomous University of Madrid
- Expert in Emerging and High-Risk Virus Pathology, Autonomous University of Madrid
- Expert in Tropical Medicine, Autonomous University of Madrid





tech 18 | Structure and Content

Module 1. Mycobacteriosis and Anaerobic Infections

- 1.1. General Overview of Mycobacteriosis
 - 1.1.1. Microbiological Characteristics of Mycobacteria
 - 1.1.2. Immune Response to Mycobacterial Infection
 - 1.1.3. Epidemiology of Major Nontuberculous Mycobacteria Infections
- 1.2. Microbiological Methods for the Diagnosis of Mycobacterioses
 - 1.2.1. Direct Methods.
 - 1.2.2. Indirect Methods.
- 1.3. Intracellular Mycobacterium Avium Infection
 - 1.3.1. Epidemiology
 - 1.3.2. Infectious Agents
 - 1.3.3. Pathobiology.
 - 1.3.4. Clinical Picture
 - 1.3.5. Diagnosis
 - 1.3.6. Treatment
- 1.4. Mycobacterium Kansaii Infection
 - 1.4.1. Epidemiology
 - 1.4.2. Infectious Agents
 - 1.4.3. Pathobiology.
 - 1.4.4. Clinical Picture
 - 1.4.5. Diagnosis
 - 1.4.6. Treatment
- 1.5. Leprosy
 - 1.5.1. Epidemiology
 - 1.5.2. Infectious Agents
 - 1.5.3. Pathobiology.
 - 1.5.4. Clinical Picture
 - 1.5.5. Diagnosis
 - 1.5.6. Treatment
- 1.6. Other Mycobacteriosis
 - 1.6.1. Definition of other mycobacteria



Structure and Content | 19 tech

- 1.7. Antimycobacterials
 - 1.7.1. Pharmacological Characteristics
 - 1.7.2. Clinical Use
- 1.8. Microbiological Characteristics of Anaerobic Germs
 - 1.8.1. Microbiological Characteristics of Anaerobic Germs
 - 1.8.2. Microbiological Studies.
- 1.9. Pulmonary Abscess
 - 1.9.1. Definition
 - 1.9.2. Etiology
 - 1.9.3. Clinical Picture
 - 1.9.4. Diagnosis
 - 1.9.5. Treatment
- 1.10. Intra-abdominal and Tubo-ovarian Abscesses
 - 1.10.1. Definition
 - 1.10.2. Etiology
 - 1.10.3. Clinical Picture
 - 1.10.4. Diagnosis
 - 1.10.5. Treatment
- 1.11. Intracerebral Abscess
 - 1.11.1. Definition
 - 1.11.2. Etiology
 - 1.11.3. Clinical Picture
 - 1.11.4. Diagnosis
 - 1.11.5. Treatment
- 1.12. Tetanus and Gangrene
 - 1.12.1. Tetanus: Neonatal and Adult
 - 1.12.2. Gangrene: Definition, Aetiology, Clinical picture, Diagnosis, Treatment
- 1.13. Main Antimicrobials against Anaerobic Germs
 - 1.13.1. Mechanism of Action
 - 1.13.2. Pharmacokinetics
 - 1.13.3. Dose
 - 1.13.4. Introduction
 - 1.13.5. Adverse Effects



Focus your studies on infections of the central nervous system thanks to this Diploma, the highest quality on the market"

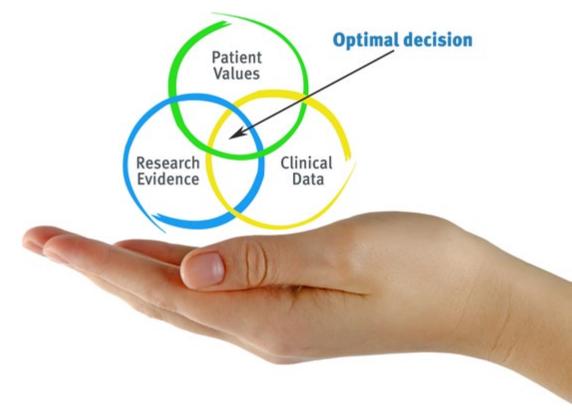


tech 22 | Methodology

At TECH we use the Case Method

What should a professional do in a given situation? Throughout the program, students will be confronted with multiple simulated clinical cases based on real patients, in which they will have to investigate, establish hypotheses and ultimately, resolve the situation. There is an abundance of scientific evidence on the effectiveness of the method. Pharmacists learn better, more quickly and more sustainably over time.

With TECH you will experience a way of learning that is shaking the foundations of traditional universities around the world.



According to Dr. Gérvas, the clinical case is the annotated presentation of a patient, or group of patients, which becomes a "case", an example or model that illustrates some peculiar clinical component, either because of its teaching power or because of its uniqueness or rarity. It is essential that the case is based on current professional life, attempting to recreate the actual conditions in a pharmacist's professional practice.



Did you know that this method was developed in 1912, at Harvard, for law students? The case method consisted of presenting students with real-life, complex situations for them to make decisions and justify their decisions on how to solve them. In 1924, Harvard adopted it as a standard teaching method"

The effectiveness of the method is justified by four fundamental achievements:

- 1. Pharmacists who follow this method not only grasp concepts, but also develop their mental capacity, by evaluating real situations and applying their knowledge.
- 2. Learning is solidly translated into practical skills that allow the student to better integrate into the real world.
- 3. Ideas and concepts are understood more efficiently, given that the example situations are based on real-life.
- 4. Students like to feel that the effort they put into their studies is worthwhile. This then translates into a greater interest in learning and more time dedicated to working on the course.



tech 24 | Methodology

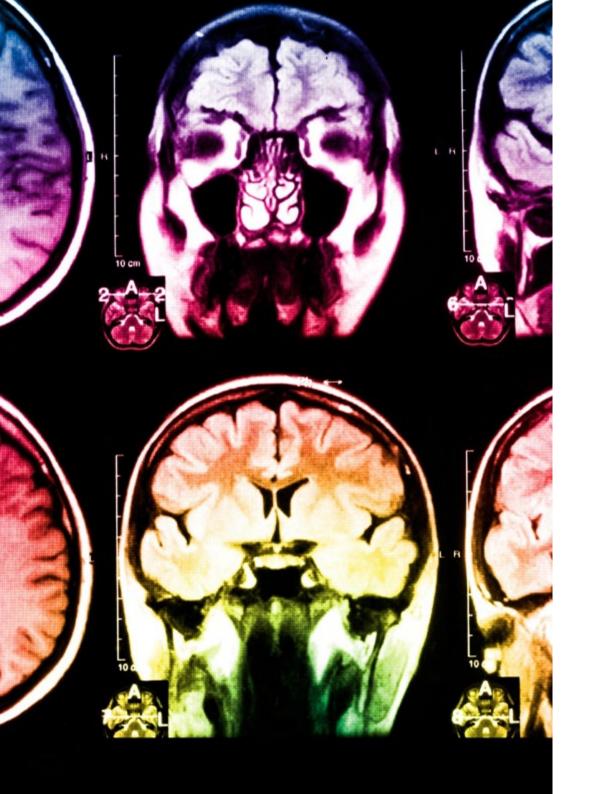
Relearning Methodology

At TECH we enhance the case method with the best 100% online teaching methodology available: Relearning.

Our University is the first in the world to combine the study of clinical cases with a 100% online learning system based on repetition, combining a minimum of 8 different elements in each lesson, which represent a real revolution with respect to simply studying and analyzing cases.

Pharmacists will learn through real cases and by solving complex situations in simulated learning environments. These simulations are developed using state-of-the-art software to facilitate immersive learning.





Methodology | 25 tech

At the forefront of world teaching, the Relearning method has managed to improve the overall satisfaction levels of professionals who complete their studies, with respect to the quality indicators of the best online university (Columbia University).

With this methodology, more than 115,000 pharmacists have been trained with unprecedented success in all clinical specialties, regardless of the surgical load. This pedagogical methodology is developed in a highly demanding environment, with a university student body with a high socioeconomic profile and an average age of 43.5 years.

Relearning will allow you to learn with less effort and better performance, involving you more in your specialization, developing a critical mindset, defending arguments, and contrasting opinions: a direct equation to success.

In our program, learning is not a linear process, but rather a spiral (learn, unlearn, forget, and re-learn). Therefore, we combine each of these elements concentrically.

The overall score obtained by TECH's learning system is 8.01, according to the highest international standards.

tech 26 | Methodology

This program offers the best educational material, prepared with professionals in mind:



Study Material

All teaching material is created specifically for the course by specialist pharmacists who will be teaching the course, so that the didactic development is highly specific and accurate.

These contents are then applied to the audiovisual format, to create the TECH online working method. All this, with the latest techniques that offer high quality pieces in each and every one of the materials that are made available to the student.



Video Techniques and Procedures

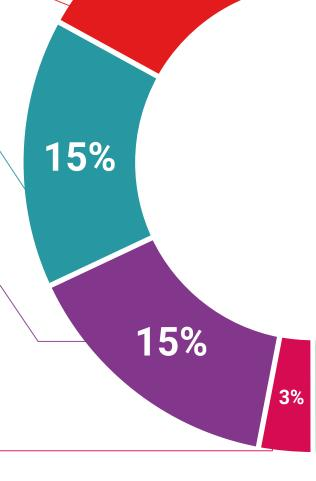
TECH introduces students to the latest techniques, to the latest educational advances, to the forefront of current pharmaceutical care procedures. All of this, first hand, and explained and detailed with precision to contribute to assimilation and a better understanding. And best of all, you can watch them as many times as you want.



Interactive Summaries

The TECH team presents the contents attractively and dynamically in multimedia lessons that include audio, videos, images, diagrams, and concept maps in order to reinforce knowledge.

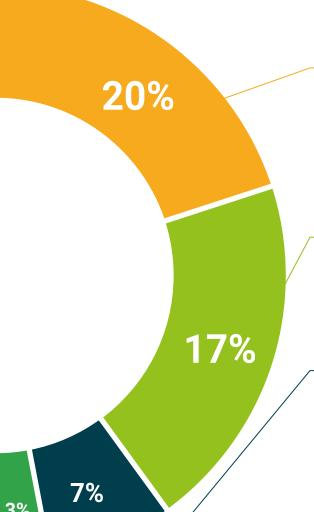
This unique multimedia content presentation training system was awarded by Microsoft as a "European Success Story".





Additional Reading

Recent articles, consensus documents and international guidelines, among others. In TECH's virtual library, students will have access to everything they need to complete their course.



Expert-Led Case Studies and Case Analysis

Effective learning ought to be contextual. Therefore, we will present you with real case developments in which the expert will guide you through focusing on and solving the different situations: a clear and direct way to achieve the highest degree of understanding.



Testing & Retesting

We periodically evaluate and re-evaluate students' knowledge throughout the program, through assessment and self-assessment activities and exercises, so that they can see how they are achieving their goals.



Classes

There is scientific evidence on the usefulness of learning by observing experts.

The system known as Learning from an Expert strengthens knowledge and memory, and generates confidence in future difficult decisions.



Quick Action Guides

TECH offers the most relevant contents of the course in the form of worksheets or quick action guides. A synthetic, practical, and effective way to help students progress in their learning.







tech 30 | Certificate

This **Postgraduate Certificate in Mycobacteriosis and Anaerobic and Parasitic Infections** is the most complete and up-to-date scientific program on the market.

After the student has passed the assessments, they will receive their corresponding **Postgraduate Certificate** issued by **TECH Technological University** via tracked delivery*

The diploma issued by **TECH Technological University** will reflect the qualification obtained in the Postgraduate Certificate, and meets the requirements commonly demanded by labor exchanges, competitive examinations and professional career evaluation committees.

Title: Postgraduate Certificate in Mycobacteriosis and Anaerobic and Parasitic Infections

Official No of Hours: 125 h.



^{*}Apostille Convention. In the event that the student wishes to have their paper diploma issued with an apostille, TECH EDUCATION will make the necessary arrangements to obtain it, at an additional cost...

health confidence people

education information tutors
guarantee accreditation teaching
institutions technology learning



Postgraduate Certificate Mycobacteriosis and Anaerobic and Parasitic Infections

- » Modality: online
- » Duration: 6 weeks
- » Certificate: TECH Technological University
- » Dedication: 16h/week
- » Schedule: at your own pace
- » Exams: online

