



# Postgraduate Certificate Chronic Non-Communicable Diseases and Infections

» Modality: online

» Duration: 12 weeks

» Certificate: TECH Technological University

» Dedication: 16h/week

» Schedule: at your own pace

» Exams: online

 $We bsite: {\color{blue}www.techtitute.com/pk/pharmacy/postgraduate-certificate/chronic-non-communicable-diseases-infections}$ 

## Index

> 06 Certificate

> > p. 28

## 01 Introduction

It is vital that pharmacists know the correct way to treat and deal with chronic non-communicable diseases, as these have high mortality rates, figures that worsen when these diseases are related to some type of infection. Therefore, pharmacy professionals must have comprehensive and up-to-date knowledge of the treatment of these ailments. This program will allow pharmacists to carry out the most accurate diagnoses in the field and prescribe the most effective treatments in each case.



## tech 06 | Introduction

Chronic non-communicable diseases cause the death of 41 million people worldwide each year, according to data managed by the World Health Organization (WHO). Of these, cardiovascular diseases are the most lethal, followed by cancer, respiratory diseases and diabetes.

Although these diseases affect all types of people, regardless of their age, gender or where they live, they are more concentrated in the elderly population. However, in resource-poor countries, more than 85% of those considered premature deaths occur.

In order to reduce these morbidity figures, it is necessary to continue prevention and research on these diseases and their relationship with infections. Since it must be taken into account that the symptoms of people with this type of disease may worsen when they come into contact with infectious agents.

In order to meet the healthcare needs of the 21st century, it is necessary for pharmacy professionals to keep abreast of advances in this area of care for the sick. In this sense, thanks to this Postgraduate Certificate, the professional will be able to deepen their knowledge in the relationship between the development of certain infections with people with chronic non-communicable diseases, from stress, atherosclerosis, digestive or neurological diseases, among others. All this is taught by the best professionals, which will allow you to acquire the most accurate knowledge for the treatment of your patients.

This Postgraduate Certificate in Chronic Non-Communicable Diseases and Infections endorses the latest advances in clinical infectious diseases with a teaching program that positions it as an educational product of the highest scientific rigor at international level. Additionally, this program provides training and professional development in different areas:

- Clinical symptoms development medicine to be able to address the infectious healthdisease process in a particular person through the study of the most prevalent and deadly infectious diseases, and, in epidemiology, to study the behaviour of the same phenomenon in a population
- The indication, performance and interpretation of the main state-of-the-art diagnostic tests to complement clinical skills in the diagnostic process. Emphasizing the most up-todate microbiological tests used to rapidly diagnose germs and study antimicrobial
- The complex and determining pathophysiological relationships between the immune response and infectious agents
- Training and professional development in germs related to neoplasms and chronic noncommunicable diseases
- Development and production of vaccines for the control of morbidity and mortality due to infectious diseases
- The important field of antimicrobial therapeutics, providing the best available information on the development and production of new antibiotics



Pharmacists must continue to study throughout their careers to stay abreast of the latest healthcare developments"



Expand your knowledge in the treatment of infections thanks to this Postgraduate Certificate"

Its teaching staff is made up of prestigious and renowned professionals with a long career in health care, teaching and research, who have worked in many countries on several continents, developing professional and teaching experience that they deliver in an extraordinary way in this Postgraduate Certificate.

The methodological design of this Postgraduate Certificate, developed by a multidisciplinary team of e-learning experts, integrates the latest advances in educational technology for the creation of numerous educational multimedia tools that allow the professional, based primarily around the Problem-Based Learning method, to address real problems in their daily clinical practice, which will allow them to advance by acquiring knowledge and developing skills that will impact their future professional work.

It should be noted in this Postgraduate Certificate that each of the contents generated, as well as the videos, self-evaluations, clinical cases and exams, have been thoroughly reviewed, updated, and integrated by the teachers and the team of experts that make up the working group, to facilitate the learning process with a step-by-step approach in order to achieve the teaching program objectives.

Focus your studies on the knowledge of chronic non-communicable diseases and their relationship with infections, and you will notice how you will improve in the treatment of your patients.

If you want to obtain the best training in the treatment of the infections, do not hesitate to study with us.







## tech 10 | Objectives



## **General Objective**

• Guarantee professional improvement, through up-to-date and in-depth knowledge of the best scientific evidence, for the prevention, diagnosis, and treatment of infectious diseases with a multidisciplinary and integrative approach that facilitates the control of these pathologies



Improve yourself with this University Course and you will see how you advance in your career"





## **Specific Objectives**

- Provide students with advanced, in-depth, updated, and multidisciplinary information that allows them to comprehensively approach the process of health-infectious diseases
- Provide training and practical theoretical improvement that will enable a reliable clinical diagnosis supported by the efficient use of diagnostic methods to indicate an effective integral treatment
- Develop skills to implement prophylactic plans for the prevention of these diseases
- Assess and interpret the epidemiological characteristics and conditions in the continents where the appearance and development of infectious diseases often occur
- Explain the pathogenic mechanisms and the most frequent neoplasms associated with infectious agents
- Study the current pathophysiological elements between non-transmissible chronic diseases and infections







## tech 14 | Course Management

#### Management



#### Dr. Díaz Pollán, Beatriz

- Faculty Specialist Déu Hospital La Paz University Hospital. Since
- Official Doctoral Programme in Clinical Medicine Clinical symptoms, University Rey Juan Carlos
- Degree in Medicine and Surgery, Autonomous University of Madrid
- Master's Degree in Infectious Diseases and Antimicrobial Treatment from CEU Cardenal Herrera University
- · Postgraduate Certificate in Community and Nosocomial Infections from CEU Cardenal Herrera University
- Postgraduate Certificate in Chronic Infectious Diseases and Imported Infections from CEU Cardenal Herrera University
- Postgraduate Certificate in Microbiological Diagnosis, Antimicrobial Treatment and Research in Infectious Pathology from CEU Cardenal Herrera University
- Faculty Specialist Déu Hospital San Carlos Clinical Hospital
- Resident doctor, San Carlos Clinical Hospital

#### **Professors**

#### Dr. Rico, Alicia

- Specialist in the Microbiology and Parasitology Department at La Paz University Hospital, Madrid
- \* Degree in Medicine from the Complutense University of Madrid
- Doctorate Courses at the Complutense University of Madrid
- Assistant and co-founder of the Infectious Diseases and Clinical Microbiology Unit, La Paz University Hospital, Madrid
- Clinical teaching collaborator Department of Medicine of the UAM

#### Dr. Ramos, Juan Carlos

- Doctor at La Paz University Hospital, Madrid
- Official Doctoral Programme in Clinical Medicine. University of Alcalá
- $\bullet\,$  Degree in Medicine and Surgery from the Complutense , University of Madrid
- Master's Degree in Infectious Diseases in Intensive Care, Fundación Universidad-Empresa Valencia
- Author of several community publications

#### Dr. Loeches Yagüe, María Belén

- Specialist in the area of Infectious Diseases at La Paz General University Hospital, Madrid.
- Doctor in Medicine, Autonomous University, Madrid
- Degree in Medicine at Madrid Complutense University
- Master in Theoretical and Practical Learning in Infectious Diseases. Complutense University of Madrid
- Specialised Training in Microbiology and Infectious Diseases. Gregorio Marañón General University Hospital
- Professor of Infectious Diseases at the Infanta Sofía University Hospital in Madrid, European University of Madrid

#### Dr. Arribas López, José Ramón

- Head of Department of the Infectious Diseases and Clinical Microbiology Unit, La Paz University Hospital of Internal Medicine, Madrid
- \* Doctor in Medicine, Autonomous University, Madrid
- Degree in Medicine and Surgery from the Complutense University of Madrid
- Coordinator of the High-Level Isolation Unit La Paz Carlos III
- Member Interministerial Committee for the management of the Ebola crisis
- Head of the AIDS and Infectious Diseases research group at IdiPAZ

#### Dr. Mora Rillo, Marta

- Specialist in the area of Infectious Diseases at La Paz University Hospital
- Doctor in Medicine, Autonomous University, Madrid
- Degree in Medicine and Surgery, University of Zaragoza
- \* Master's Degree in Infectious Diseases in Intensive Care, University of Valencia
- Online Master's Degree in Infectious Diseases and Antimicrobial Treatment from CEU Cardenal Herrera University
- Master's Degree in Tropical Medicine and International Health, Autonomous University of Madrid
- \* Expert in Emerging and High-Risk Virus Pathology, Autonomous University of Madrid
- Expert in Tropical Medicine, Autonomous University of Madrid





### tech 18 | Structure and Content

#### Module 1. Epidemiology and Microbiology of Infectious Diseases

- 1.1. Epidemiological, Economic, Social and Political Conditions in Continents Which Favor the Development of Infectious Diseases
  - 1.1.1. Africa:
  - 1.1.2. America:
  - 1.1.3. Europe and Asia
- 1.2. New and Emerging Diseases By Continent
  - 1.2.1. Morbidity and Mortality From Infectious Diseases in Africa
  - 1.2.2. Morbidity and Mortality From Infectious Diseases in the Americas
  - 1.2.3. Infectious Disease Morbidity and Mortality in Asia
  - 1.2.4. Morbidity and Mortality From Infectious Diseases in Europe
- 1.3. The Taxonomy Of Infectious Agents
  - 1.3.1. Viruses
  - 1.3.2. Bacteria
  - 1.3.3. Fungus
  - 1.3.4. Parasites
- 1.4. Disease-producing Properties of Micro-organisms
  - 1.4.1. Mechanisms of Pathogenicity
  - 1.4.2. Mechanisms of Adhesion and Multiplication
  - 1.4.3. Mechanisms Enabling the Acquisition of Nutrients From The Host
  - 1.4.4. Mechanisms Inhibiting The Phagocytic Process
  - 1.4.5. Mechanisms For Evading The Immune Response
- 1.5. Microscopy and Staining
  - 1.5.1. Microscopes and Types of Microscopes
  - 1.5.2. Composite Stains
  - 1.5.3. Acid-resistant Micro-organism Staining
  - 1.5.4. Staining to Demonstrate Cellular Structures
- 1.6. Cultures and Growth of Micro-organisms
  - 1.6.1. General Culture Mediums
  - 1.6.2. Specific Culture Methods
- 1.7. Effect of Chemical and Physical Agents on Micro-organisms
  - 1.7.1. Sterilisation and Disinfection
  - 1.7.2. Disinfectants and Antiseptics Used in Practice



- 1.8. Molecular Biology and its Importance for the Infectologist
  - 1.8.1. Bacterial Genetics
  - 1.8.2. Polymerase Chain Reaction Tests
- 1.9. Indication and Interpretation of Microbiological Studies
  - 1.9.1. Indication of Microbiological Studies
  - 1.9.2. Interpretation of Microbiological Studies

#### Module 2. Chronic Non-Communicable Diseases and Infections.

- 2.1. Infections and the Chronic Inflammatory Response
  - 2.1.1. Immune System Cells of the Chronic Inflammatory Response to Infections
  - 2.1.2. The Granulomatous Response and Delayed-type Hypersensitivity
  - 2.1.3. The Role of Chemical Mediators of the Chronic Inflammatory Response
- 2.2. Stress, Immunity and Infectious Agents
  - 2.2.1. Neurological, Endocrine and Immune Interrelationships
  - 2.2.2. Stress and the Immune Response
  - 2.2.3. Chronic Fatigue Syndrome and Infections
- 2.3. Atherosclerosis, Cardiovascular Disease and the Role of Infectious Agents
  - 2.3.1. The Role of Infectious Agents in Atherosclerosis
  - 2.3.2. Cardiovascular Disease Mortality and its Association with Infectious Agents
  - 2.3.3. Cardiovascular Mortality in Patients with Pneumonia
- 2.4. Digestive Diseases Associated with Infectious Microorganisms
  - 2.4.1. Gut Flora and its Important Functions
  - 2.4.2. Gastroduodenal Peptic Ulcer Disease and Helicobacter Pylori
  - 2.4.3. Inflammatory Bowel Disease and Infections
  - 2.4.4. Whipple's Disease
- 2.5. Neurological Diseases and Infections
  - 2.5.1. Dementia and Infections
  - 2.5.2. Multiple Sclerosis and its Relationship to Certain Infectious Agents
  - 2.5.3. Guillain-Barre Syndrome, Immunity and Viral Infections
  - 2.5.4. Parkinson's Disease and its Association with Infections

- 2.6. Endocrinopathies and Infections
  - 2.6.1. Diabetes Mellitus and Infections
  - 2.6.2. Chronic Thyroiditis and Infections
- 2.7. The Infectious Theory of Rheumatic Diseases
  - 2.7.1. Rheumatoid Arthritis.
  - 2.7.2. Systemic Lupus Erythematosus
  - 2.7.3. Seronegative Spondyloarthropathies
  - 2.7.4. Weneger's Granulomatosis
  - 2.7.5. Polymyalgia Rheumatica



The content of this course will give you greater confidence in the diagnosis and investigation of infections caused by occupational accidents"



## tech 22 | Methodology

#### At TECH we use the Case Method

What should a professional do in a given situation? Throughout the program, students will be confronted with multiple simulated clinical cases based on real patients, in which they will have to investigate, establish hypotheses and ultimately, resolve the situation. There is an abundance of scientific evidence on the effectiveness of the method. Pharmacists learn better, more quickly and more sustainably over time.

With TECH you will experience a way of learning that is shaking the foundations of traditional universities around the world.



According to Dr. Gérvas, the clinical case is the annotated presentation of a patient, or group of patients, which becomes a "case", an example or model that illustrates some peculiar clinical component, either because of its teaching power or because of its uniqueness or rarity. It is essential that the case is based on current professional life, attempting to recreate the actual conditions in a pharmacist's professional practice.



Did you know that this method was developed in 1912, at Harvard, for law students? The case method consisted of presenting students with real-life, complex situations for them to make decisions and justify their decisions on how to solve them. In 1924, Harvard adopted it as a standard teaching method"

#### The effectiveness of the method is justified by four fundamental achievements:

- 1. Pharmacists who follow this method not only grasp concepts, but also develop their mental capacity, by evaluating real situations and applying their knowledge.
- 2. Learning is solidly translated into practical skills that allow the student to better integrate into the real world.
- 3. Ideas and concepts are understood more efficiently, given that the example situations are based on real-life.
- 4. Students like to feel that the effort they put into their studies is worthwhile. This then translates into a greater interest in learning and more time dedicated to working on the course.




## tech 24 | Methodology

#### **Relearning Methodology**

At TECH we enhance the case method with the best 100% online teaching methodology available: Relearning.

Our University is the first in the world to combine the study of clinical cases with a 100% online learning system based on repetition, combining a minimum of 8 different elements in each lesson, which represent a real revolution with respect to simply studying and analyzing cases.

Pharmacists will learn through real cases and by solving complex situations in simulated learning environments. These simulations are developed using state-of-the-art software to facilitate immersive learning.



### Methodology | 25 tech

At the forefront of world teaching, the Relearning method has managed to improve the overall satisfaction levels of professionals who complete their studies, with respect to the quality indicators of the best online university (Columbia University).

With this methodology, more than 115,000 pharmacists have been trained with unprecedented success in all clinical specialties, regardless of the surgical load. This pedagogical methodology is developed in a highly demanding environment, with a university student body with a high socioeconomic profile and an average age of 43.5 years.

Relearning will allow you to learn with less effort and better performance, involving you more in your specialization, developing a critical mindset, defending arguments, and contrasting opinions: a direct equation to success.

In our program, learning is not a linear process, but rather a spiral (learn, unlearn, forget, and re-learn). Therefore, we combine each of these elements concentrically.

The overall score obtained by TECH's learning system is 8.01, according to the highest international standards.

## tech 26 | Methodology

This program offers the best educational material, prepared with professionals in mind:



#### **Study Material**

All teaching material is created specifically for the course by specialist pharmacists who will be teaching the course, so that the didactic development is highly specific and accurate.

These contents are then applied to the audiovisual format, to create the TECH online working method. All this, with the latest techniques that offer high quality pieces in each and every one of the materials that are made available to the student.



#### **Video Techniques and Procedures**

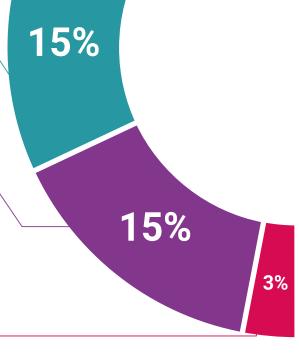
TECH introduces students to the latest techniques, to the latest educational advances, to the forefront of current pharmaceutical care procedures. All of this, first hand, and explained and detailed with precision to contribute to assimilation and a better understanding. And best of all, you can watch them as many times as you want.



#### **Interactive Summaries**

The TECH team presents the contents attractively and dynamically in multimedia lessons that include audio, videos, images, diagrams, and concept maps in order to reinforce knowledge.

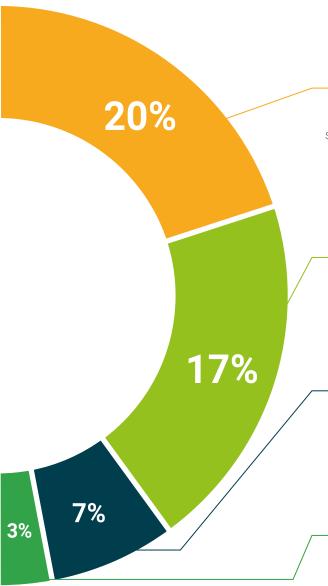
This unique multimedia content presentation training system was awarded by Microsoft as a "European Success Story".





#### **Additional Reading**

Recent articles, consensus documents and international guidelines, among others. In TECH's virtual library, students will have access to everything they need to complete their course.



#### **Expert-Led Case Studies and Case Analysis**

Effective learning ought to be contextual. Therefore, we will present you with real case developments in which the expert will guide you through focusing on and solving the different situations: a clear and direct way to achieve the highest degree of understanding.



#### **Testing & Retesting**

We periodically evaluate and re-evaluate students' knowledge throughout the program, through assessment and self-assessment activities and exercises, so that they can see how they are achieving their goals.



#### **Classes**

There is scientific evidence on the usefulness of learning by observing experts.

The system known as Learning from an Expert strengthens knowledge and memory, and generates confidence in future difficult decisions.



#### **Quick Action Guides**

TECH offers the most relevant contents of the course in the form of worksheets or quick action guides. A synthetic, practical, and effective way to help students progress in their learning.







## tech 30 | Certificate

This **Postgraduate Certificate in Non-Communicable Diseases and Infections** is the most complete and up-to-date scientific program on the market.

After the student has passed the assessments, they will receive their corresponding **Postgraduate Certificate**, issued by **TECH Technological University** via tracked delivery\*.

The certificate issued by **TECH Technological University** will reflect the qualification obtained in the Postgraduate Certificate, and meets the requirements commonly demanded by labor exchanges, competitive examinations and professional career evaluation committees

Title: Postgraduate Certificate in Chronic Non-Communicable Diseases and Infections Official N° of Hours: 300 h.



<sup>\*</sup>Apostille Convention. In the event that the student wishes to have their paper certificate issued with an apostille, TECH EDUCATION will make the necessary arrangements to obtain it, at an additional cost.

future
health confidence people
education information tutors
guarantee accreditation teaching
institutions technology learning



# Postgraduate Certificate Chronic Non-Communicable Diseases and Infections

- » Modality: online
- » Duration: 12 weeks
- » Certificate: TECH Technological University
- » Dedication: 16h/week
- » Schedule: at your own pace
- » Exams: online

