

Update on Digestive Pathology in Pregnancy for Midwives





Postgraduate Certificate

Update on Digestive Pathology in Pregnancy for Midwives

» Modality: online

» Duration: 6 weeks

» Certificate: TECH Technological University

» Dedication: 16h/week

» Schedule: at your own pace

» Exams: online

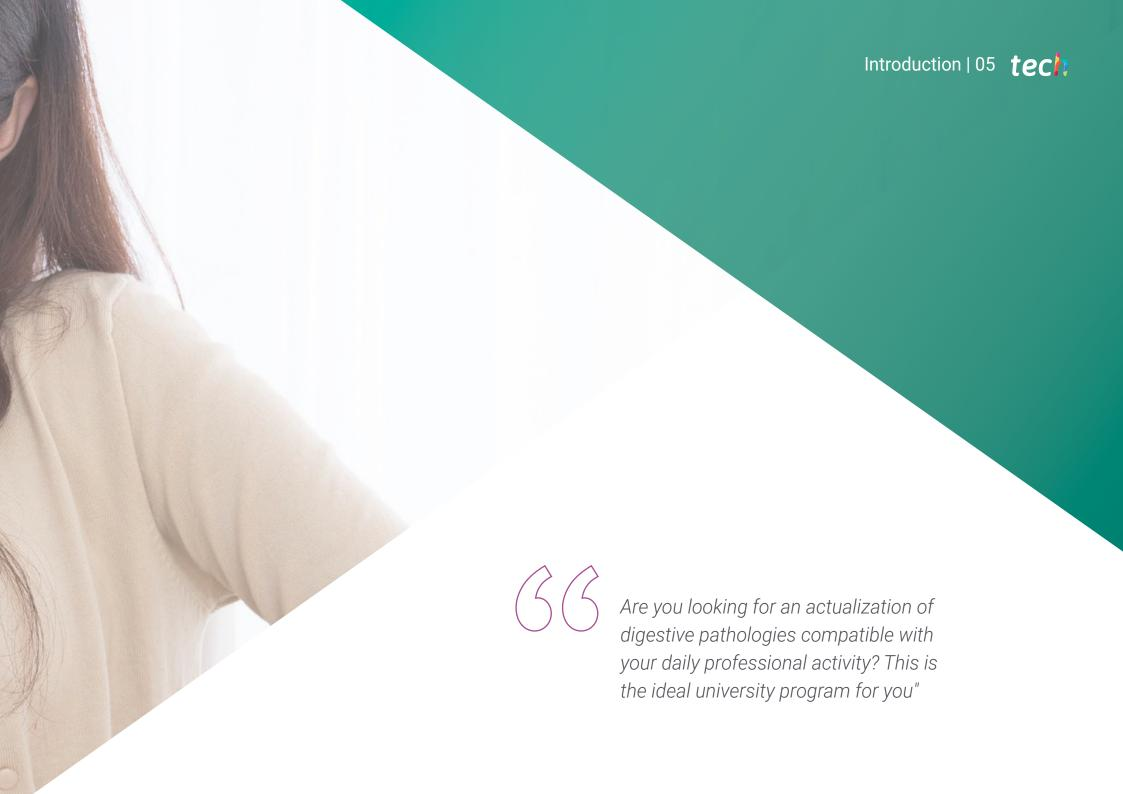
Website: www.techtitute.com/us/nursing/postgraduate-certificate/update-digestive-pathology-pregnancy-midwives

Index

> 06 Certificate

> > p. 28





tech 06 | Introduction

Hyperemesis gravidarum is undoubtedly one of the most recurrent in the care of pregnant patients in the emergency department. Its appearance is common in the first weeks of pregnancy, decreasing after 18 weeks of gestation. However, establishing a proper differential diagnosis may indicate other problems that may present greater health problems for the patient and the fetus, such as appendicitis, cholecystitis or pancreatitis.

A common reality for midwives, who, however, thanks to scientific findings and continued practice, have managed to improve diagnostic procedures and the approach to the pregnant patient. In this context, TECH wanted to contribute to this process by providing professionals with a university program, taught by an excellent team of specialists in Obstetrics and Gynecology.

This program covers the main digestive pathologies for which a midwife must be prepared to act, applying the latest clinical evidence. Thus, you will be able to delve into neurovegetative disorders, constipation in pregnancy, inflammatory bowel disease or special considerations for the diagnosis of intestinal obstruction during pregnancy.

All this, supported by multimedia didactic material, readings and simulations of case studies that will facilitate a theoretical-practical vision of the professional's performance. Also, thanks to the Relearning method, the graduate will obtain a much more effective catch-up, without having to spend long hours memorizing concepts.

An unparalleled opportunity that only TECH offers to those who seek to keep abreast of the latest clinical procedures and assistants in digestive pathologies through a flexible program that is compatible with the most demanding daily responsibilities.

This Postgraduate Certificate in Update on Digestive Pathology in Pregnancy for Midwives contains the most complete and up-to-date scientific program on the market. The most important features include:

- The development of practical cases presented by experts in Obstetrics
- The graphic, schematic, and practical contents with which they are created, provide scientific and practical information on the disciplines that are essential for professional practice
- Practical exercises where the self-assessment process can be carried out to improve learning
- Its special emphasis on innovative methodologies
- Theoretical lessons, questions to the expert, debate forums on controversial topics, and individual reflection assignments
- Content that is accessible from any fixed or portable device with an Internet connection



A complete program that will give you the most important procedures to treat pregnant patients with Crohn's disease"



An academic option that takes you in depth from the most frequent neurovegetative disorders to treatments in pregnant patients with acute pancreatitis"

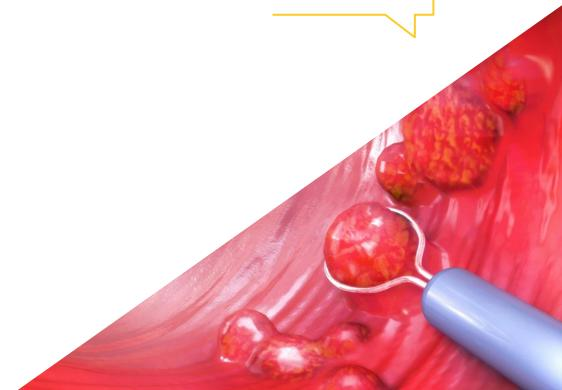
The program's teaching staff includes professionals from sector who contribute their work experience to this educational program, as well as renowned specialists from leading societies and prestigious universities.

Its multimedia content, developed with the latest educational technology, will provide the professional with situated and contextual learning, i.e., a simulated environment that will provide an immersion education programmed to learn in real situations.

The design of this program focuses on Problem-Based Learning, by means of which the professional must try to solve the different professional practice situations that are presented throughout the academic course. For this purpose, the student will be assisted by an innovative interactive video system created by renowned experts.

A Postgraduate Certificate with which you will be able to delve into the treatments currently used for patients with intestinal obstruction.

Raise your competences for the treatment of the pregnant patient with Hepatitis B and neonatal care.







tech 10 | Objectives



General Objectives

- Understand heartburn and peptic ulcer in pregnant patients, including the effects of pregnancy on these conditions, as well as hygienic measures and appropriate treatment
- Understand constipation in pregnancy, its diagnostic criteria, etiology and the different treatment options, both non-pharmacological and pharmacological
- Understand the neurovegetative disorders that can affect pregnant patients, such as appetite disorders, hypersalivation, and nausea and vomiting, and know their implications in pregnancy
- Acquire knowledge of hyperemesis gravidarum, including its concept, etiopathogenesis, clinical manifestation, diagnosis, and the treatment and care measures necessary for its handling
- Become familiar with the different conditions of the mouth that can occur during pregnancy, such as caries, epiulis gravidarum, gingivitis, perimylolysis and xerostomia, and to learn about their prevention and treatment







Specific Objectives

- Improve knowledge on some of the most frequent pathologies in pregnancy, such as hyperemesis gravidarum, a pathology that occurs frequently during pregnancy, and which is the subject of midwives' work in emergency and high obstetric risk units
- Know the importance of the early diagnosis of pathologies such as intrahepatic cholestasis of pregnancy, which can have fatal consequences if not if not treated correctly
- Increase knowledge about viral hepatitis during pregnancy, since, due to its special considerations in childbirth, they are the subject of careful study by midwives
- Describe the pathology that affects gastric discomfort during pregnancy, such as reflux, an ailment for which pregnant patients consult throughout pregnancy on numerous occasions
- Describe the main hygienic measures to combat it



Gain practical insight into the processes for detecting intrahepatic cholestasis before it leads to fatal consequences"





tech 14 | Course Management

Management



Ms. Hernando Orejudo, Isabel

- Nurse specialized in Obstetrics and Gynecology
- Midwife. San Carlos Clinical Hospita
- Outpatient Nurse. La Paz University Hospital
- University Diploma in Nursing. Autonomous University of Madrid

Professors

Ms. Hernández Lachehab, Sonia

- Nurse of the Rural Attention Service in Madrid
- Midwife at the San Carlos Clinical University Hospital in Madrid
- Primary Care Nurse in SERMAS
- Diploma in Nursing from the University of Alcala
- Nursing in Outpatient Emergencies
- Specialist in Obstetrics and Gynecology / Midwife by the Teaching Unit of Madrid
- University Expert in Processes of Nursing Interventions for Pediatric Patients in Risk Situations

Ms. De la Torre Arandilla, Ana

- Midwives in the Obstetrics Service of the University Hospital Puerta de Hierro
- Midwife in Hospital in San Carlos Clinical Hospital
- Specialist Obstetric-Gynecological the Puerta De Hierro University Hospital
- Lecturer at the CTO Academy
- Member of the research team of the doctoral thesis "Clinical application of nursing science, present reality or pending task?" at the La Paz University Hospital
- University Diploma in Nursing from the Autonomous University of Madrid



Course Management | 15 tech

D. Márquez Espinar, Gumersindo

- Midwife in Hospital in San Carlos Clinical Hospital, Madrid
- Professor at the Pontificia University of Salamanca
- Degree in Nursing
- Degree in Podiatry
- Master's Degree in Care Research

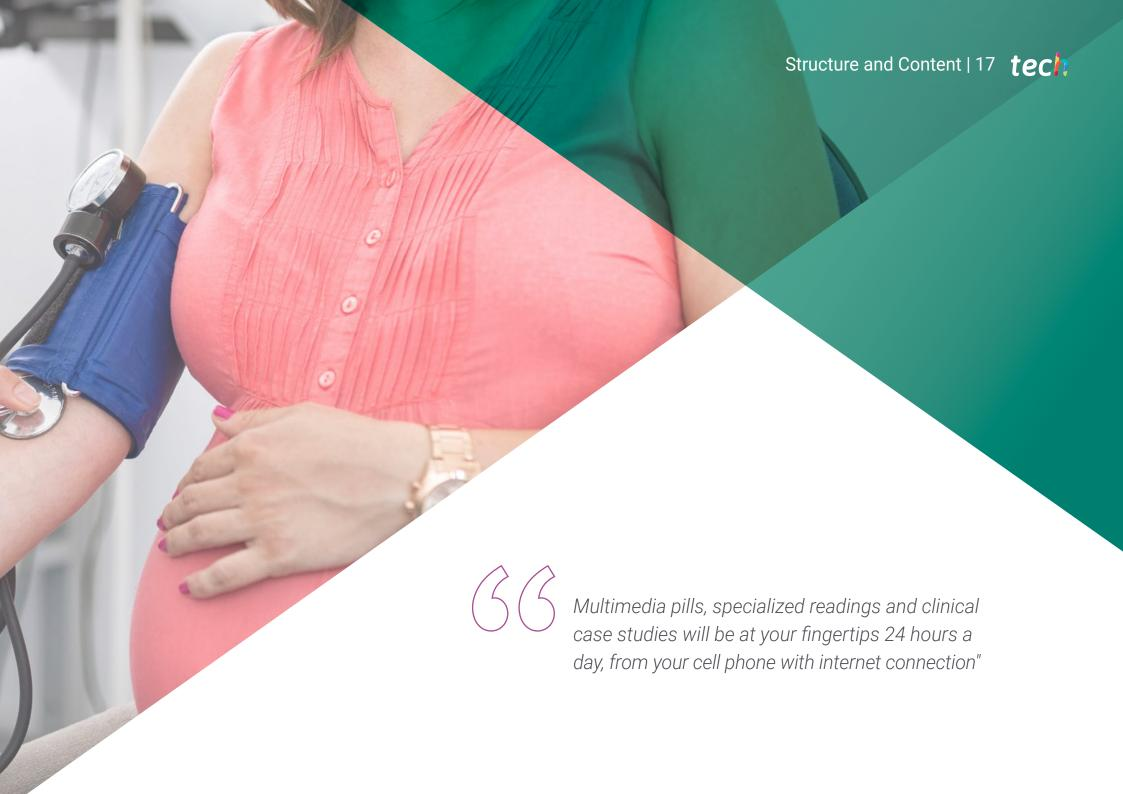
Ms. De Miguel González, María José

- Nurse at the Obstetrics and gynaecology-Ophthalmology Unit at the San Carlos Clinical Hospital
- Assistant Nurse at the San Carlos Clinical Hospital
- Graduate Nurse from the University of Salamanca



Take the opportunity to learn about the latest advances in this field in order to apply it to your daily practice"





tech 18 | Structure and Content

Module 1. Pregnant Woman with Pathology derived from the Digestive System

- 1.1. Neurovegetative Disorders
 - 1.1.1. Appetite Disorders
 - 1.1.2. Sialorrhea
 - 1.1.3. Nausea and Vomiting
- 1.2. Hyperemesis Gravidarum
 - 1.2.1. Concept
 - 1.2.2. Etiopathogenesis.
 - 1.2.3. Clinical Manifestations
 - 1.2.4. Diagnosis
 - 1.2.5. Treatment and Care
- 1.3. Mouth Disorders
 - 1.3.1. Cavities During Pregnancy
 - 1.3.2. Epulis Gravidarum
 - 1.3.3. Gingivitis
 - 1.3.4. Perimylolysis
 - 1.3.5. Xerostomia
- 1.4. Pyrosis and peptic ulcer in pregnant patients
 - 1.4.1. Concept
 - 1.4.2. Effect of Pregnancy on Heartburn and Peptic Ulcers
 - 1.4.3. Treatment and Hygienic Precautions
- 1.5. Constipation in Pregnancy
 - 1.5.1. Definition: ROMA criteria
 - 1.5.2. Etiology
 - 1.5.3. Diagnosis
 - 1.5.4. Treatment
 - 1.5.4.1. Non-Pharmacological Treatment
 - 1.5.4.2. Medical treatment



1.6. Inflammatory Bowel Disease

- 1.6.1. Crohn's Disease
 - 1.6.1.1. Preconception Counseling
 - 1.6.1.2. Impact of Gestation on the Disease
 - 1.6.1.3. Diagnosis during Pregnancy
 - 1.6.1.4. Treatment
- 1.6.2. Ulcerative Colitis
 - 1.6.2.1. Preconception Counseling
 - 1.6.2.2. Impact of Gestation on the Disease
 - 1.6.2.3. Diagnosis during Pregnancy
 - 1624 Treatment

1.7. Appendicitis and Intestinal Obstruction

- 1.7.1. Acute Appendicitis
 - 1.7.1.1. Concept
 - 1.7.1.2. Special Diagnostic Considerations in Pregnancy
 - 1.7.1.3. Treatment
- 1.7.2. Intestinal Obstruction
 - 1.7.2.1. Concept
 - 1.7.2.2. Special Diagnostic Considerations in Pregnancy
 - 1723 Treatment

1.8. Gallbladder and liver pathology

- 1.8.1. Cholecystitis
 - 1.8.1.1. Special Considerations and Management in Gestation
- 1.8.2. Colelitiasis
 - 1.8.2.1. Special Considerations and Management in Gestation
- 1.8.3. Fatty liver or acute liver degeneration
 - 1.8.3.1. Definition and Aetiology
 - 1.8.3.2. Clinical Symptoms
 - 1.8.3.3. Diagnosis
 - 1.8.3.4. Treatment

1.9. Intrahepatic Cholestasis of Pregnancy

- 1.9.1. Concept
- 1.9.2. Clinical Symptoms
- 1.9.3. Diagnosis
- 1.9.4. Treatment
- 1.9.5. Fetal Impact and Prognosis

1.10. Chronic viral hepatitis and Gestation

- 1.10.1. Hepatitis B
 - 1.10.1.1. Epidemiology
 - 1.10.1.2. Diagnosis and Screening
 - 1.10.1.3. Clinical Management
 - 1.10.1.4. Delivery of an HIV-positive Woman
 - 1.10.1.5. Neonatal Care and Vertical Infection

1.10.2. Hepatitis C

- 1.10.2.1. Epidemiology
- 1.10.2.2. Diagnosis and Screening
- 1.10.2.3. Clinical Management
- 1.10.2.4. Delivery of an HIV-positive Woman
- 1.10.2.5. Neonatal Care and Vertical Infection

1.11. Pancreas

- 1.11.1. Acute Pancreatitis in Pregnancy
 - 1.11.1.1. Definition and Risk Factors
 - 1.11.1.2. Clinical Symptoms
 - 1 11 1 3 Treatment

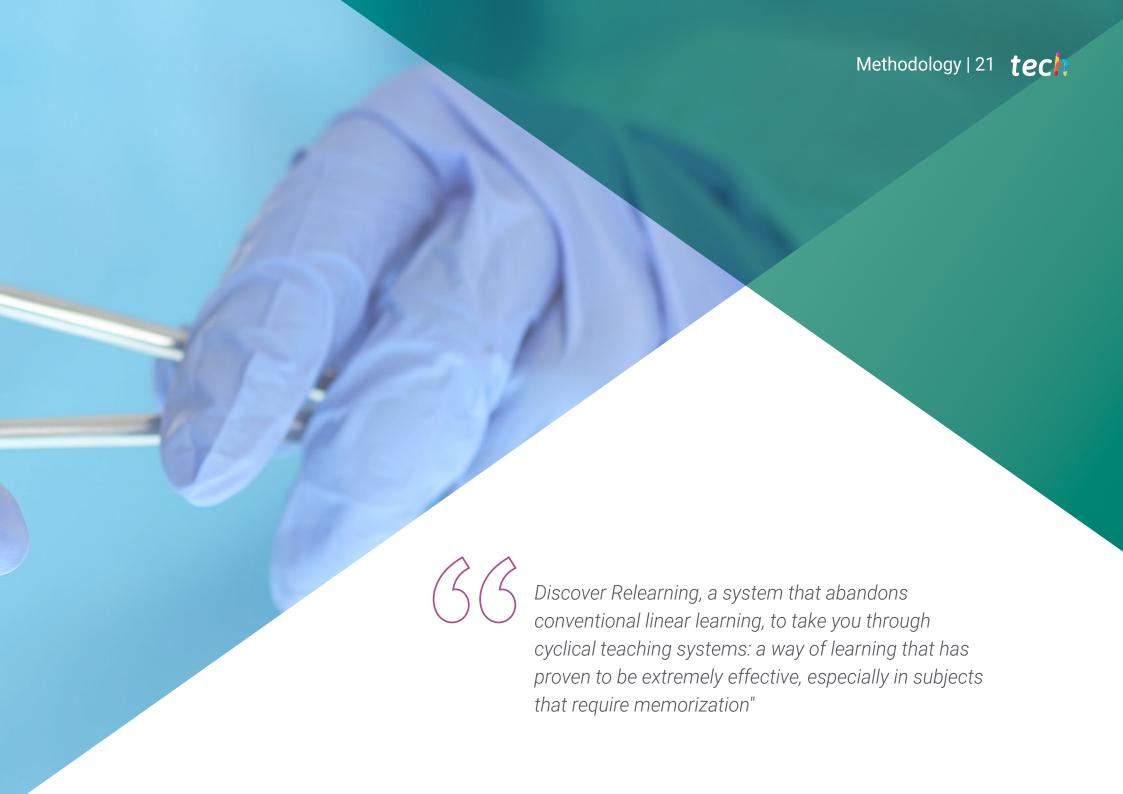


You will be able to incorporate into your daily practice the latest advances in the clinical care of the patient presenting with acute pancreatitis in pregnancy"



This academic program offers students a different way of learning. Our methodology uses a cyclical learning approach: **Relearning.**

This teaching system is used, for example, in the most prestigious medical schools in the world, and major publications such as the **New England Journal of Medicine** have considered it to be one of the most effective.

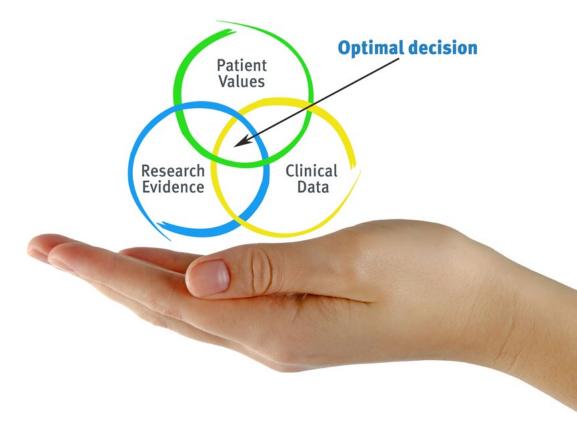


tech 22 | Methodology

At TECH Nursing School we use the Case Method

In a given situation, what should a professional do? Throughout the program, students will face multiple simulated clinical cases, based on real patients, in which they will have to do research, establish hypotheses, and ultimately resolve the situation. There is an abundance of scientific evidence on the effectiveness of the method. Nurses learn better, faster, and more sustainably over time.

With TECH, nurses can experience a learning methodology that is shaking the foundations of traditional universities around the world.



According to Dr. Gérvas, the clinical case is the annotated presentation of a patient, or group of patients, which becomes a "case", an example or model that illustrates some peculiar clinical component, either because of its teaching power or because of its uniqueness or rarity. It is essential that the case is based on current professional life, in an attempt to recreate the real conditions in professional nursing practice.



Did you know that this method was developed in 1912, at Harvard, for law students? The case method consisted of presenting students with real-life, complex situations for them to make decisions and justify their decisions on how to solve them. In 1924, Harvard adopted it as a standard teaching method"

The effectiveness of the method is justified by four fundamental achievements:

- Nurses who follow this method not only grasp concepts, but also develop their mental capacity, by evaluating real situations and applying their knowledge.
- 2. The learning process has a clear focus on practical skills that allow the nursing professional to better integrate knowledge acquisition into the hospital setting or primary care.
- 3. Ideas and concepts are understood more efficiently, given that the example situations are based on real-life.
- **4.** Students like to feel that the effort they put into their studies is worthwhile. This then translates into a greater interest in learning and more time dedicated to working on the course.





Relearning Methodology

At TECH we enhance the case method with the best 100% online teaching methodology available: Relearning.

This university is the first in the world to combine case studies with a 100% online learning system based on repetition combining a minimum of 8 different elements in each lesson, which is a real revolution compared to the simple study and analysis of cases.

The nurse will learn through real cases and by solving complex situations in simulated learning environments.

These simulations are developed using state-of-the-art software to facilitate immersive learning.



Methodology | 25 tech

At the forefront of world teaching, the Relearning method has managed to improve the overall satisfaction levels of professionals who complete their studies, with respect to the quality indicators of the best online university (Columbia University).

With this methodology we have trained more than 175,000 nurses with unprecedented success in all specialities regardless of practical workload. Our pedagogical methodology is developed in a highly competitive environment, with a university student body with a strong socioeconomic profile and an average age of 43.5 years old.

Relearning will allow you to learn with less effort and better performance, involving you more in your specialization, developing a critical mindset, defending arguments, and contrasting opinions: a direct equation to success.

In our program, learning is not a linear process, but rather a spiral (learn, unlearn, forget, and re-learn). Therefore, we combine each of these elements concentrically.

The overall score obtained by TECH's learning system is 8.01, according to the highest international standards.

This program offers the best educational material, prepared with professionals in mind:



Study Material

All teaching material is produced by the specialists who teach the course, specifically for the course, so that the teaching content is really specific and precise.

These contents are then applied to the audiovisual format, to create the TECH online working method. All this, with the latest techniques that offer high quality pieces in each and every one of the materials that are made available to the student.



Nursing Techniques and Procedures on Video

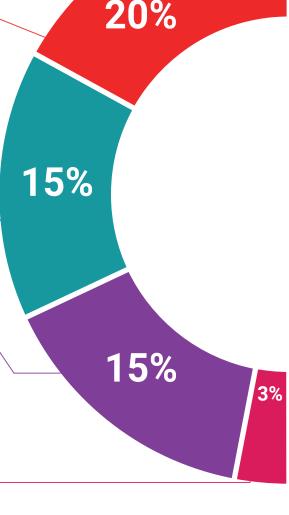
We introduce you to the latest techniques, to the latest educational advances, to the forefront of current medical techniques. All of this in direct contact with students and explained in detail so as to aid their assimilation and understanding. And best of all, you can watch them as many times as you want.



Interactive Summaries

The TECH team presents the contents attractively and dynamically in multimedia lessons that include audio, videos, images, diagrams, and concept maps in order to reinforce knowledge.

This exclusive educational system for presenting multimedia content was awarded by Microsoft as a "European Success Story".





Additional Reading

Recent articles, consensus documents and international guidelines, among others. In TECH's virtual library, students will have access to everything they need to complete their course.



Testing & Retesting

We periodically evaluate and re-evaluate students' knowledge throughout the program, through assessment and self-assessment activities and exercises, so that they can see how they are achieving their goals.



Classes

There is scientific evidence suggesting that observing third-party experts can be useful.





Quick Action Guides

TECH offers the most relevant contents of the course in the form of worksheets or quick action guides. A synthetic, practical, and effective way to help students progress in their learning.





20%

17%





tech 30 | Certificate

This Postgraduate Certificate in Update on Digestive Pathology in Pregnancy for Midwives contains the most complete and up-to-date scientific on the market.

After the student has passed the assessments, they will receive their corresponding **Postgraduate Certificate** issued by **TECH Technological University** via tracked delivery*.

The diploma issued by **TECH Technological University** will reflect the qualification obtained in the Postgraduate Certificate, and meets the requirements commonly demanded by labor exchanges, competitive examinations, and professional career evaluation committees.

Title: Postgraduate Certificate in Update on Digestive Pathology in Pregnancy for Midwives

Official No of Hours: 150 h.



June 17, 2020

^{*}Apostille Convention. In the event that the student wishes to have their paper diploma issued with an apostille, TECH EDUCATION will make the necessary arrangements to obtain it, at an additional cost.



Postgraduate Certificate

Update on Digestive Pathology in Pregnancy for Midwives

- » Modality: online
- » Duration: 6 weeks
- » Certificate: TECH Technological University
- » Dedication: 16h/week
- » Schedule: at your own pace
- » Exams: online

