



Postgraduate Certificate

Toxicological Emergencies Related to Plants, Mushrooms and Animals in Nursing

» Modality: online

» Duration: 6 weeks

» Certificate: TECH Technological University

» Dedication: 16h/week

» Schedule: at your own pace

» Exams: online

Website: www.techtitute.com/us/nursing/postgraduate-certificate/toxicological-emergencies-related-plants-mushrooms-animals-nursing

Index

 $\begin{array}{c|c} 01 & 02 \\ \hline & & Objectives \\ \hline 03 & 04 & 05 \\ \hline & & & Course \, Management & Structure \, and \, Content \\ \hline & & & p. \, 12 & \hline \end{array}$

p. 30

Certificate





tech 06 | Introduction

In the animal and plant world there are some species that are highly toxic to humans, some only if ingested and others only by simple contact. The diagnosis of this type of intoxication is affected by the lack of information provided by the patient and the lack of knowledge of health professionals regarding botany. To this, we must also attribute the existence of different local and popular names of certain species that are not usually found in science books.

For all these reasons, the program designed for emergencies related to plants, mushrooms and animals for Nursing is an excellent opportunity to update knowledge in a field of action that is becoming more and more relevant worldwide. The syllabus covers different aspects such as poisoning by snakes, invertebrates and marine animals, as well as a complete classification of the harmful effects of coming into contact with poisonous plants and mushrooms.

Furthermore, it is a 100% online Postgraduate Certificate that provides students with comfortable study and ease, wherever and whenever they want it. All you need is a device with internet access to take your career one step further. A modality according to the current times with all the guarantees to position the engineer in a highly demanded sector.

This Postgraduate Certificate in Toxicological Emergencies Related to Plants, Mushrooms and Animals in Nursing contains the most complete and up-to-date scientific program on the market. The most important features of the include:

- The development of clinical cases presented by Toxicology experts
- The graphic, schematic, and practical contents with which they are created provide scientific and practical information on the disciplines that are essential for professional practice
- Practical exercises where self-assessment can be used to improve learning
- · Clinical and diagnostic imaging and testing iconography
- An algorithm-based interactive learning system for decision-making in the clinical situations presented throughout the course
- Its special emphasis on research methodologies in Toxicology
- Theoretical lessons, questions to the expert, debate forums on controversial topics, and individual reflection assignments
- Content that is accessible from any fixed or portable device with an Internet connection



This Postgraduate Certificate in Toxicological Emergencies Related to Plants, Mushrooms and Animals will help you keep up to date in order to provide personalized attention to your patients"



Increase your confidence in decisionmaking by updating your knowledge through this Postgraduate Certificate"

The program's teaching staff includes professionals from the sector who contribute their work experience to this educational program, as well as renowned specialists from leading societies and prestigious universities.

Its multimedia content, developed with the latest educational technology, will provide the professional with situated and contextual learning, i.e., a simulated environment that will provide an immersive education programmed to learn in real situations.

The design of this program focuses on Problem-Based Learning, by means of which the professional must try to solve the different professional practice situations that are presented throughout the academic course. For this purpose, the student will be assisted by an innovative interactive video system created by renowned experts.

Take the opportunity to learn about the latest advances in this field and apply it to your daily practice.

An excellent opportunity to learn everything you need to know about plant and animal poisoning emergencies with a 100% online program.







tech 10 | Objectives



General Objectives

- Define the basic and general principles of care for the severely poisoned patient
- Identify the main toxics available in our environment
- Describe the main signs and symptoms related to severe acute poisoning and its organ involvement
- Implement mechanisms to protect the severely poisoned patients and those around them
- Detect complications related to the related toxicant or to the patient's health status
- Explain the process of care, diagnosis and treatment of the severely poisoned patient in all its dimensions





Specific Objectives

- Describe the possible serious poisonings caused by marine animals and their treatment
- Identify and classify poisonous mushrooms and their possible antidotes
- Describe the possible serious poisonings caused by arthropods, arachnids, tarantulas, scorpions, ants, hymenoptera, butterflies, termites, beetles, etc., and their treatment
- Identify and classify plants with poisonous potential and their possible antidotes
- Describe the possible serious poisonings caused by snakes and their treatment



Take the step to get up to date on the latest developments in Toxicological Emergencies Related to Plants, Mushrooms and Animals"







tech 14 | Course Management

Management



Dr. Cesáreo Álvarez Rodríguez

- Coordinator of the Toxicology Working Group of SEMES Galicia
- Scientific Secretary of the Galician Society of Emergency Medicine (SEMES Galicia)
- Vice-Secretary for Training of the Spanish Society of Emergency Medicine (SEMES)
- Scientific Committee of the XXI Conference on Glycinic Toxicology and XI Conference on Toxicovigilance
- President of the Scientific Committee of the XXV Congress of the Spanish Society of Emergency Medicine (SEMES)
- Emergency Physician. Head of the Emergency Unit of Verín Hospital
- Degree in Medicine and Surgery from the University of Santiago de Compostela with a Bachelor's Degree in Medicine and Surgery
- Research Sufficiency by the University of Salamanca
- PhD in Medicine and Surgery from the Autonomous University of Madrid
- Director of Doctoral Thesis in the area of Clinical Toxicology (Extraordinary Award)
- Member of the Editorial Board of the journal "Emergencias"
- Specialist in Family and Community Medicine
- University Expert in Health Promotion
- Advanced Life Support Instructor (American Heart Association Accredited)

Professors

Dr. Guillermo Burillo-Putze

- Emergency Coordinator of the University Hospital Complex of the Canary Islands
- Degree in Medicine from the University of La Laguna Doctor of Medicine from the University of La Laguna. Extraordinary Doctorate Award
- Director of 5 Doctoral Theses
- Specialist in Family and Community Medicine
- Master's Degree in Emergency Medicine
- University Expert in Toxicology by the University of Sevilla
- Instructor Advanced Hazardous Materials Life Support (AHLS), American College of Clinical Toxicology, Washington, USA
- Accepted in the European Registry of Toxicologists (EUROTOX), managed by the Spanish Association of Toxicology (AETOX)
- Associate Professor of Emergency Medicine at the Faculty of Medicine of the University of La Laguna

Dr. Angel Ascensiano Bajo Bajo

- Hospital Emergency Physician at the University Health Care Complex of Salamanca
- Degree in Medicine and Surgery from the University of Salamanca
- Specialist in Family and Community Medicine
- Doctor of Medicine from the Miguel Hernández University with Extraordinary Doctorate Award)
- Certified in Emergency Medicine by the Spanish Society of Emergency Medicine (SEMES)

Mr. Carnero Fernandez, César Antonio

- Deputy Inspector of National Police
- TEDAX-NRBQ Specialist in the TEDAX-NRBQ Unit of the National Police
- Teacher in TEDAX-NRBQ for national agencies and Security Forces and Corps

Ms. Patricia Giralde Martínez

- Prehospital Emergency Physician in the Galician 061 Health Emergency Service
- Professional experience in Hospital Emergency Medicine at Montecelo Hospital
- Degree in Medicine and Surgery from the University of Santiago de Compostela
- Specialist in Family and Community Medicine
- Master's Degree in Urgencies, Emergencies and Catastrophes by CEU San Pablo University
- Professor in the "Postgraduate Diploma in Emergencies and Emergencies" course at the School of Health Sciences of the Complutense University of Madrid

Dr. Iria Miguéns Blanco

- Hospital Emergency Physician at the Gregorio Marañón General University Hospital in Madrid
- Professional experience in Pre-Hospital Emergency Medicine in the Emergency Service of the Community of Madrid-SUMMA
- Degree in Medicine and Surgery from the University of Santiago de Compostela
- Specialist in Family and Community Medicine
- Master's Degree in Emergency Medicine from the Complutense University of Madrid
- Master's Degree in Teaching and Digital Competencies in Health Sciences by CEU Cardenal Herrera

tech 16 | Course Management

Dr. Plácido Mayan Conesa

- Graduate in Medicine and Surgery from the Universidad de Navarra
- Specialist in Family and Community Medicine
- Diploma of Advanced Studies from the from of A Coruña
- Emergency Physician at the University Hospital Complex of A Coruña
- Reviewer of Emergencias magazine
- Advanced Life Support Teacher

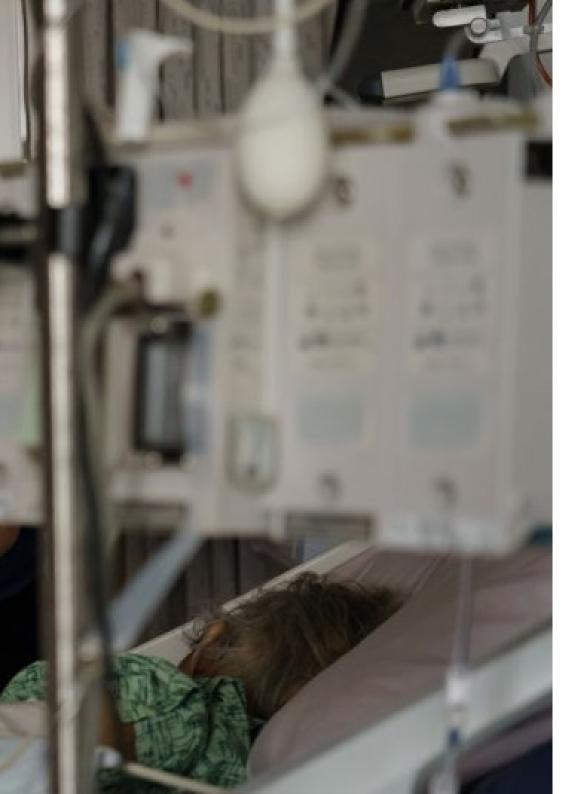
Dr. María Teresa Maza Vera

- Degree in Medicine and Surgery in the University of Zaragoza
- Member of the Toxicology Working Group of SEMES Galicia
- Hospital Emergency Physician at the Álvaro Cunqueiro Hospital in Vigo
- Specialist in Family and Community Medicine
- Diploma of Advanced Studies in Health Sciences from the University of Vigo
- Coordinator of the Scientific Committee XXIV Autonomous Congress SEMES Galicia

Mr. José María Rodríguez Domínguez

- National Police Officer
- TEDAX-NRBQ Specialist in the TEDAX-NRBQ Unit of the National Police
- TEDAX-NRBQ teacher for national and international organizations
- Degree in Biology from the University of Santiago de Compostela





Course Management | 17 tech

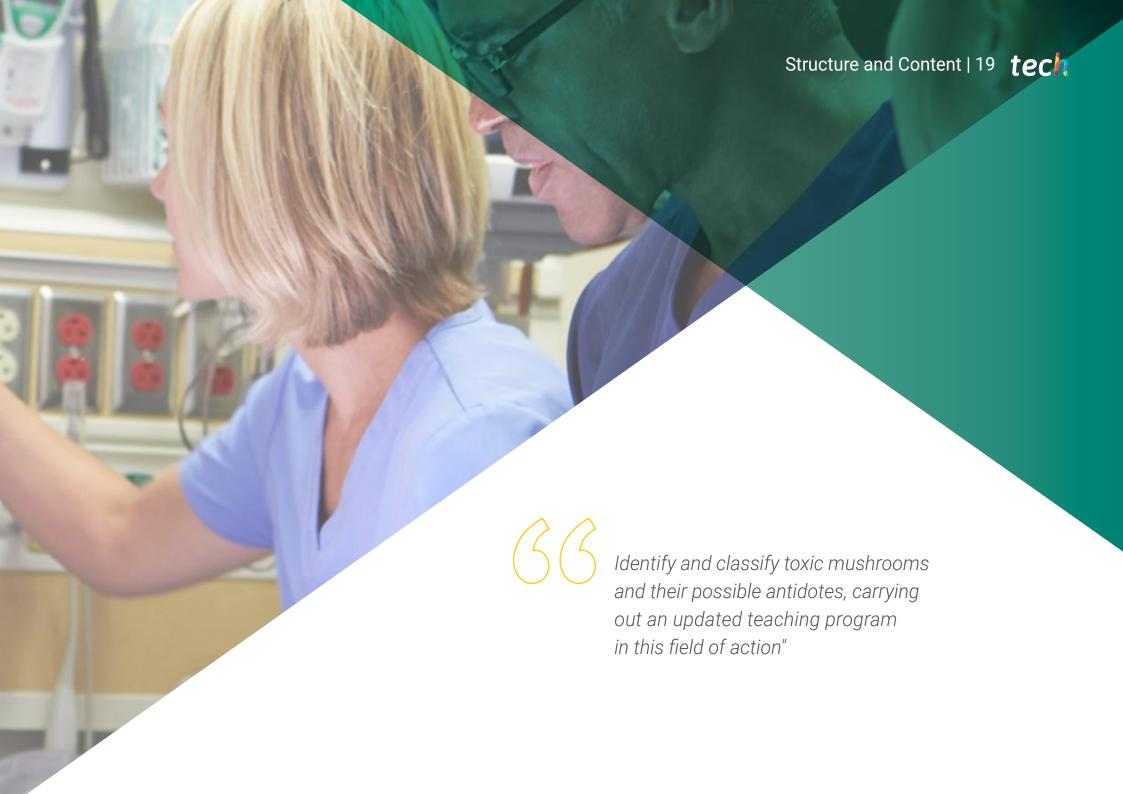
Dr. María del Mar Suárez Gago

- Specialist in Internal Medicine
- Member of the Toxicology Working Group of SEMES Galicia
- Degree in Medicine and Surgery University of the Basque Country
- Assistant Physician of the Emergency Department of the Verín Hospital
- Professional experience in out-of-hospital emergency medicine in Portugal
- VMER (Medical Emergency and Resuscitation Vehicle) accreditation of the Training Center of the National Institute of Medical Emergencies of Oporto (INEM)



Our teaching team will provide you with all their knowledge so that you are up to date with the latest information on the subject"






tech 20 | Structure and Content

Module 1. Poisoning from Natural Agents: Plants, Mushrooms and Animals

- 1.1. Plant Poisoning
 - 1.1.1. Classification According to Target Organ, Apparatus or System
 - 1.1.1.1. Gastrointestinal
 - 1.1.1.2. Cardiovascular
 - 1.1.1.3. Central Nervous System
 - 1.1.1.4. Others
 - 1.1.2. Conclusions and Key Points
- 1.2. Mushroom Poisoning
 - 1.2.1. Epidemiology of Mushroom Poisoning
 - 1.2.2. Pathophysiology
 - 1.2.3. The Clinical History as a Fundamental Element for Diagnosis
 - 1.2.4. Classification According to the Latency Period of Onset of Clinical Manifestations and Clinical Syndromes
 - 1.2.4.1. Short latency syndromes
 - 1.2.4.1.1. Acute Mushroom Gastroenteritis (Gastroenteritic, Resinoid or Lividian Syndrome)
 - 1.2.4.1.2. Intolerance Syndrome
 - 1.2.4.1.3. Delirium Syndrome (Mycoatropinic or Anticholinergic)
 - 1.2.4.1.4. Muscarinic Syndrome (Mycocholinergic or Sweat Syndrome)
 - 1.2.4.1.5. Hallucinatory Syndrome (Psychotropic or Narcotic)
 - 1.2.4.1.6. Nitritoid Syndrome (Coprinic or Antabus Effect Syndrome)
 - 1.2.4.1.7. Hemolytic Syndrome
 - 1.2.4.2 Long-Latency Syndromes
 - 1.2.4.2.1. Giromitrile Syndrome (Ogiromitrile)
 - 1.2.4.2.2. Orellanic Syndrome (Cortinaric or Nephrotoxic)
 - 1.2.4.2.3. Phalloid, Hepatotoxic or Cyclopeptide Syndrome
 - 1.2.4.2.3.1. Etiology
 - 1.2.4.2.3.2. Pathophysiology and Toxicokinetics
 - 1.2.4.2.3.3. Clinical Symptoms
 - 1.2.4.2.3.4. Diagnosis
 - 1.2.4.2.3.5. Treatment
 - 1.2.4.2.3.6. Prognosis



1.2.4.3 New Syndromes

1.2.4.3.1. Proximal Syndrome

1.2.4.3.2. Erythromelalgia or Achromelalgia

1.2.4.3.3. Rhabdomyolysis

1.2.4.3.4. Hemorrhagic Syndrome (or Szechwan's Syndrome)

1.2.4.3.5. Neurotoxic Poisoning

1.2.4.3.6. Encephalopathy

1.2.4.4 Conclusions and Key Points

1.3. Animal Poisoning: Snakes

1.3.1. Preliminary

1.3.1.1 Introduction

1.3.1.2 Index

1.3.1.3 Objectives

1.3.2. Epidemiology of Snake Bites

1.3.3. Classification of Snakes

1.3.4. Differences between Vipers and Snakes

1.3.5. The Poison Apparatus of Snakes

1.3.6. The Effect of Snake Venoms on Humans

1.3.7. Clinical Symptoms

1.3.7.1 Clinical Syndromes

1.3.7.1.1. Neurological Syndrome

1.3.7.1.2. Hemotoxic-Cytotoxic Syndrome

1.3.7.1.3. Cardiotoxic and Myotoxic Syndromes

1.3.7.1.4. Hypersensitivity Syndromes

1.3.7.2 Clinical Grading of the Intensity of the Poisoning

1.3.8. Treatment

1.3.8.1. Symptoms

1.3.8.2. Specific

1.3.9. Conclusions and Key Points

1.4. Animal Bites: Mammals

1.4.1. Preliminary

1.4.1.1. Introduction

1.4.1.2. Index

1.4.1.3. Objectives

1.4.2. Epidemiological Aspects

1.4.3. Clinical-Diagnostic Aspects

1.4.4. Therapeutic Aspects

1.4.4.1. Initial Management

1.4.4.2. Surgical Management: Suture

1.4.4.3. Antibiotic Prophylaxis

1.4.4.4. Tetanus Prophylaxis

1.4.4.5. Rabies Prophylaxis

1.4.4.6. Antiviral Prophylaxis: Anti-Hepatitis B and Anti-HIV

1.4.5. Conclusions and Key Points

1.5. Marine Animals

1.5.1. Fish Poisoning

1.5.1.1. Stonefish

1.5.1.2. Viperfish

1.5.1.3. Stingray

1.5.2. Food Poisoning from Fish and Shellfish

1.5.2.1. Paralytic Shellfish Poisoning

1.5.2.2. Scombroidosis. Histamine Poisoning

1.5.2.3. Pufferfish Poisoning

1.5.3. Coelenterate Poisoning

1.5.3.1. Jellyfish Stings

1.5.3.2. Physalia Physalis or the Portuguese Man o' War Sting

1.5.3.3. Treatment

1.5.4. Conclusions and Key Points

1.6. Invertebrates

1.6.1. Preliminary

1.6.1.1. Introduction

1.6.1.2. Index

1.6.1.3. Objectives

1.6.2. Insects: Wasps, Bees and Bumblebees

1.6.3. Arachnids

1.6.3.1. Spiders

1.6.3.2. Scorpions

1633 Ticks

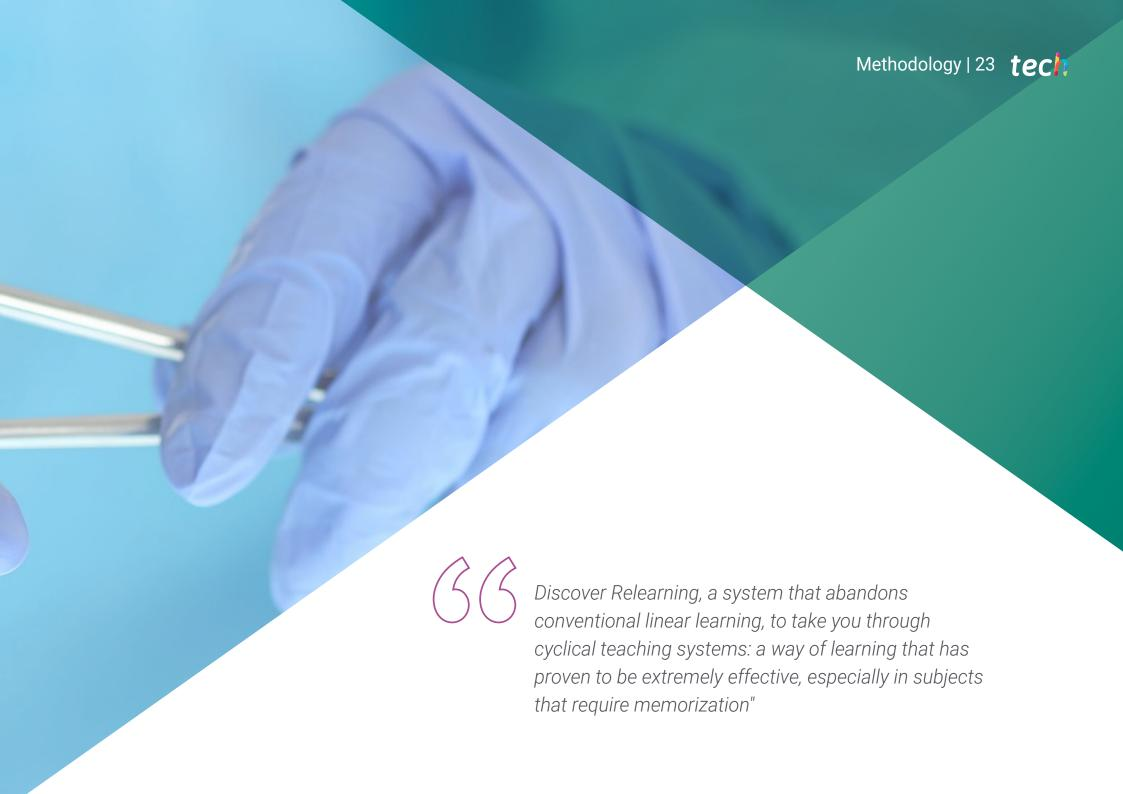
1.6.4. Conclusions and Key Points

1.6.5. Conclusions and Key Points



This academic program offers students a different way of learning. Our methodology uses a cyclical learning approach: **Relearning.**

This teaching system is used, for example, in the most prestigious medical schools in the world, and major publications such as the **New England Journal of Medicine** have considered it to be one of the most effective.

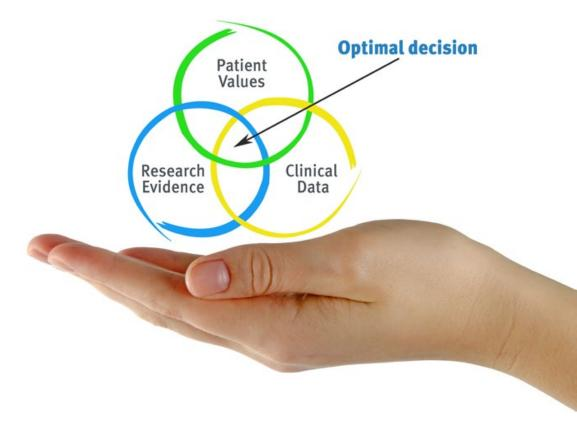


tech 24 | Methodology

At TECH Nursing School we use the Case Method

In a given situation, what should a professional do? Throughout the program, students will face multiple simulated clinical cases, based on real patients, in which they will have to do research, establish hypotheses, and ultimately resolve the situation. There is an abundance of scientific evidence on the effectiveness of the method. Nurses learn better, faster, and more sustainably over time.

With TECH, nurses can experience a learning methodology that is shaking the foundations of traditional universities around the world.



According to Dr. Gérvas, the clinical case is the annotated presentation of a patient, or group of patients, which becomes a "case", an example or model that illustrates some peculiar clinical component, either because of its teaching power or because of its uniqueness or rarity. It is essential that the case is based on current professional life, in an attempt to recreate the real conditions in professional nursing practice.



Did you know that this method was developed in 1912, at Harvard, for law students? The case method consisted of presenting students with real-life, complex situations for them to make decisions and justify their decisions on how to solve them. In 1924, Harvard adopted it as a standard teaching method"

The effectiveness of the method is justified by four fundamental achievements:

- Nurses who follow this method not only grasp concepts, but also develop their mental capacity, by evaluating real situations and applying their knowledge.
- 2. The learning process has a clear focus on practical skills that allow the nursing professional to better integrate knowledge acquisition into the hospital setting or primary care.
- 3. Ideas and concepts are understood more efficiently, given that the example situations are based on real-life.
- **4.** Students like to feel that the effort they put into their studies is worthwhile. This then translates into a greater interest in learning and more time dedicated to working on the course.





Relearning Methodology

At TECH we enhance the case method with the best 100% online teaching methodology available: Relearning.

This university is the first in the world to combine case studies with a 100% online learning system based on repetition combining a minimum of 8 different elements in each lesson, which is a real revolution compared to the simple study and analysis of cases.

The nurse will learn through real cases and by solving complex situations in simulated learning environments.

These simulations are developed using state-of-the-art software to facilitate immersive learning.



Methodology | 27 tech

At the forefront of world teaching, the Relearning method has managed to improve the overall satisfaction levels of professionals who complete their studies, with respect to the quality indicators of the best online university (Columbia University).

With this methodology we have trained more than 175,000 nurses with unprecedented success in all specialities regardless of practical workload. Our pedagogical methodology is developed in a highly competitive environment, with a university student body with a strong socioeconomic profile and an average age of 43.5 years old.

Relearning will allow you to learn with less effort and better performance, involving you more in your specialization, developing a critical mindset, defending arguments, and contrasting opinions: a direct equation to success.

In our program, learning is not a linear process, but rather a spiral (learn, unlearn, forget, and re-learn). Therefore, we combine each of these elements concentrically.

The overall score obtained by TECH's learning system is 8.01, according to the highest international standards.

This program offers the best educational material, prepared with professionals in mind:



Study Material

All teaching material is produced by the specialists who teach the course, specifically for the course, so that the teaching content is really specific and precise.

These contents are then applied to the audiovisual format, to create the TECH online working method. All this, with the latest techniques that offer high quality pieces in each and every one of the materials that are made available to the student.



Nursing Techniques and Procedures on Video

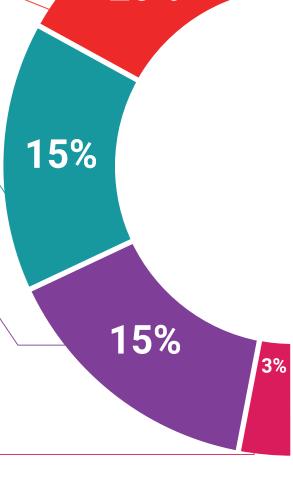
We introduce you to the latest techniques, to the latest educational advances, to the forefront of current medical techniques. All of this in direct contact with students and explained in detail so as to aid their assimilation and understanding. And best of all, you can watch them as many times as you want.



Interactive Summaries

The TECH team presents the contents attractively and dynamically in multimedia lessons that include audio, videos, images, diagrams, and concept maps in order to reinforce knowledge.

This exclusive educational system for presenting multimedia content was awarded by Microsoft as a "European Success Story".





Additional Reading

Recent articles, consensus documents and international guidelines, among others. In TECH's virtual library, students will have access to everything they need to complete their course.



Testing & Retesting

We periodically evaluate and re-evaluate students' knowledge throughout the program, through assessment and self-assessment activities and exercises, so that they can see how they are achieving their goals.



Classes

There is scientific evidence suggesting that observing third-party experts can be useful.

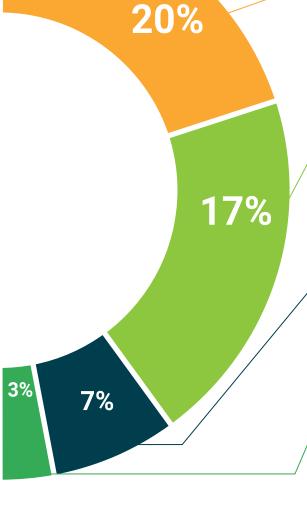
Learning from an Expert strengthens knowledge and memory, and generates confidence in future difficult decisions.



Quick Action Guides

TECH offers the most relevant contents of the course in the form of worksheets or quick action guides. A synthetic, practical, and effective way to help students progress in their learning.









tech 32 | Certificate

This Postgraduate Certificate in Toxicological Emergencies Related to Plants, Mushrooms and Animals in Nursing contains the most complete and up-to-date scientific program on the market.

After the student has passed the assessments, they will receive their corresponding **Postgraduate Certificate** issued by **TECH Technological University** via tracked delivery*.

The diploma issued by **TECH Technological University** will reflect the qualification obtained in the Postgraduate Certificate, and meets the requirements commonly demanded by labor exchanges, competitive examinations and professional career evaluation committees.

Title: Postgraduate Certificate in Toxicological Emergencies Related to Plants, Mushrooms and Animals in Nursing

Official N° of Hours: 125 h.



^{*}Apostille Convention. In the event that the student wishes to have their paper diploma issued with an apostille, TECH EDUCATION will make the necessary arrangements to obtain it, at an additional cost.

health
guarantee

technological
university

Postgraduate Certificate

Toxicological Emergencies Related to Plants, Mushrooms and Animals in Nursing

- » Modality: online
- » Duration: 6 weeks
- » Certificate: TECH Technological University
- » Dedication: 16h/week
- » Schedule: at your own pace
- » Exams: online

