



Pregnancy with Hematologic and Cardiac Pathology, New Protocols for Midwives

» Modality: online

» Duration: 6 weeks

» Certificate: TECH Technological University

» Dedication: 16h/week

» Schedule: at your own pace

» Exams: online

Website: www.techtitute.com/in/nursing/postgraduate-certificate/pregnancy-hematologic-cardiac-pathology-new-protocols-widwives

# Index

> 06 Certificate





### tech 06 | Introduction

Among the main pathologies that a health professional may encounter in a pregnant patient are gestational anemia, coagulation problems, thrombopenia or cardiac changes during this process.

A casuistry whose results have improved notably due to the numerous scientific evidence that has led to the improvement of the protocols for the detection of this type of patients. It is therefore necessary that midwives are aware of the latest additions to the methods of work and action that affect their daily professional performance. For this reason, this university program allows the graduate to delve into the pregnant patient with hematologic and cardiac pathology.

An intensive program of 150 teaching hours, which will generate a complete upgrade on the approach and handling of the patient with anemia, alloimmune neonatal thrombopenia, with Von Willebrand disease or valvulopathies. In addition, thanks to the video summaries, multimedia pills or specialized readings, it will be possible to delve into arrhythmias in pregnancy or congenital cardiac pathologies.

An academic itinerary designed to respond to the real needs of healthcare professionals who are looking for a flexible and convenient program to bring them fully up at date with the latest developments in their field. Graduates who take this program only need an electronic device with an internet connection to access the syllabus hosted on the virtual platform. This way, without the need for attendance or scheduled classes, they will be able to self-manage their study time and make their daily work and personal responsibilities compatible.

The professional is therefore faced with an excellent opportunity for upgrading that only TECH, the largest digital university in the world, can offer.

This Postgraduate Certificate Pregnancy with Hematologic and Cardiac Pathology, New Protocols for Midwives contains the most complete and up-to-date scientific program on the market. The most important features include:

- The development of practical cases presented by experts in Obstetrics
- The graphic, schematic, and practical contents with which they are created, provide scientific and practical information on the disciplines that are essential for professional practice
- Practical exercises where self-assessment can be used to improve learning
- Its special emphasis on innovative methodologies
- Theoretical lessons, questions to the expert, debate forums on controversial topics, and individual reflection assignments
- Content that is accessible from any fixed or portable device with an Internet connection





This Postgraduate Certificate allows you to delve into the most recent treatments used in patients with thromboembolic disease during pregnancy" In only 6 weeks you will be able to obtain the upgrade you are looking for in the handling of the patient with cardiac pathology in gestation.

Numerous additional material is available to expand the latest information on the diagnosis of alloimmune neonatal thrombopenia.

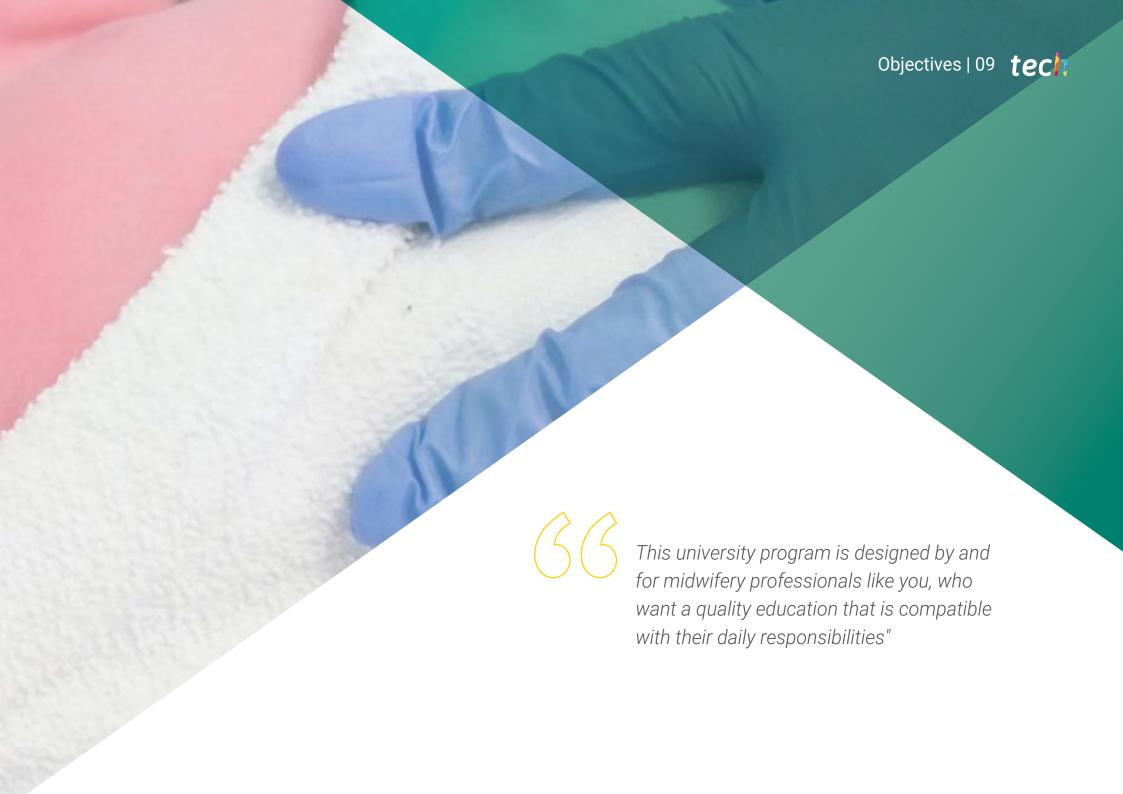
The program's teaching staff includes professionals from sector who contribute their work experience to this educational program, as well as renowned specialists from leading societies and prestigious universities.

Its multimedia content, developed with the latest educational technology, will provide the professional with situated and contextual learning, i.e., a simulated environment that will provide an immersion education programmed to learn in real situations.

The design of this program focuses on Problem-Based Learning, by means of which the professional must try to solve the different professional practice situations that are presented throughout the academic course. For this purpose, the student will be assisted by an innovative interactive video system created by renowned experts.







### tech 10 | Objectives



### **General Objectives**

- Understand the different forms of gestational anemia, including its etiopathogenesis, fetal impact and the types of anemias (microcytic, normocytic and macrocytic), as well as the treatment and prophylaxis options for them
- Become familiar with thrombocytopenias during pregnancy, such as essential
  thrombopenia of pregnancy, idiopathic thrombocytopenic purpura and alloimmune
  neonatal thrombopenia, and learn about their diagnosis, obstetric management and
  therapeutic management for both the mother and the newborn
- Learn about coagulation diseases, such as Von Willebrand's disease and hemophilia A and B, and understand their definitions, epidemiology, inheritance patterns, and considerations during delivery
- Learn about varicose syndrome, including its concept, pathophysiology, clinic and diagnosis, as well as specific aspects such as hemorrhoids and vulvar varices
- Understand perinatal hemolytic disease, including Rh isoimmunization and ABO isoimmunization, and to understand its pathophysiology and implications in gestation





### **Specific Objectives**

- Learn the treatment of the main hematologic pathologies that occur frequently during pregnancy, such as gestational anemia and thrombopenias
- Deepen in an exhaustive way in perinatal hemolytic disease, which was a cause of death until a few years ago due to its lack of knowledge
- Discuss the main controversies of cardiac pathologies in pregnancy, as some of them may contraindicate pregnancy



You will get to know the most recent scientific evidence used for the management of pregnant patients with cardiac transplantation"







### tech 14 | Course Management

#### Management



#### Ms. Hernando Orejudo, Isabel

- Nurse specialized in Obstetrics and Gynecology
- Midwife. San Carlos Clinical Hospital
- Outpatient Nurse. La Paz University Hospital
- University Diploma in Nursing. Autonomous University of Madrid

#### **Professors**

#### Ms. Hernández Lachehab, Sonia

- Nurse of the Rural Attention Service in Madrid
- Midwife at the San Carlos Clinical University Hospital in Madrid
- Primary Care Nurse in SERMAS
- Diploma in Nursing from the University of Alcala
- Nursing in Outpatient Emergencies
- Specialist in Obstetrics and Gynecology / Midwife by the Teaching Unit of Madrid
- University Expert in Processes of Nursing Interventions for Pediatric Patients in Risk Situations

#### Ms. De la Torre Arandilla, Ana

- Midwives in the Obstetrics Service of the University Hospital Puerta de Hierro
- Midwife in Hospital in San Carlos Clinical Hospital
- Specialist Obstetric-Gynecological the Puerta De Hierro University Hospital
- Lecturer at the CTO Academy
- Member of the research team of the doctoral thesis "Clinical application of nursing science, present reality or pending task?" at the La Paz University Hospital
- University Diploma in Nursing from the Autonomous University of Madrid





#### D. Márquez Espinar, Gumersindo

- Midwife in Hospital in San Carlos Clinical Hospital, Madrid
- Professor at the Pontificia University of Salamanca.
- Degree in Nursing
- Degree in Podiatry
- Master's Degree in Care Research

#### Ms. De Miguel González, María José

- Nurse at the Obstetrics and gynaecology Ophthalmology Unit at the San Carlos Clinical Hospital.
- Assistant Nurse at the San Carlos Clinical Hospital.
- Graduate Nurse from the University of Salamanca.



Make the most of this opportunity to learn about the latest advances in this field in order to apply it to your daily practice"





### tech 18 | Structure and Content

#### **Module 1.** Pregnant with Hematological and Cardiac Problems

1.1. Gesta	ional Anemia
------------	--------------

- 1.1.1. Concept
- 1.1.2. Etiopathogenesis and the Effect on the Fetus
- 1.1.3. Types of Anemias
  - 1.1.3.1. Microcytic Anemia
  - 1.1.3.2. Normocytic Anemia
  - 1.1.3.3. Macrocytic Anemia
- 1.1.4. Treatment and Prophylaxis
- 1.1.5. Other Forms of Anemia
  - 1.1.5.1. Faciform or Sickle Cell Anemia
  - 1.1.5.2. Thalassemia

#### 1.2. Thrombocytopenia

- 1.2.1. Essential Trombopenia in Pegnancy
  - 1.2.1.1. Causes and Incidence
  - 1.2.1.2. Diagnosis
  - 1.2.1.3. Obstetric Behavior
- 1.2.2. Idiopathic Thrombocytopenic Purpura
  - 1.2.2.1. Causes and Incidence
  - 1.2.2.2. Diagnosis
  - 1.2.2.3. Obstetric Behavior
- 1.2.3. Alloimmune Neonatal Thrombopenia
  - 1.2.3.1. Causes and Incidence
  - 1.2.3.2. Diagnosis
  - 1.2.3.3. Obstetric Behavior
- 1.2.4. Thrombopenia Associated with Hypertensive States of Pregnancy
- 1.2.5. Therapeutic Management of Thrombopenias in Pregnancy
- 1.2.6. Therapeutic Management of the Newborn of a Mother with Thrombopenia



- 1.3. Coagulation Problems
  - 1.3.1. Von Willebrand Disease
    - 1.3.1.1. Definition and Epidemiology
    - 1.3.1.2. Considerations in Childbirth
  - 1.3.2. Hemophilia
    - 1.3.2.1. Definition and Epidemiology
    - 1.3.2.2. Types
      - 1.3.2.2.1. Hemophilia A
      - 1.3.2.2.2. Hemophilia B
    - 1.3.2.3. Chromosomal Inheritance Patterns of Hemophilia
    - 1.3.2.4. Considerations in Childbirth
- 1.4. Varicose Syndrome
  - 1.4.1. Definition and Pathophysiology
  - 1.4.2. Clinical Symptoms
  - 1.4.3. Diagnosis
  - 1.4.4. Hemorrhoids
  - 1.4.5. Vulvar Varicose Veins
- 1.5. Perinatal Hemolytic Disease
  - 1.5.1. Concept
  - 1.5.2. Pathophysiology
  - 1.5.3. Rh Isoimmunization
  - 1.5.4. ABO Isoimmunization
- 1.6. Thromboembolic Disease in Pregnancy and Puerperium: Deep vein Thrombosis and Pulmonary Thromboembolism
  - 1.6.1. Aetiopathogenesis and Risk Factors
  - 1.6.2. Treatment
- 1.7. Gestational Heart Disease. Cardiac Exploration in Pregnancy
  - 1.7.1. Cardiac Modification in Pregnancy
  - 1.7.2. Epidemiology of Cardiac Pathology in Pregnancy
  - 1.7.3. Risk Classification of Gestational heart Disease
  - 1.7.4. Preconception Counseling for Pregnant Women with Heart Disease
  - 1.7.5. Situations that Hinder Gestation
  - 1.7.6. Management and Choice of Delivery Method

- 1.8. Pregnant Women with Valvular Heart Disease
  - 1.8.1. Mitral Senosis
  - 1.8.2. Aortic Stenosis
  - 1.8.3. Mitral Insufficiency
  - 1.8.4. Aortic Insufficiency
  - 1.8.5. Tricuspid insufficiency
  - 1.8.6. Valve Prosthesis
- 1.9. Arrhythmias in Pregnancy
  - 1.9.1. Paroxysmal Supraventricular Tachycardia
  - 1.9.2. Atrial Fibrillation
  - 1.9.3. Ventricular Arrhythmias
  - 1.9.4. Bradyarrhythmias
- 1.10. Pregnant patient with Congenital Cardiac Pathology
  - 1.10.1. Tetralogy of Fallot
  - 1.10.2. Coarctation of Aorta
  - 1.10.3. Marfan Syndrome
  - 1.10.4. Single Ventricle
  - 1.10.5. Fontan
  - 1.10.6. Pregnant patient with Cardiac Transplants

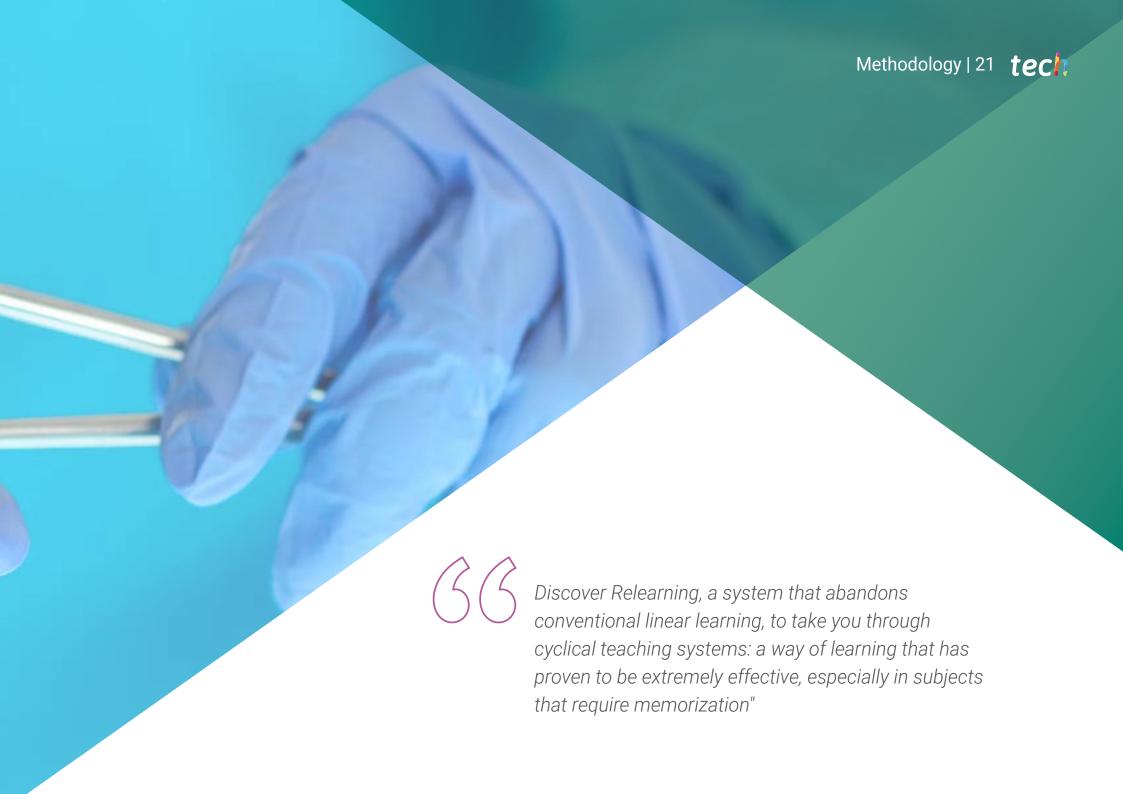


In-depth study of congenital cardiac pathologies: Tetralogy of Fallot, Marfan Syndrome or Single Ventricle and its affectation in the pregnant patient"



This academic program offers students a different way of learning. Our methodology uses a cyclical learning approach: **Relearning.** 

This teaching system is used, for example, in the most prestigious medical schools in the world, and major publications such as the **New England Journal of Medicine** have considered it to be one of the most effective.

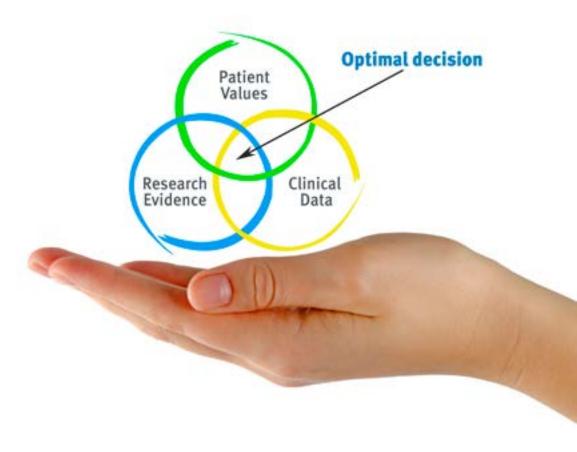




#### At TECH Nursing School we use the Case Method

In a given situation, what should a professional do? Throughout the program, students will face multiple simulated clinical cases, based on real patients, in which they will have to do research, establish hypotheses, and ultimately resolve the situation. There is an abundance of scientific evidence on the effectiveness of the method. Nurses learn better, faster, and more sustainably over time.

With TECH, nurses can experience a learning methodology that is shaking the foundations of traditional universities around the world.



According to Dr. Gérvas, the clinical case is the annotated presentation of a patient, or group of patients, which becomes a "case", an example or model that illustrates some peculiar clinical component, either because of its teaching power or because of its uniqueness or rarity. It is essential that the case is based on current professional life, in an attempt to recreate the real conditions in professional nursing practice.



Did you know that this method was developed in 1912, at Harvard, for law students? The case method consisted of presenting students with real-life, complex situations for them to make decisions and justify their decisions on how to solve them. In 1924, Harvard adopted it as a standard teaching method"

#### The effectiveness of the method is justified by four fundamental achievements:

- Nurses who follow this method not only grasp concepts, but also develop their mental capacity, by evaluating real situations and applying their knowledge.
- 2. The learning process has a clear focus on practical skills that allow the nursing professional to better integrate knowledge acquisition into the hospital setting or primary care.
- 3. Ideas and concepts are understood more efficiently, given that the example situations are based on real-life.
- **4.** Students like to feel that the effort they put into their studies is worthwhile. This then translates into a greater interest in learning and more time dedicated to working on the course.





### Relearning Methodology

At TECH we enhance the case method with the best 100% online teaching methodology available: Relearning.

This university is the first in the world to combine case studies with a 100% online learning system based on repetition combining a minimum of 8 different elements in each lesson, which is a real revolution compared to the simple study and analysis of cases.

The nurse will learn through real cases and by solving complex situations in simulated learning environments.

These simulations are developed using state-of-the-art software to facilitate immersive learning.





### Methodology | 25 tech

At the forefront of world teaching, the Relearning method has managed to improve the overall satisfaction levels of professionals who complete their studies, with respect to the quality indicators of the best online university (Columbia University).

With this methodology we have trained more than 175,000 nurses with unprecedented success in all specialities regardless of practical workload. Our pedagogical methodology is developed in a highly competitive environment, with a university student body with a strong socioeconomic profile and an average age of 43.5 years old.

Relearning will allow you to learn with less effort and better performance, involving you more in your specialization, developing a critical mindset, defending arguments, and contrasting opinions: a direct equation to success.

In our program, learning is not a linear process, but rather a spiral (learn, unlearn, forget, and re-learn). Therefore, we combine each of these elements concentrically.

The overall score obtained by TECH's learning system is 8.01, according to the highest international standards.

This program offers the best educational material, prepared with professionals in mind:



#### **Study Material**

All teaching material is produced by the specialists who teach the course, specifically for the course, so that the teaching content is really specific and precise.

These contents are then applied to the audiovisual format, to create the TECH online working method. All this, with the latest techniques that offer high quality pieces in each and every one of the materials that are made available to the student.



#### **Nursing Techniques and Procedures on Video**

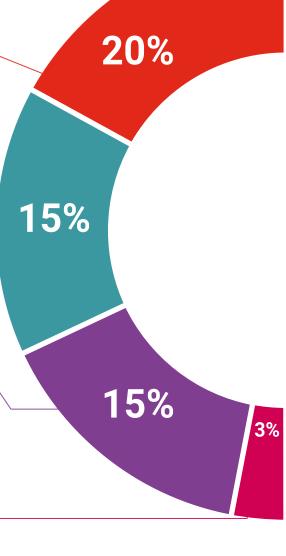
We introduce you to the latest techniques, to the latest educational advances, to the forefront of current medical techniques. All of this in direct contact with students and explained in detail so as to aid their assimilation and understanding. And best of all, you can watch them as many times as you want.



#### **Interactive Summaries**

The TECH team presents the contents attractively and dynamically in multimedia lessons that include audio, videos, images, diagrams, and concept maps in order to reinforce knowledge.

This exclusive educational system for presenting multimedia content was awarded by Microsoft as a "European Success Story".





#### **Additional Reading**

Recent articles, consensus documents and international guidelines, among others. In TECH's virtual library, students will have access to everything they need to complete their course.



**Testing & Retesting** 

We periodically evaluate and re-evaluate students' knowledge throughout the program, through assessment and self-assessment activities and exercises, so that they can see how they are achieving their goals.



#### Classes

There is scientific evidence suggesting that observing third-party experts can be useful.

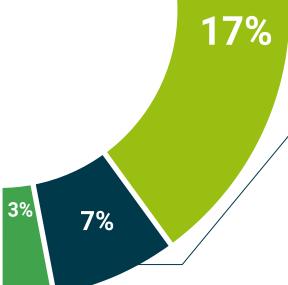
Learning from an Expert strengthens knowledge and memory, and generates confidence in future difficult decisions.



#### **Quick Action Guides**

TECH offers the most relevant contents of the course in the form of worksheets or quick action guides. A synthetic, practical, and effective way to help students progress in their learning.





20%





### tech 30 | Certificate

This Postgraduate Certificate Pregnancy with Hematologic and Cardiac Pathology, New Protocols for Midwives contains the most complete and up-to-date scientific program on the market.

After the student has passed the assessments, they will receive their corresponding **Postgraduate Certificate** issued by **TECH Technological University** via tracked delivery\*.

The certificate issued by **TECH Technological University** will reflect the qualification obtained in the **Postgraduate Certificate**, and meets the requirements commonly demanded by labor exchanges, competitive examinations, and professional career evaluation committees.

Title: Postgraduate Certificate Pregnancy with Hematologic and Cardiac Pathology, New Protocols for Midwives

Official No. of Hours: 150 hours.



#### **POSTGRADUATE CERTIFICATE**

in

#### Pregnancy with Hematologic and Cardiac Pathology, New Protocols for Midwives

This is a qualification awarded by this University, equivalent to 150 hours, with a start date of dd/mm/yyyy and an end date of dd/mm/yyyy.

TECH is a Private Institution of Higher Education recognized by the Ministry of Public Education as of June 28, 2018.

June 17, 2020

Tere Guevara Navarro

\_\_\_\_

ue TECH Code: AFWORD23S techtitute.com/c

<sup>\*</sup>Apostille Convention. In the event that the student wishes to have their paper certificate issued with an apostille, TECH EDUCATION will make the necessary arrangements to obtain it, at an additional cost.

health confidence people
leducation information tutors
guarantee accreditation teaching
institutions technology learning



## Postgraduate Certificate

Pregnancy with Hematologic and Cardiac Pathology, New Protocols for Midwives

- » Modality: online
- » Duration: 6 weeks
- » Certificate: TECH Technological University
- » Dedication: 16h/week
- » Schedule: at your own pace
- » Exams: online

