



Obstetric Emergencies During Dilation Phase for Nursing

» Modality: online

» Duration: 6 weeks

» Certificate: TECH Technological University

» Dedication: 16h/week

» Schedule: at your own pace

» Exams: online

Website: www.techtitute.com/us/nursing/postgraduate-certificate/obstetric-emergencies-during-dilation-phase-nursing

Index

> 06 Certificate

> > p. 28





tech 06 | Introduction

During the birthing process, the well-being of both the fetus and the mother is paramount and must be addressed with up-to-date monitoring based on the most current criteria. Advances in pharmacology and non-pharmacological pain relief treatments during labor allow nurses to better address this issue, so they must be prepared for the most pressing complications of the dilation phase of labor.

The teaching team responsible for developing all the content of this program has focused on providing both the latest scientific postulates and their own practical insight, developed over many years of experience. With this combination, nurses gain access to a didactic material that even serves as a great reference after completing the program, as it contains numerous videos in detail and real clinical cases that contextualize all the topics covered.

The format of the program is completely online, as face-to-face classes and predetermined schedules have been eliminated. Nurses have the freedom to access and take on the course load at their convenience, adapting it to their own pace of life. This Postgraduate Certificate in Obstetric Emergencies During Dilation Phase for Nursing contains the most complete and up-to-date scientific program on the market. The most important features include:

- The development of practical cases presented by experts in Obstetric and Neonatal Emergencies
- The examination of practical cases presented by experts in Obstetric and Neonatal Emergencies
- The graphic, schematic, and practical contents with which they are created, provide scientific and practical information on the disciplines that are essential for professional practice
- Practical exercises where the self-assessment process can be carried out to improve learning
- Its special emphasis on innovative methodologies
- Theoretical lessons, questions for experts, discussion forums on controversial issues and individual reflection work
- Content that is accessible from any fixed or portable device with an Internet connection



All the didactic material has been elahorated by a teaching team elaborated by a teaching team committed to the maximum in your professional update"

Introduction | 07 tech



In-depth study of the methods for monitoring fetal well-being in use in the most prestigious clinical settings, including both external and internal monitoring"

The program's teaching staff includes professionals from the sector who contribute their work experience to this educational program, as well as renowned specialists from leading societies and prestigious universities.

The multimedia content, developed with the latest educational technology, will provide the professional with situated and contextual learning, i.e., a simulated environment that will provide immersive education programmed to learn in real situations.

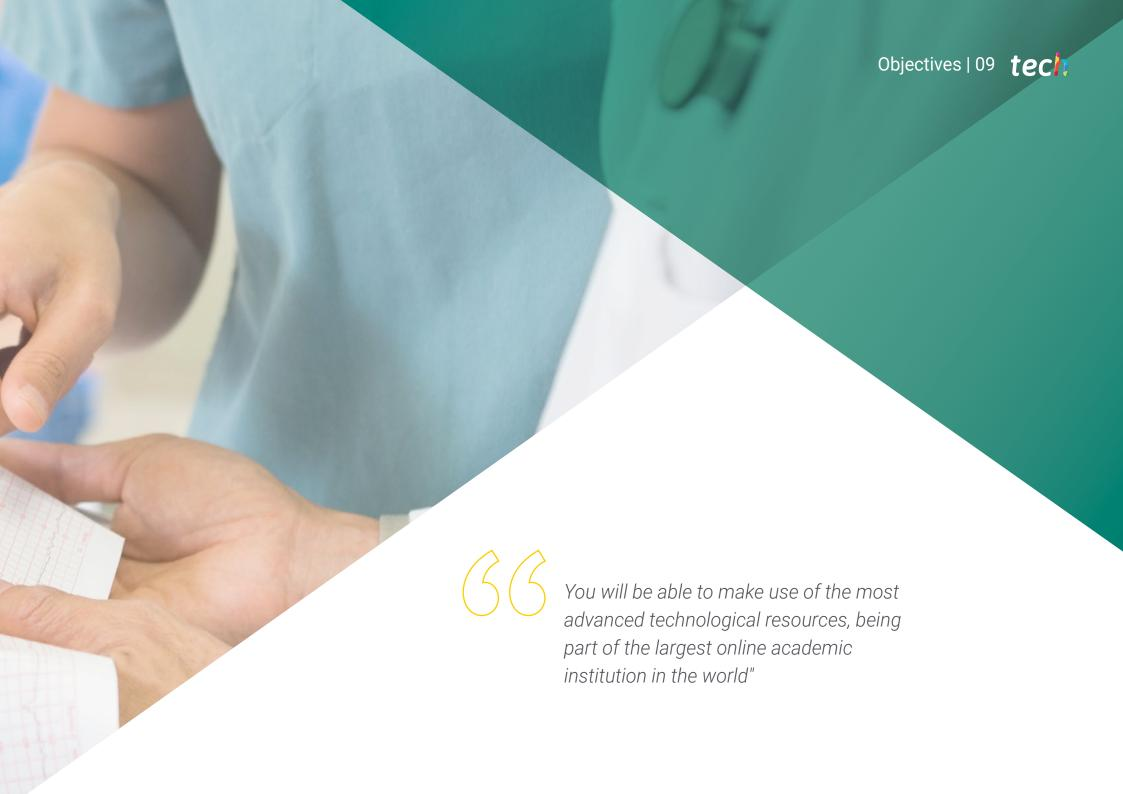
This program is designed around Problem-Based Learning, whereby the professional must try to solve the different professional practice situations that arise during the academic year For this purpose, the students will be assisted by an innovative interactive video system created by renowned and experienced experts.

You will have the freedom to access the virtual classroom whenever you want, as it is available 24 hours a day from any device with an Internet connection.

All the didactic material has been elaborated by a teaching team committed to the maximum in your professional update.







tech 10 | Objectives



General Objectives

- Detect the different obstetric emergencies during pregnancy, delivery and postpartum as early as possible in order to apply the latest treatments and achieve a satisfactory obstetric outcome, thereby reducing maternal-fetal morbidity and mortality
- Be able to provide specialist care for each urgent obstetric pathology
- Acquire skills for emergency neonatal care when the obstetric pathology involves mother and fetus







Specific Objectives

- Recognize and initiate early management of urgent situations that may occur during the dilation phase of labor
- Identify and know how to perform the obstetric maneuvers indicated to solve each urgent situation during the dilation phase of labor
- Demonstrate midwifery skills to deal with these situations



The high quality of the didactic material, including detailed videos and real clinical cases, will exceed your best expectations"







tech 14 | Course Management

Management



Ms. Fernández López-Mingo, Raquel Desirée

- Midwife at Gregorio Marañón General University Hospital and San Rafael Hospital
- Midwife at the Cerro Almodovar Health Center in Madrid
- Graduate in Nursing at the Complutense University of Madrid
- EIR of Obstetrics and Gynecology, Gregorio Marañón General University Hospital
- Professional Master's Degree in from Integration in Care and Clinical Problem Solving in Nursing, University of Alcalá de Henares



Ms. Muñoz Serrano, María del Carmen

- Midwife at the University del Sureste Hospital, in Arganda del Rey, and the HLA Moncloa Hospital in Madrid
- Midwife in the Infanta Sofía Hospital in in San Sebastián de los Reyes
- Degree in Nursing from the University of Granada
- EIR Anesthesiology Gynecology, Gregorio Marañón General University Hospital
- Professional Master's Degree in from Integration in Care and Clinical Problem Solving in Nursing, University of Alcalá de Henares
- Postgraduate Diploma in Gynecologic, Obstetric and Neonatal Emergencies at the Catholic University of Avila

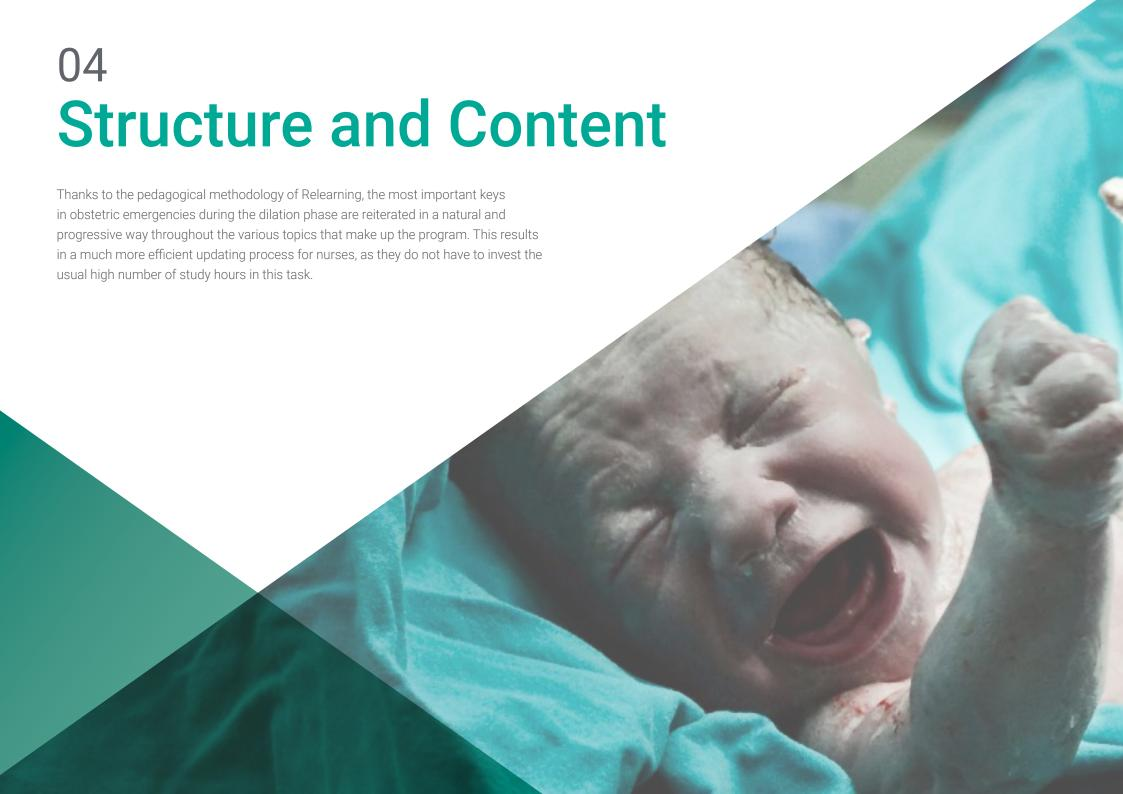


Course Management | 15 tech

Professors

Mr. García Jerez, Pablo

- Specialist Nurse in Obstetrics and Gynecology at the Infanta Cristina University Hospital and HLA Moncloa University Hospital
- Specialist Nurse at the Infanta Sofia University Hospital, La Riera Health Center and Germans Trias i Pujol University Hospital
- General nurse at Puerta de Hierro University Hospital, San Rafael Hospital, Avenida de Aragón Health Center and Ramón y Cajal University Hospital
- Graduate in Nursing from the Pontifical University of Comillas
- Postgraduate Diploma in Gynecologic, Obstetric and Neonatal Emergencies for Midwives at the Catholic University of Avila

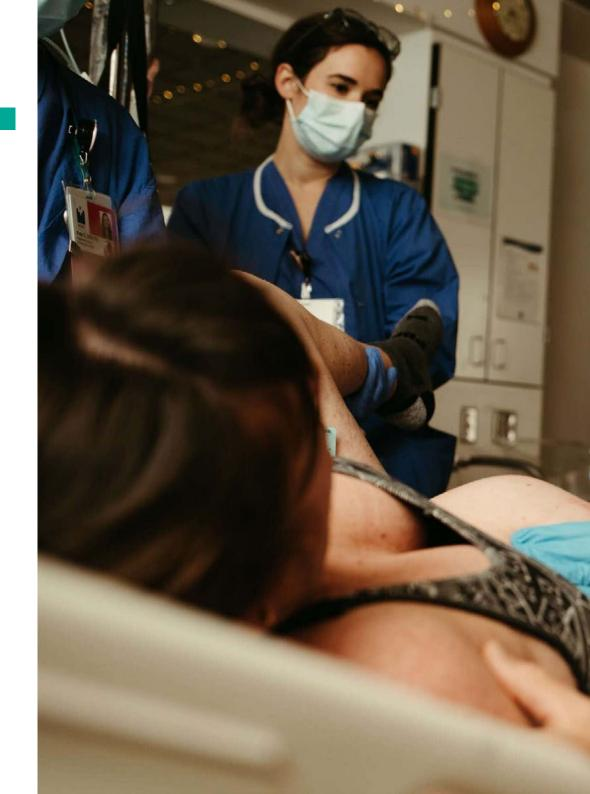




tech 18 | Structure and Content

Module 1. Obstetric Emergencies during Labor: Dilation Phase

- 1.1. Labor and Delivery
 - 1.1.1. Prodromes of Labor
 - 1.1.2. Delivery
 - 1.1.3. Stages in the Birth Process
 - 1.1.4. Admission Criteria
- 1.2. Analgesia During the Dilatation Period
 - 1.2.1. Non-Pharmacological Pain Relief Methods
 - 1.2.2. Pharmacological Pain Relief Methods
 - 1.2.3. Complications
- 1.3. Methods of Monitoring Fetal Well-Being
 - 1.3.1. External Fetal Monitoring
 - 1.3.2. Internal Fetal Monitoring
 - 1.3.3. Basic Parameters for the Interpretation of Cardiotocographic Recordings
- 1.4. Risk of Loss of Fetal Well-Being
 - 1.4.1. Pathology Parameters for the Interpretation of Cardiotocographic Recordings
 - 1.4.2. Interpretation of the Register according to Different Agencies
 - 1.4.3. Other Complementary Tests
 - 1.4.4. Intrauterine Fetal Resuscitation
- 1.5. Dystocia During Childbirth Maternal Causes Dynamic Dystocia
 - 1.5.1. Dynamic Dystocia
 - 1.5.2. Diagnosis of Non-Progression of Labor
- 1.6. Birth Canal Dystocia
 - 1.6.1. Soft Canal Dystocia
 - 1.6.2. Boned Canal Dystocia
 - 1.6.3. Positioning During Delivery Fetal Descent





Structure and Content | 19 tech

- Labor Dystocias: Ovarian Causes
 - 1.7.1. Umbilical Cord Knots
 - 1.7.2. Umbilical Cord Circulars
 - 1.7.3. Umbilical Cord Prolapse
- Labor Dystocias: Ovarian Causes
 - 1.8.1. Types of Podalic Presentation
 - 1.8.2. Vaginal Breech Delivery
 - 1.8.3. Complications
- Labor Dystocias: Other Presentations
 - 1.9.1. Anomalous Presentations: Face, Forehead, Chin
 - 1.9.2. Anomalous Presentations: Oblique and Transverse Situations
 - 1.9.3. Compound Presentations
- 1.10. Amniotic Fluid Embolism
 - 1.10.1. Etiology and Risk Factors
 - 1.10.2. Diagnosis
 - 1.10.3. Performance

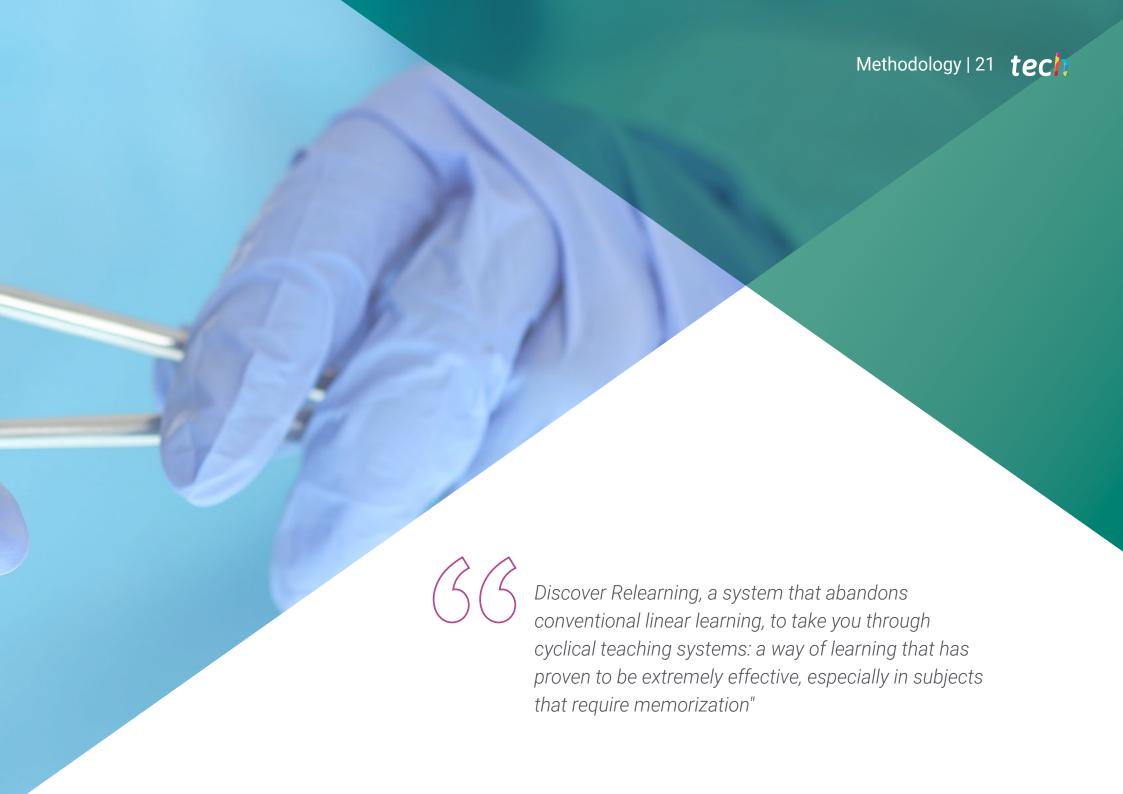


You decide how to distribute the entire teaching load, downloading all the teaching load, downloading all the content to consult it later on your tablet, smartphone or computer of choice"



This academic program offers students a different way of learning. Our methodology uses a cyclical learning approach: **Relearning.**

This teaching system is used, for example, in the most prestigious medical schools in the world, and major publications such as the **New England Journal of Medicine** have considered it to be one of the most effective.

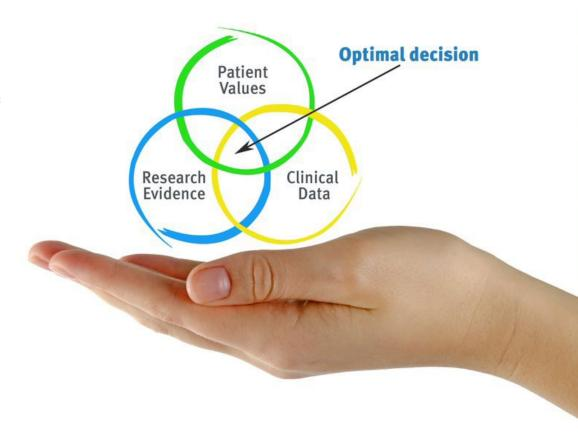


tech 22 | Methodology

At TECH Nursing School we use the Case Method

In a given situation, what should a professional do? Throughout the program, students will face multiple simulated clinical cases, based on real patients, in which they will have to do research, establish hypotheses, and ultimately resolve the situation. There is an abundance of scientific evidence on the effectiveness of the method. Nurses learn better, faster, and more sustainably over time.

With TECH, nurses can experience a learning methodology that is shaking the foundations of traditional universities around the world.



According to Dr. Gérvas, the clinical case is the annotated presentation of a patient, or group of patients, which becomes a "case", an example or model that illustrates some peculiar clinical component, either because of its teaching power or because of its uniqueness or rarity. It is essential that the case is based on current professional life, in an attempt to recreate the real conditions in professional nursing practice.



Did you know that this method was developed in 1912, at Harvard, for law students? The case method consisted of presenting students with real-life, complex situations for them to make decisions and justify their decisions on how to solve them. In 1924, Harvard adopted it as a standard teaching method"

The effectiveness of the method is justified by four fundamental achievements:

- Nurses who follow this method not only grasp concepts, but also develop their mental capacity, by evaluating real situations and applying their knowledge.
- 2. The learning process has a clear focus on practical skills that allow the nursing professional to better integrate knowledge acquisition into the hospital setting or primary care.
- 3. Ideas and concepts are understood more efficiently, given that the example situations are based on real-life.
- 4. Students like to feel that the effort they put into their studies is worthwhile. This then translates into a greater interest in learning and more time dedicated to working on the course.





Relearning Methodology

At TECH we enhance the case method with the best 100% online teaching methodology available: Relearning.

This university is the first in the world to combine case studies with a 100% online learning system based on repetition combining a minimum of 8 different elements in each lesson, which is a real revolution compared to the simple study and analysis of cases.

The nurse will learn through real cases and by solving complex situations in simulated learning environments.

These simulations are developed using state-of-the-art software to facilitate immersive learning.



Methodology | 25 tech

At the forefront of world teaching, the Relearning method has managed to improve the overall satisfaction levels of professionals who complete their studies, with respect to the quality indicators of the best online university (Columbia University).

With this methodology we have trained more than 175,000 nurses with unprecedented success in all specialities regardless of practical workload. Our pedagogical methodology is developed in a highly competitive environment, with a university student body with a strong socioeconomic profile and an average age of 43.5 years old.

Relearning will allow you to learn with less effort and better performance, involving you more in your specialization, developing a critical mindset, defending arguments, and contrasting opinions: a direct equation to success.

In our program, learning is not a linear process, but rather a spiral (learn, unlearn, forget, and re-learn). Therefore, we combine each of these elements concentrically.

The overall score obtained by TECH's learning system is 8.01, according to the highest international standards.

This program offers the best educational material, prepared with professionals in mind:



Study Material

All teaching material is produced by the specialists who teach the course, specifically for the course, so that the teaching content is really specific and precise.

These contents are then applied to the audiovisual format, to create the TECH online working method. All this, with the latest techniques that offer high quality pieces in each and every one of the materials that are made available to the student.



Nursing Techniques and Procedures on Video

We introduce you to the latest techniques, to the latest educational advances, to the forefront of current medical techniques. All of this in direct contact with students and explained in detail so as to aid their assimilation and understanding. And best of all, you can watch them as many times as you want.



Interactive Summaries

The TECH team presents the contents attractively and dynamically in multimedia lessons that include audio, videos, images, diagrams, and concept maps in order to reinforce knowledge.

This exclusive educational system for presenting multimedia content was awarded by Microsoft as a "European Success Story".





Additional Reading

Recent articles, consensus documents and international guidelines, among others. In TECH's virtual library, students will have access to everything they need to complete their course.



Testing & Retesting

We periodically evaluate and re-evaluate students' knowledge throughout the program, through assessment and self-assessment activities and exercises, so that they can see how they are achieving their goals.



Classes

There is scientific evidence suggesting that observing third-party experts can be useful.

Learning from an Expert strengthens knowledge and memory, and generates confidence in future difficult decisions.



Quick Action Guides

TECH offers the most relevant contents of the course in the form of worksheets or quick action guides. A synthetic, practical, and effective way to help students progress in their learning.





20%

17%





tech 30 | Certificate

This **Postgraduate Certificate in Obstetric Emergencies During Dilation Phase for Nursing** contains the most complete and up-to-date scientific on the market.

After the student has passed the assessments, they will receive their corresponding **Postgraduate Certificate** issued by **TECH Technological University** via tracked delivery*.

The diploma issued by **TECH Technological University** will reflect the qualification obtained in the Postgraduate Certificate, and meets the requirements commonly demanded by labor exchanges, competitive examinations, and professional career evaluation committees.

Title: Postgraduate Certificate in Obstetric Emergencies During Dilation Phase for Nursing

Official N° of Hours: 150 h.



^{*}Apostille Convention. In the event that the student wishes to have their paper diploma issued with an apostille, TECH EDUCATION will make the necessary arrangements to obtain it, at an additional cost.

technological university



Postgraduate Certificate Obstetric Emergencies **During Dilation Phase** for Nursing

- » Modality: online
- » Duration: 6 weeks
- » Certificate: TECH Technological University
- » Dedication: 16h/week
- » Schedule: at your own pace
- » Exams: online

