



Professional Master's Degree Rehabilitation Medicine in Acquired Brain Injury Management

» Modality: online

» Duration: 12 months

» Certificate: TECH Technological University

» Dedication: 16h/week

» Schedule: at your own pace

» Exams: online

We bsite: www.techtitute.com/us/medicine/professional-master-degree/master-rehabilitation-medicine-acquired-brain-injury-management

Index

01		02			
Introduction		Objectives			
	p. 4		p. 8		
03		04		05	
Skills		Course Management		Structure and Content	
	p. 14		p. 18		p. 26
		06		07	
		Methodology		Certificate	
			p. 32		p. 40



The increase in the incidence of Acquired Brain Injury (ABI), especially stroke, and its survival make Neurorehabilitation and, therefore, an indispensable element of Rehabilitation Medicine, since stroke is, for example, one of the leading causes of disability in the world today. This, coupled with the public's awareness of the need for specialized professionals, is leading to an increase in the demand for rehabilitation physicians who are able to understand the functioning of the nervous system after an injury and to get the most out of it in order to minimize the after-effects of the injury.



tech 06 | Introduction

This is a time of great advances in the field of neuroscience, as well as rehabilitative medicine as a science, which forces specialists to have to update their knowledge both about the functioning of the nervous system, as well as how to assess and therapeutically approach a person with ABI, since each injury is different and will manifest itself in a different way in each patient.

This Professional Master's Degree in Rehabilitation Medicine in ABI Management aims to be a compendium of the evidence and the most up-to-date scientific knowledge about the nervous system and its rehabilitation when it is injured. As a result, it is a Professional Master's Degree capable of specializing the rehabilitation physician who has never dealt with people with ABI and, nevertheless, is interested in having a professional future with this type of patients.

Likewise, the professional who is already a neurological rehabilitation physician, whether or not dealing with ABI, will find a space to update their knowledge and reach superspecialization in this group of patients.

On the other hand, by understanding so much information about neuroscience and functionality, it can be a useful tool for the physiotherapist whose patient is not specifically one suffering from an ABI or a neurological pathology, but who nevertheless needs to know the ins and outs of the nervous system to better understand and address the injury or therapeutic need of the patient.

In this Professional Master's Degree, a space has also been reserved to talk about ABI in pediatric age, since it represents an even greater challenge for the rehabilitation physician due to the specific characteristics of the nervous system and the organism according to the neurodevelopment acquired and to be acquired depending on the age at which the injury occurs.

This Professional Master's Degree in Rehabilitation Medicine in Acquired Brain Injury Management contains the most complete and up-to-date scientific program on the market. The most important features include:

- The development of more than 75 practical case studies presented by experts in Rehabilitation Medicine in Acquired Brain Injury Management
- The graphic, schematic, and practical contents with which they are created provide scientific and practical information on the disciplines that are essential for professional practice
- New developments on the role of the Rehabilitation Physician
- Contains practical exercises where the self-evaluation process can be carried out to improve learning
- Algorithm-based interactive learning system for decision-making in the situations that are presented to the student
- Special emphasis on evidence-based Rehabilitation Medicine and research methodologies in Rehabilitation Medicine in Acquired Brain Injury Management
- Theoretical lessons, questions to the expert, debate forums on controversial topics, and individual reflection assignments
- Content that is accessible from any fixed or portable device with an Internet connection



Update your knowledge through the Professional Master's Degree in Rehabilitation Medicine in Acquired Brain Injury Management"



This Professional Master's Degree may be the best investment you can make when selecting a refresher program, for two reasons: in addition to updating your knowledge in Rehabilitation Medicine in Acquired Brain Injury Management, you will obtain a certificate endorsed by TECH Technological University"

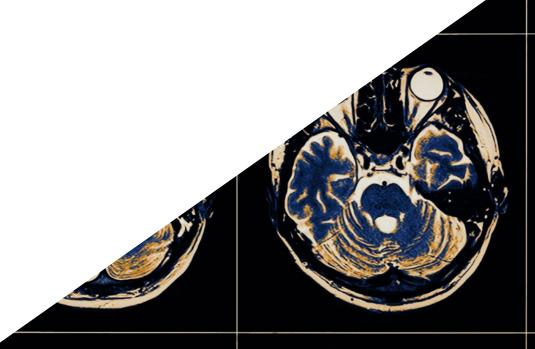
It includes in its teaching staff professionals belonging to the field of Rehabilitation Medicine in Acquired Brain Injury Management, who bring to this program their work experience, in addition to recognized specialists belonging to leading scientific societies.

Its multimedia content, developed with the latest educational technology, will allow the professional a situated and contextual learning, that is, a simulated environment that will provide an immersive learning programmed to prepare in real situations.

The design of this program focuses on Problem-Based Learning, by means of which the Rehabilitation Physician must try to solve the different professional practice situations that arise throughout the course. For this purpose, the Rehabilitation Physician will be assisted by an innovative interactive video system created by renowned experts in the field of Rehabilitation Medicine in Acquired Brain Injury Management who have extensive teaching experience.

This Professional Master's Degree offers education in simulated environments, which provides an immersive learning experience designed to prepare for reallife situations.

It includes clinical cases to bring the program as close as possible to the reality of medical care.







tech 10 | Objectives



General Objectives

- Promote the specialization of the Rehabilitation Physician in the field of neurological rehabilitation
- Update the knowledge of the Rehabilitation Physician in Neuroscience applied to the clinic
- Enhance clinical practice that is based on scientific evidence and clinical reasoning
- Facilitate the integral care of the neurological patient in all their complexity



Make the most of this opportunity and take the step to get up to date on the latest developments in Rehabilitation Medicine in Acquired Brain Injury Management"





Specific Objectives

Module 1. Neuroanatomy and Neurophysiology

- Get to know the structural anatomical bases of the nervous system
- Get to know the functional anatomical bases of the nervous system
- Gain up-to-date knowledge of the physiology of movement
- Analyze the neurophysiological processes of motor learning
- Revise the different theories of motor control
- Gain up-to-date knowledge in the neuroscience applied to neurological injuries

Module 2. ABI

- · Recognize what is and what is not ABI
- Gain in-depth understanding of the epidemiology of ABI
- Know the implications of ABI according to the age of the patient
- Identify different symptoms and syndromes according to the area affected by the ABI
- Learn to identify hemineglect and understand its implications for the patient and for the therapeutic approach
- Learn to recognize the pusher syndrome and gain up-to-date knowledge about it in view of its implications in the therapeutic approach
- Understand the difference between cerebellar versus basal ganglia symptomatology
- Distinguish spasticity from other tone disturbances
- Recognize apraxia and its implications for the patient and for the therapeutic approach
- Learn to identify alien hand syndrome



tech 12 | Objectives

Module 3. Assessment of a Patient with ABI

- Interpret the radiological findings in a CAT scan
- Interpret the radiological findings in MRI
- Get to know the different types of complementary radiodiagnostic tests
- · Learn to carry out a complete neurological examination
- Plan the therapeutic approach according to the findings of the neurological examination and the Rehabilitation Physician
- Learn examination techniques for the differential diagnosis of the different neurological signs and symptoms
- Gain knowledge about the pathological reflexes and identify them
- Conduct a review of assessment scales and tests
- Learn how to write Rehabilitation Medicine reports
- Learn to interpret medical reports or reports from other specialists in order to extract the relevant information

Module 4. Multidisciplinary Intervention in ABI

- Know the different methods and concepts used by neurological rehabilitation physicians
- Perform a review of the scientific evidence of the different methods, concepts and therapeutic tools
- Gain knowledge about the therapeutic tools of other professionals from the clinical team
- Get to know the expertise of other professionals on the clinical team to refer patients when necessary
- Review the most useful orthoses and support products for patients with ABI
- Learn to identify communication disorders in order to refer them to the competent professional and contemplate them in the patient's overall condition
- Learn to identify swallowing disorders in order to refer them to the competent professional and contemplate them in the overall condition of the patient

- Know the different cognitive domains
- Recognize the implication of the different cognitive domains injured or intact in movement impairment and what implication they have in the medical approach
- Learn to identify behavioral disorders secondary to ABI in order to refer them to the competent professional and contemplate them in the overall condition of the patient
- Take into account the emotional state of the patient and the family and how it affects the approach and rehabilitation

Module 5. Complications in Patients with ABI

- Revise the most frequent complication of patients with ABI to prevent them or alleviate them
- · Learn to identify pain and how to approach it
- Identify the factors which provoke shoulder pain, how to prevent it and how to approach it once it appears
- Recognize respiratory complications and know how to approach them from the Rehabilitation Medicine point of view
- Learn to identify the signs and symptoms of complications that must be referred to other professionals

Module 6. ABI in Pediatrics

- Revise the neurodevelopment normative in order to identify the prognosis in the rehabilitation of the ABI according to the age of the patient
- Learn to assess pediatric patients for their unique and age-specific characteristics
- Know the specific approach models of pediatric rehabilitative medicine in ABI
- · Revise the skills of other professionals in the working team in the field of pediatrics
- Know the implication of the educational field in the rehabilitation of minors with ABI



Module 7. ABI in Altered States of Consciousness

- Review the neurophysiology of consciousness
- Learn to assess the grade of alteration of consciousness
- Learn to estimate a prognosis based on examination and evolution
- Identify the appearance of pain in people with altered consciousness
- Learn to program a physiotherapeutic approach protocol
- Gain knowledge about the work of the rest of the professionals in the team to carry out the program of the Rehabilitation Physician
- Carry out a review of the possible complications in at attempt to avoid them or alleviate them

Module 8. ABI in Geriatrics

- Know the characteristics specific to geriatric patients with ABI
- Revise the typical comorbidities in the elderly
- Learn to create a rehabilitation program in conjunction with the rest of the team
- Know the discharge options in order to make the best decision for the patient regarding their residence and rehabilitation
- Learn to appropraitely adjust the environment to make it as functional as possible
- Know the role of the family and legal guardians
- Carry out a review of the most used technical supports for geriatric patients with ABI

03 **Skills**

After passing the evaluations of the Professional Master's Degree in Rehabilitation Medicine in Acquired Brain Injury Management, the specialist will have acquired the necessary professional skills for a quality and up-to-date practice based on the latest scientific evidence.



tech 16 | Skills



General Skills

- Possess and understand knowledge that provides a basis or opportunity to be original in the development and/or application of ideas, often in a research context
- Apply acquired knowledge and problem-solving skills in new or unfamiliar environments within broader (or multidisciplinary) contexts related to their field of study
- Apply knowledge and face the complexity of making judgments based on incomplete
 or limited information, including reflections on the social and ethical responsibilities linked
 to the application of student knowledge and judgments
- Apply conclusions, knowledge and the ultimate rationale behind them to specialized and non-specialized audiences in a clear and unambiguous manner
- Apply learning skills that will enable them to continue studying in a largely self-directed or autonomous manner



Get the competencies of a specialist with a high-level education process created to boost your progress and your professional practice"







Specific Skills

- Gain in-depth understanding of the epidemiology of ABI
- Describe the implications of ABI according to the age of the patient
- Explain the therapeutic tools of other professionals from the clinical team
- Define the competencies of other professionals in the clinical team in order to learn how to refer to them when necessary
- Explain the different types of complementary radiodiagnostic tests
- Learn to carry out a complete neurological examination
- Plan the therapeutic approach according to the findings of the neurological examination and medical rehabilitation assessment
- Explain the work of the rest of the professionals of the team in order to carry out the therapeutic program
- Carry out a review of the possible complications in at attempt to avoid them or alleviate them
- Gain up-to-date knowledge of the physiology of movement
- Analyze the neurophysiological processes of motor learning
- Explain the characteristics specific to geriatric patients with ABI
- Revise the typical comorbidities in the elderly
- Learn to create a rehabilitation program in conjunction with the rest of the team
- Define the different methods and concepts used by Neurological Rehabilitation Physicians
- Perform a review of the scientific evidence of the different methods, concepts and therapeutic tools
- Define the different cognitive domains
- Recognize the implication of the different cognitive domains injured or intact in movement impairment and what implication they have in the medical rehabilitative approach





tech 20 | Course Management

Management



Ms. De Andrés Garrido, Berta

- Neurophysiotherapist at the Neurological Rehabilitation Center in Neurointegra
- Diploma in Physiotherapy
- Master's Degree in Neurological Physiotherapy of Adults and Children
- Master's Degree in Neurological Physiotherapy

Professors

Ms. Aguirre Moreno, Arantzazu

- Occupational Therapist at Clinica Galey and Bionika Salud
- Occupational Therapist at Bionika Salud

Mr. Abeledo, Juan Luis

- Physiotherapist. Upacesur Foundation
- Diploma in Physiotherapy
- Specialist in Hydrotherapy by the UCLM

Mr. Arévalo Mora, Óscar

- Physiotherapist at Beato Fray Leopoldo Residence(Granada)
- Physiotherapist in Maria Zayas Residency (Granada)

Ms. Aguado Caro, Patricia

- She works at the Neurointegra Neurological Rehabilitation Center
- Neuropsychologist

Ms. Arjona Vega, Maria Del Rocío

• Speech Therapist in San Juan de Dios Hospital, Seville

Ms. Bacardit Riu, Laura

- Physiotherapist. MIT
- Diploma in Physiotherapy
- Master's in Neurorehabilitation in the Guttmann Institute (UAB)
- Specialist in Neurosciences, Aquatic Therapu and Therapeutic Exercise

Dr. Bravo, Elisabeth

- University School of Nursing and Physiotherapy in Toledo University of Castilla La Mancha,
- He has been a member of the CSIC bioengineering group and did his thesis in the Sensory Motor Function group at the National Hospital of Paraplegics
- Associate PhD Professor
- Master's Degree in Study and Treatment of Pain

Mr. Crespillo, Víctor

- Psychologist
- Domus vi sad Sevilla

Ms. De la Fuente, Rebeca

- Attending Physician in the Neurology Unit of the Leon University Care Complex
- Degree in Medicine from the University of Salamanca
- Neurology Specialist in Salamanca University Hospital
- Master's Degree in Neuro-immunology from the Autonomous University Madrid

Mr. Entrena, Álvaro

- Uner Rehabilitation Clinic
- Physiotherapist

Dr. Ferrand Ferri, Patricia

- Specialist in Physical Medicine and Rehabilitation at the Hospital Universitario Virgen del Rocío
- Degree in Medicine and Surgery
- Postgraduate Diploma in Child Rehabilitation
- Field of Work: Children's Rehabilitation. Instrumented Gait Analysis

Dr. Gómez Soriano, Julio

- Head of the Research Group in Physiotherapy Toledo (GIFTO) University School of Nursing and Physiotherapy of Toledo University of Castilla La Mancha(UCLM)
- Sensory-Motor function National Hospital of Paraplegics Toledo
- Diploma in Physiotherapy
- Degree in Physical Activity and Sports Sciences from UCLM
- Master's Degree in Neurological Pathology and PhD from Rey Juan Carlos University

Ms. Hurtado de Mendoza Fernández, Alba

- Diploma in Occupational Therapy
- Master's Degree in Neuroscience
- Specialty in Cognitive Neuroscience
- Advanced training in Neurorehabilitation

Ms. Lara, Lidia

- Attending Physician in the Neurology Department of León Care Complex
- Degree in Medicine and Surgery
- Specialist Degree in Neurology

Mr. Lafuente, Ignacio

Freelance Physiotherapist

tech 22 | Course Management

Dr. Lerma Lara, Sergio

- Professor and researcher at CSEU La Salle
- Dean of the Faculty of Health Sciences. La Salle Higher Center for University Studies. UAM
- Researcher in the Biomedical Research Foundation of the Niño Jesús Children's University Hospital
- Diploma in Physiotherapy
- PhD in Physiotherapy

Mr. Lozano Lozano, Mario

- Research Professor
- Department of Physiotherapy, Faculty of Health Sciences
- University of Granada

Ms. Mena, Alba

Social Worker

Ms. Monís Rufino, Estela

- Neurophysiotherapist
- Neurointegra

Mr. Moreno Martínez, Alejandro

- Physiotherapy in Pediatrics and Early Care Dry Needling in Myofascial Pain Syndrome
- Specialist in Orthopedic Manual Therapy
- Master's Degree in Advanced Manual Physiotherapy
- Postgraduate Diploma Respiratory Physiotherapy

Mr. Montero Leyva, José Luis

Physiotherapist at Beato Fray Leopoldo Residence. Rehabilitation Coordinator

Ms. Narbona González, Natividad

- Carries out her work at the Neurological Rehabilitation Center at Neurointegra
- Neuropsychologist

Ms. Piñel Cabas, Inmaculada

- Occupational Neurotherapist
- Neurointegra

Pérez Rodríguez, Mónica

- Neuropsychologist at Neurointegra
- Psychologist
- Master's Degree in Advanced Studies of the Brain and Behavior
- · Master's Degree in General Health Psychology
- Neuropsychology Specialist

Mr. Pérez Miralles, José Antonio

- Physiotherapist in the New Option Association of Acquired Cerebral Damage Valencia
- Diploma in Physiotherapy
- Specialist in Neurological Physiotherapy

Dr. Rodríguez Sánchez, Augusto Rembrandt

- PDI at Cardenal Spínola University Center of Studies CEU
- Degree in Physical Activity and Sports Science
- PhD from the University of Seville

Mr. Rubiño Díaz, José Ángel

- Research Collaborator at the University of the Balearic Islands
- General Health Psychologist
- PhD in Neuroscience. University of the Balearic Islands
- Advanced Studies Certificate in Psychobiology
- Master's Degree in Neuroscience

Mr. Sarrias Arrabal, Esteban

• University of Seville Department of Experimental Psychology

Dr. Vázquez Sánchez, Fernando

Neurologist. Burgos University Hospital

Ms. Gallego, Belén

Occupational Therapist

Ms. Fernández Muñoz, María

Physiotherapist at Las Sabinas Residence (JCCM)

Mr. Del Barco Gavala, Alberto

- Degree in Psychology from the University of Granada
- Master's Degree in Clinical Neuropsychology from the Pablo Olavide University
- Master's Degree in Neurosciences and Behavioral Biology from the Pablo de Olavide University
- International Master's Degree Neuroscience and Biology of Behavior from the Autonomous University of Barcelona
- Specialist in Neuropsychology

Ms. Carrasco Pérez, Ana

- Synergya Physiotherapist
- Child Physiotherapy and Early Childhood Care Center (C.A.I.T.) of Dos Hermanas, Seville

Mr. Lucena Calderón, Antonio

- Medical Park Rehabilitation Clinic (Bad Feilnbach)
- Occupational Therapist

Dr. Mendoza González, Lucrecia

- · Medical Specialist in Physical Medicine and Rehabilitation
- Master's Degree in Evaluative Medicine and Medical Expertise
- Specialist Degree in Child Disability
- Expert in Child Rehabilitation
- Expert in Musculoskeletal Ultrasonography

Ms. Alba Soto, Alicia

· Neurological Physiotherapist. FISUN Physiotherapy Center

Dr. Pérez Nombela, Soraya

- Research Group in Physiotherapy Toledo (GIFTO). University of Castilla La Mancha,
- Diploma in Physiotherapy
- Master's Degree in Neurological Pathology
- Specialist in Human Gait Biomechanics, Neurorehabilitation, Robotics and Spinal Cord Injury

Ms. Abelleira, Estefanía

- Neurophysiotherapist
- Master's Degree in Neurophysiotherapy
- Basal Stimulation Training
- Bobath Training
- Perfetti Training
- Neurodynamics Training
- Social and Cultural Anthropology Studies

Ms. Agúndez Leroux, Sandra

- She works at the Neurointegra Neurological Rehabilitation Center
- Occupational Therapist

tech 24 | Course Management

Ms. Salgueiro, Carina

• Degree in Physiotherapy with specialization in the Bobath Concept in adults and initial in children

Ms. Campos, Julia

• Neurophysiotherapist in Neurodem Clinic

Ms. Moral Saiz, Beatriz

- La Salle Functional Rehabilitation Institute
- Physiotherapist. MSc

Ms. Ferreiro Pardo, Tatiana

- Physiotherapist at the Teresa Herrera Maternity Hospital in A Coruña
- Degree in Physiotherapy
- Master's Degree in Neuroscience with a major in Medical Neurobiology
- Specialist in the evaluation and treatment of adult neurological patients
- Specialist in the treatment and evaluation of pediatric patients with neurological alterations and collaboration with the virtual reality development programs for physical rehabilitation

Mr. Mariño Estelrrich, Ignacio

- Physiotherapist in Hospital Sant Joan de Déu de Martorell (Barcelona)
- Degree in Physiotherapy
- Master's Degree in Neurophysiotherapy
- Master's Degree in Direction, Management and Entrepreneurship of Health Centers and Social Services

Mr. Ruiz García, Pablo

- Physiotherapist at ADACEA Alicante
- Degree in Physiotherapy
- Master's Degree in Neurorehabilitation





Course Management | 25 tech

Mr. Díez, Óscar

- Clinical Manager in Neurem Functional Recovery S.C.P
- Physiotherapist

Ms. Amor Hernández, Paloma

- Psychologist
- Currently studying a PhD in Health Psychology from the National University of Remote Education (UNED)

Mr. Gálvez Garrido, Álvaro

Occupational Therapist. Beato Fray Leopoldo Residence

Mr. Francisco García, Antonio

- Physiotherapist at home in Motril
- Diploma in Physiotherapy from the University of Granada
- Master's Degree in Neurophysiotherapy from the Universidad Pablo de Olavide



Our teaching team will provide you with all their knowledge so that you are up to date with the latest information on the subject"





tech 28 | Structure and Content

Module 1. Neuroanatomy and Neurophysiology

- 1.1. Anatomy
 - 1.1.1. Introduction to Structural Anatomy
 - 1.1.2. Introduction to Functional Anatomy
 - 1.1.3. Spinal Cord
 - 1.1.4. Brainstem
 - 1.1.5. Frontal
 - 1.1.6. Parietal
 - 1.1.7. Temporal
 - 1.1.8. Occipital
 - 1.1.9. Cerebellum
 - 1.1.9. Gerebelluli
 - 1.1.10. Basal Ganglia
- 1.2. Physiology
 - 1.2.1. Neuroplasticity
 - 1.2.2. Muscle Tone
- 1.3. Motor Control
 - 1.3.1. Motor Behavior
 - 1.3.2. Motor Control

Module 2. ABI

- 2.1. Defining ABI
 - 2.1.1. ABI in Adults
 - 2.1.2. ABI in Childhood
 - 2.1.3. ABI in Elderly People
- 2.2. Functional Alterations
 - 2.2.1. Tone Alterations
 - 2.2.2. Hemineglect
 - 2.2.3. Pusher Syndrome
 - 2.2.4. Cerebellar Syndrome vs. Basal Ganglia Injury
 - 2.2.5. Alien Hand Syndrome
 - 2.2.6. Apraxia



Module 3. Assessment of a Patient with ABI

- 3.1. Medical History
- 3.2. Neuroimaging
 - 3.2.1. Structural
 - 3.2.2. Functional Criteria
- 3.3. Neurological Examination
 - 3.3.1. Cranial Nerves
 - 3.3.2. Pathological Reflexes
 - 3.3.3. Muscular
 - 3.3.3.1. Osteotendinous Reflexes
 - 3.3.3.2. Tone
 - 3.3.3.3 Strength
 - 3.3.4. Sensitivity
 - 3.3.4.1. Sensitivity
 - 3.3.4.2. Gnosis
 - 3.3.5. Coordination
 - 3.3.6. Balance
 - 3.3.7. March
 - 3.3.8. Manipulation
- 3.4. Neurological Assessment Scales
- 3.5. Writing the Report
 - 3.5.1. Writing a Physiotherapy Report
 - 3.5.2. Interpretation of Medical Information

Module 4. Multidisciplinary Intervention in ABI

- 4.1. Physiotherapy
 - 4.1.1. Ease of Movement
 - 4.1.2. Neurodynamics
 - 4.1.3. Mirror Therapy
 - 4.1.4. Approach in Context
 - 4.1.5. Approach Oriented to the Task

- 4.1.6. Intensive Treatment
- 4.1.7. Constraint Induced Movement Therapy
- 4.1.8. Dry Needling for Spasticity
- 4.1.9. Therapeutic Exercise
- 4.1.10. Hydrotherapy
- 4.1.11. Electrotherapy
- 4.1.12. Robotics and Virtual Reality
- 4.2. Equipment
 - 4.2.1. Work Models
 - 4.2.2. Medicine
 - 4.2.2.1. Pharmacology
 - 4.2.2.2. Botulinum toxin
 - 4.2.3. Speech Therapy
 - 4.2.3.1. Communication Disorders
 - 4.2.3.2. Swallowing Disorders
 - 4.2.4. Occupational Therapy
 - 4.2.4.1. Autonomy
 - 4.2.4.2. Occupation
 - 4.2.5. Cognitive Deficit Implications on Movement
 - 4.2.6. Neuropsychology
 - 4.2.6.1. Cognitive Domains
 - 4.2.6.2. Behavioral Disorders
 - 4.2.6.3. Psychological Care for Patients and Their Family
- 4.3. Orthopedics
 - 4.3.1. Orthotics and Support Products
 - 4.3.2. Low-Cost Material
- 4.4. Acute, Subacute and Chronic Phases in ABI
 - 4.4.1. Acute Phase
 - 4.4.2. Subacute Phase
 - 4.4.3. Chronic Phase of ABI

tech 30 | Structure and Content

Module 5. Complications in Patients with ABI

- 5.1. Pain
 - 5.1.1. Comprehensive Pain Assessment
 - 5.1.2. Painful Shoulder
 - 5.1.3. Neuropathic Pain
- 5.2. Respiratory System
 - 5.2.1. Associated Respiratory Complications
 - 5.2.2. Respiratory Physiotherapy
- 5.3. Epilepsy
 - 5.3.1. Injury Prevention
 - 5.3.2. Injury Recovery
- 5.4. Musculoskeletal Complications
 - 5.4.1. Comprehensive Assessment
 - 5.4.2. Physiotherapy Applied to These Complications
 - 5.4.3. Monitoring Injuries
- 5.5. Complications of Spinal Cord Injury
 - 5.5.1. Characteristics of Such Complications
 - 5.5.2. Physiotherapy Approach

Module 6. ABI in Pediatrics

- 6.1. Normative Neurodevelopment
 - 6.1.1. Features
 - 6.1.2. Aspects to take into account
- 6.2. Pediatric Examination in Physiotherapy
 - 6.2.1. Exploration
 - 6.2.2. Neurological Assessment Scales
- 6.3. Intervention
 - 6.3.1. Physiotherapy
 - 6.3.2. Rest of the Team
 - 6.3.2.1. Medicine
 - 6.3.2.2. Speech Therapy
 - 6.3.2.3. Occupational Therapy
 - 6.3.2.4. Neuropsychology
 - 6.3.2.5. Educational Team





Structure and Content | 31 tech

Module 7. ABI in Altered States of Consciousness

- 7.1. What is an Altered State of Consciousness?
 - 7.1.1. Arousal
 - 7.1.2. Awareness
 - 7.1.3. Neuroanatomy
 - 7.1.4. Neurophysiology
 - 7.1.5. Neuroplasticity
 - 7.1.6. Prognosis
- 7.2. Assessment
 - 7.2.1. Physical Examination
 - 7.2.2. Neurological Assessment Scales
 - 7.2.3. Pain
- 7.3. Intervention
 - 7.3.1. Physiotherapy
 - 7.3.1.1. Stimulation
 - 7.3.1.2. Movement
 - 7.3.1.3. Environment

Module 8. ABI in Geriatrics

- 8.1. Distinguishing Features of ABI in Geriatrics
 - 8.1.1. Pluripathology
 - 8.1.1.1. Advantages and Disadvantages Associated with Age
 - 8.1.2. Physiotherapeutic Treatments
 - 8.1.2.1. The Importance of Setting Team Objectives
- 8.2. Institutionalization vs. Usual Housing
 - 8.2.1. Adaptation to Surroundings
 - 8.2.2. The Role of the Family
 - 8.2.3. Legal Guardians
 - 8.2.4. Technical Aids





tech 34 | Methodology

At TECH we use the Case Method

What should a professional do in a given situation? Throughout the program, students will face multiple simulated clinical cases, based on real patients, in which they will have to do research, establish hypotheses, and ultimately resolve the situation. There is an abundance of scientific evidence on the effectiveness of the method. Specialists learn better, faster, and more sustainably over time.

With TECH you will experience a way of learning that is shaking the foundations of traditional universities around the world.



According to Dr. Gérvas, the clinical case is the annotated presentation of a patient, or group of patients, which becomes a "case", an example or model that illustrates some peculiar clinical component, either because of its teaching power or because of its uniqueness or rarity. It is essential that the case is based on current professional life, trying to recreate the real conditions in the physician's professional practice.



Did you know that this method was developed in 1912, at Harvard, for law students? The case method consisted of presenting students with real-life, complex situations for them to make decisions and justify their decisions on how to solve them. In 1924, Harvard adopted it as a standard teaching method"

The effectiveness of the method is justified by four fundamental achievements:

- Students who follow this method not only achieve the assimilation of concepts, but also a development of their mental capacity, through exercises that evaluate real situations and the application of knowledge.
- 2. Learning is solidly translated into practical skills that allow the student to better integrate into the real world.
- 3. Ideas and concepts are understood more efficiently, given that the example situations are based on real-life.
- 4. Students like to feel that the effort they put into their studies is worthwhile. This then translates into a greater interest in learning and more time dedicated to working on the course.



Relearning Methodology

At TECH we enhance the case method with the best 100% online teaching methodology available: Relearning.

This university is the first in the world to combine the study of clinical cases with a 100% online learning system based on repetition, combining a minimum of 8 different elements in each lesson, a real revolution with respect to the mere study and analysis of cases.

Professionals will learn through real cases and by resolving complex situations in simulated learning environments. These simulations are developed using state-of-the-art software to facilitate immersive learning.



Methodology | 37 tech

At the forefront of world teaching, the Relearning method has managed to improve the overall satisfaction levels of professionals who complete their studies, with respect to the quality indicators of the best online university (Columbia University).

With this methodology, more than 250,000 physicians have been trained with unprecedented success in all clinical specialties regardless of surgical load. Our pedagogical methodology is developed in a highly competitive environment, with a university student body with a strong socioeconomic profile and an average age of 43.5 years old.

Relearning will allow you to learn with less effort and better performance, involving you more in your specialization, developing a critical mindset, defending arguments, and contrasting opinions: a direct equation to success.

In our program, learning is not a linear process, but rather a spiral (learn, unlearn, forget, and re-learn). Therefore, we combine each of these elements concentrically.

The overall score obtained by TECH's learning system is 8.01, according to the highest international standards.

This program offers the best educational material, prepared with professionals in mind:



Study Material

All teaching material is produced by the specialists who teach the course, specifically for the course, so that the teaching content is highly specific and precise.

These contents are then applied to the audiovisual format, to create the TECH online working method. All this, with the latest techniques that offer high quality pieces in each and every one of the materials that are made available to the student.



Surgical Techniques and Procedures on Video

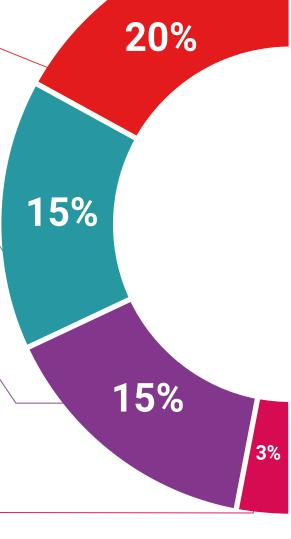
TECH introduces students to the latest techniques, the latest educational advances and to the forefront of current medical techniques. All of this in direct contact with students and explained in detail so as to aid their assimilation and understanding. And best of all, you can watch the videos as many times as you like.



Interactive Summaries

The TECH team presents the contents attractively and dynamically in multimedia lessons that include audio, videos, images, diagrams, and concept maps in order to reinforce knowledge.

This exclusive educational system for presenting multimedia content was awarded by Microsoft as a "European Success Story".





Additional Reading

Recent articles, consensus documents and international guidelines, among others. In TECH's virtual library, students will have access to everything they need to complete their course.

Expert-Led Case Studies and Case Analysis

Effective learning ought to be contextual. Therefore, TECH presents real cases in which the expert will guide students, focusing on and solving the different situations: a clear and direct way to achieve the highest degree of understanding.



Testing & Retesting

We periodically evaluate and re-evaluate students' knowledge throughout the program, through assessment and self-assessment activities and exercises, so that they can see how they are achieving their goals.



Classes

There is scientific evidence on the usefulness of learning by observing experts.

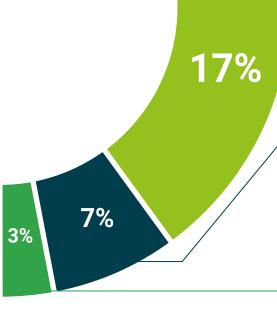
The system known as Learning from an Expert strengthens knowledge and memory, and generates confidence in future difficult decisions.



Quick Action Guides

TECH offers the most relevant contents of the course in the form of worksheets or quick action guides. A synthetic, practical, and effective way to help students progress in their learning.









tech 42 | Diploma

This Professional Master's Degree in Rehabilitation Medicine in Acquired Brain Injury Management contains the most complete and up-to-date scientific on the market.


After the student has passed the assessments, they will receive their corresponding **Professional Master's Degree** issued by **TECH Technological University** via tracked delivery*.

The diploma issued by **TECH Technological University** will reflect the qualification obtained in the Professional Master's Degree, and meets the requirements commonly demanded by labor exchanges, competitive examinations, and professional career evaluation committees.

Title: Professional Master's Degree in Rehabilitation Medicine in Acquired Brain Injury Management

Official No of Hours: 1500 h.





^{*}Apostille Convention. In the event that the student wishes to have their paper diploma issued with an apostille, TECH EDUCATION will make the necessary arrangements to obtain it, at an additional cost.

health
guarantee
feaching
feaching
technological
university

Professional Master's Degree Rehabilitation Medicine in Acquired Brain Injury Management

- » Modality: online
- » Duration: 12 months
- » Certificate: TECH Technological University
- » Dedication: 16h/week
- » Schedule: at your own pace
- » Exams: online

