



# Patient Blood Management in Medical Patients

» Modality: online

» Duration: 6 months.

» Certificate: TECH Technological University

» Dedication: 16h/week

» Schedule: at your own pace

» Exams: online

Website: www.techtitute.com/us/medicine/postgraduate-diploma/postgraduate-diploma-patient-blood-management-medical-patients

# Index

 $\begin{array}{c|c} 01 & 02 \\ \hline & & \text{Objectives} \\ \hline & & & \\ \hline & & \\ \hline & & & \\ \hline & &$ 

06 Certificate

p. 30





## tech 06 | Introduction

In this Postgraduate Diploma in Patient Blood Management in Medical Patients, we will go in depth into the pre-transfusion compatibility tests, their interpretation and application, as well as into the studies of some transfusion reactions. In this sense, the program covers the immunological aspects of the three fundamental components of blood: red blood cells, platelets and plasma, including studies carried out on donations, compatibility tests and the study of patients presenting immunohematological reactions in a broad sense.

On the other hand, transfusion practice in pediatrics has its own characteristics due to the different mechanisms of adaptation to anemia and its clinical manifestations and to the peculiarities of the sick child. In addition, the incidence of transfusion-related complications is higher in the pediatric population. At present, increasingly restrictive transfusion policies are being imposed, but the scarcity of well-designed studies and individual clinical variability do not allow the establishment of a single transfusion threshold for all patients.

Likewise, the most accepted recommendations for transfusion of the different blood components in pediatric patients will be detailed, divided into two stages: on the one hand, the fetal stage, which covers up to 4 months of age, and on the other hand, for patients older than 4 months.

It should be noted, however, that the application of transfusion recommendations and blood-saving strategies should be individualized, always prioritizing patient safety and taking into account the particularities of the patient's biological situation and pathologies. This is why sometimes applying an "inflexible" restrictive therapy may not be the most convenient in all clinical situations.

All in all, it is a 100% online Postgraduate Diploma, so the student has the ease of being able to study it comfortably, wherever and whenever he/she wants. All you need is a device with internet access to take your career one step further. A modality in line with the current times with all the guarantees to position the medical professional in a highly demanded field.

This **Postgraduate Diploma in Patient Blood Management in Medical Patients** contains the most complete and up-to-date scientific program on the market. The most important features include:

- The development of case studies presented by experts in transfusion medicine and Patient Blood Management
- The graphic, schematic, and practical contents with which they are created, provide scientific and practical information on the disciplines that are essential for professional development
- Practical exercises where self-assessment can be used to improve learning.
- With a special emphasis on evidence-based medicine and research methodologies in the field of transfusion medicine
- Theoretical lessons, questions to the expert, debate forums on controversial topics, and individual reflection assignments
- Content that is accessible from any device with an Internet connection



The incidence of transfusion-related complications is higher in the pediatric population, so it is necessary for the professional to know the transfusion policies applicable in Pediatrics"



You will further your knowledge of the indications of hemocomponents in pediatric patients, considering it a therapeutic measure of which you must have a clear and precise physiological knowledge to avoid unnecessary risks"


The determination of transfusion thresholds in the pediatric population will be one of your objectives in this TECH Postgraduate Diploma.

You will learn to describe and identify the special clinical situations in which it is a priority to individualize transfusion strategies.

The program's teaching staff includes professionals from the sector who contribute their work experience to this program, as well as renowned specialists from leading societies and prestigious universities.

Its multimedia content, developed with the latest educational technology, will provide the professional with situated and contextual learning, i.e., a simulated environment that will provide immersive education programmed to learn in real situations.

This program is designed around Problem-Based Learning, whereby the professional must try to solve the different professional practice situations that arise throughout the program. For this purpose, the professional will be assisted by an innovative interactive video system created by renowned and experienced experts.







# tech 10 | Objectives



# **General Objectives**

- Know everything about the process of blood donation and blood components
- Understand hemovigilance as a transversal process involving the entire transfusion chain, from donor to patient



Your professional future is your goal and TECH helps you achieve it with booming specializations like this one"







### **Specific Objectives**

#### Module 1. Immunohematology

• In-depth study of the performance and interpretation of immunohematological tests that will lead the clinician to provide greater safety in the act of transfusion

#### Module 2. Transfusions in Pediatrics

- Gain a deeper knowledge of the indications of hemocomponents in pediatric patients, considering it as a therapeutic measure, of which a clear and precise physiological knowledge is necessary in the pediatric age to avoid unnecessary risks and to make a good use of them
- Determine transfusion thresholds in the pediatric population
- Focus on the proper use of blood derivatives in the pediatric population

#### Module 3. Transfusion and Blood Saving Strategies in Special Situations

• Describe and identify special clinical situations in which individualized transfusion strategies are a priority





#### **International Guest Director**

Dr. Aaron Tobian is one of the great international references in the area of blood transfusion, being director of Transfusion Medicine at the Johns Hopkins Hospital. He is also Associate Director of Medical Affairs in the Pathology Area of the same clinical center.

In the academic field, Dr. Tobian has published more than 250 scientific articles related to Transfusion Medicine in the most prestigious journals, as a result of his global studies on diseases such as HIV.

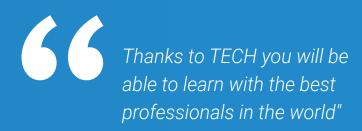
In this sense, he also develops an important work as a member of several editorial boards. In addition, he is associate editor of the Journal of Clinical Apheresis, as well as being the editor-in-chief and founder of the Transfusion News portal, a reference in the dissemination of news on Transfusion Medicine.

All this, together with his teaching work, which he develops in prestigious centers, being professor of Pathology, Oncology and Epidemiology at the Johns Hopkins University School of Medicine and the Bloomberg School of Public Health.



# Dr. Tobian, Aaron

- Director of Transfusion Medicine at The Johns Hopkins Hospital
- Associate Director of Clinical Affairs, Pathology Area, Johns Hopkins Hospital
- M.D. from Case Western Reserve University
- M.D., Case Western Reserve University
- Professor of Pathology, Medicine, Oncology and Epidemiology at The Johns Hopkins University School of Medicine
- Associate Editor of the Journal of Clinical Apheresis
- Editor-in-Chief and founding member of the website Transfusion News
- Editorial member of the journal Transfusion



# tech 16 | Course Management

#### Management



#### Dr. Alcaraz Rubio, Jesús

- Head of the Hematology Department at the 12 de Octubre Hospital (Madrid)
- Head of the Hematology Department at Mesa del Castillo Hospital, in Murcia
- Head of the Oncohematological Day Unit Hospital Viamed in Alcantarilla, Murcia
- Emergency Specialist at the Rafael Méndez Hospital, in Lorca, Murcia.
- Head of the Hematology Department at the Hospital Virgen de la Caridad in Cartagena
- Member of Sermo's Medical Advisory Board
- Associate Professor of Emergency and Clinical Simulation at the Universidad Católica San Antonio in Murcia.
- Degree in Medicine and Surgery from the University of Murcia
- Specialty in Hematology Hemotherapy



## Course Management | 17 tech

#### **Professors**

#### Dr. Contessotto Avilés, María Cristina

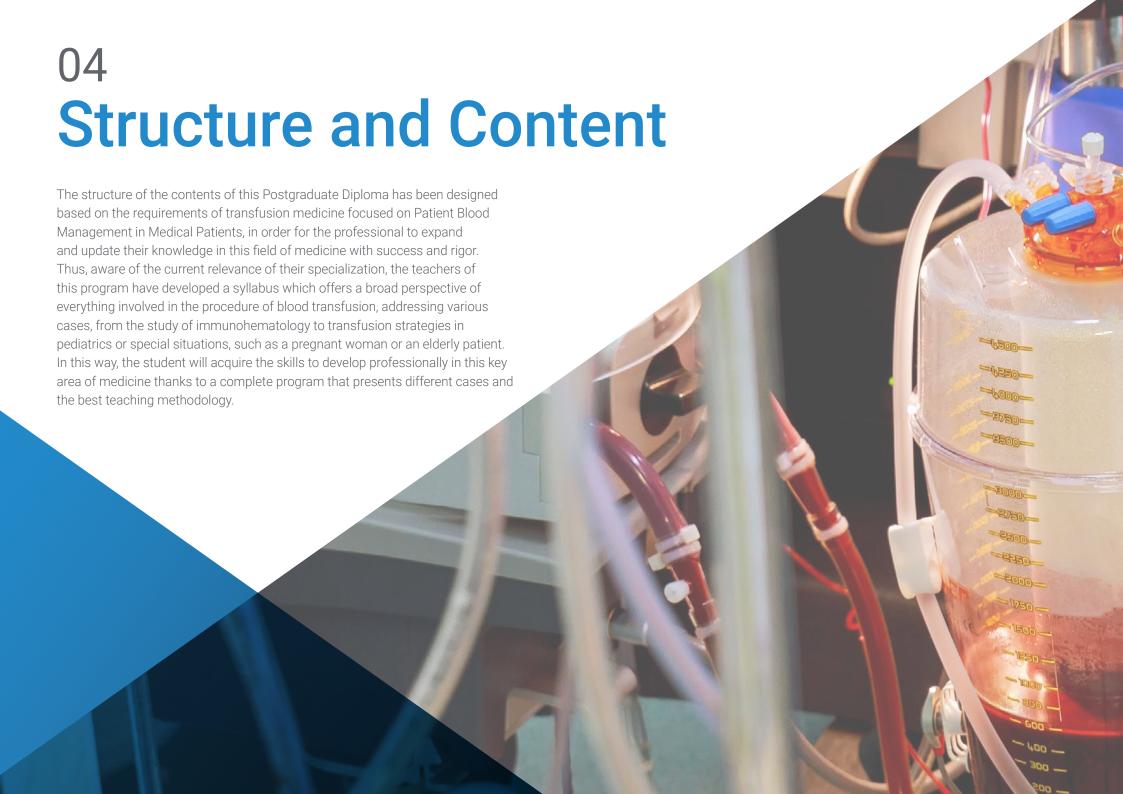
- Pediatrician at the Pediatrics and Neonatology Unit of Hospital Quirón Salud, in Murcia.
- Specialist in Pediatrics and Neonatology at the Hospital Universitario Virgen de la Arrixaca, in Murcia
- Degree in Medicine and Surgery from the University of Murcia.
- Pediatrician and Neonatology Specialist

#### Dr. Pelegrín Pelegrín, Fulgencio

- Section Chief of the Emergency Unit of the Rafael Méndez Hospital.
- Chief Resident of Hospital Emergency and Urgent Care Rotational Internships
- Degree in Medicine and Surgery from the University of Murcia.
- Specialty in Otorhinolaryngology

#### Dr. Burgos Alves, María Isabel

- Responsible for the technical area at Hospital Virgen de la Caridad
- Degree in Medicine from the University of Cadiz
- Specialist in Clinical Analysis by the HU Virgen de la Arrixaca





### tech 20 | Structure and Content

#### Module 1. Immunohematology

- 1.1. Red Blood Cell Immunohematology
  - 1.1.1. ABO, Rh and Other Blood Grouping Systems
  - 1.1.2. Classification of Blood Grouping Systems
- 1.2. Platelet Immunohematology
  - 1.2.1. Antigens and Platelet Antibodies
  - 1.2.2. Study Techniques and Clinical Significance
  - 1.2.3. Study of Alloimmune Neonatal Thrombopenia
- 1.3. Leukocyte Immunohematology
  - 1.3.1. The HLA System Antigens and Leukocyte Antibodies
  - 1.3.2. Study Techniques and Clinical Significance
- 1.4. Autoimmune Hemolytic Anemia
  - 1.4.1. Immunohematological Tests
- 1.5. Hemolytic Disease of the Fetus and Newborn
  - 1.5.1. HDN due to Anti-D and Other Erythrocyte Groups
- 1.6. Platelet Refractoriness
  - 1.6.1. Diagnosis and Management
- 1.7. Rare Phenotypes
  - 1.7.1. Diagnosis of Rare Phenotypes
- 1.8. The Panagglutination Problem in Pretransfusion Compatibility Tests
  - 1.8.1. Diagnostic Approach
- 1.9. TRALI or Transfusion-Related Acute Lung Injury
  - 1.9.1. Vlaar's Classification of Pulmonary Complications of Transfusion
- 1.10. The Indication for Transfusion of Phenotype-Matched Blood



#### Module 2. Transfusions in Pediatrics

- 2.1. Transfusion Medicine in Pediatrics
  - 2.1.1. Optimal Transfusion Volumes
  - 2.1.2. Indication of Irradiated Components in Pediatrics
- 2.2. Intrauterine Hemocomponents Transfusion
  - 2.2.1. Current Indications for Intrauterine Transfusion.
- 2.3. Red Blood Cells Transfusion in Children Younger than 4 Months of Age
  - 2.3.1. Preterm Anemia
  - 2.3.2. Red Blood Cell Concentrate Transfusion Thresholds
- 2.4. Platelet Transfusion in Children Younger than 4 Months of Age
  - 2.4.1. Prophylactic Platelet Transfusion
  - 2.4.2. Alloimmune Neonatal Thrombopenia
- 2.5. Plasma Transfusion in Children Younger 4 Months of Age
  - 2.5.1. Indications for Fresh Frozen Plasma in the Neonatal Period
- 2.6. Exchange Transfusion
  - 2.6.1. Indications
  - 2.6.2. Complications of Exchange Transfusion
- 2.7. Red Blood Cells Transfusion in Children Older than 4 Months of Age
  - 2.7.1. Anemia in Hemato-Oncology Patients
  - 2.7.2. Management of Massive Hemorrhage in Pediatrics
- 2.8. Platelet Transfusion in Children Older than 4 Months of Age
  - 2.8.1. Therapeutic Platelet Transfusion Thresholds
- 2.9. Plasma Transfusion in Children Older than 4 Months of Age
  - 2.9.1. Acute Hemorrhage in Hemophiliac Patients
- 2.10. Immunoglobulin Administration
  - 2.10.1. Update on ITP Treatment in Pediatrics

#### Module 3. Transfusion and Blood Saving Strategies in Special Situations

- 3.1. Woman of Childbearing Age
  - 3.1.1. Transfusion Considerations
  - 3.1.2. Alloantibodies with Gestational Significance
- 3.2. Pregnant Woman
  - 3.2.1. Anemia and Pregnancy
  - 3.2.2. Use of Erythropoietin in Pregnancy
- 3.3. Tolerance of Anemia in Elderly Patients
  - 3.3.1. Most Frequent Causes
  - 3.3.2. Factors that Lead to Hemorrhage in Elderly Patients
- 3.4. Transfusion in Elderly Patients
  - 3.4.1. Transfusion Thresholds
  - 3.4.2. Risk of Water Overload and Acute Pulmonary Edema
- 3.5. Anemia in the Patient With Ischemic Heart Disease and Heart Failure
  - 3.5.1. Mechanisms of Anemia in Patients with Cardiomyopathy
  - 3.5.2. Use of Erythropoietic Agents
  - 3.5.3. Transfusion Thresholds
- 3.6. Anemia in Chronic Kidney Disease Patients
  - 3.6.1. Mechanisms of Anemia in Chronic Kidney Disease Patients
  - 3.6.2. Use of Erythropoietic Agents
- 3.7. Anemia in the Emergency Room
  - 3.7.1. Diagnosis of Anemia in the Emergency Department
  - 3.7.2. Management of Anemia in the Emergency Department
- 3.8. Massive and/or Life-Threatening Hemorrhage in the Emergency Department
  - 3.8.1. Resuscitation and Stabilization
  - 3.8.2. Hemorrhage Control
- 3.9. Immune Thrombocytopenic Purpura in Adults
  - 3.9.1. Management in the Emergency Department
- 3.10. Acute Complications in Sickle Cell Anemia Patients
  - 3.10.1. Management of Acute Complications
  - 3.10.2. Recommendations for Blood Transfusion





# tech 24 | Methodology

#### At TECH we use the Case Method

What should a professional do in a given situation? Throughout the program, students will face multiple simulated clinical cases, based on real patients, in which they will have to do research, establish hypotheses, and ultimately resolve the situation. There is an abundance of scientific evidence on the effectiveness of the method. Specialists learn better, faster, and more sustainably over time.

With TECH you will experience a way of learning that is shaking the foundations of traditional universities around the world.



According to Dr. Gérvas, the clinical case is the annotated presentation of a patient, or group of patients, which becomes a "case", an example or model that illustrates some peculiar clinical component, either because of its teaching power or because of its uniqueness or rarity. It is essential that the case is based on current professional life, trying to recreate the real conditions in the physician's professional practice.



Did you know that this method was developed in 1912, at Harvard, for law students? The case method consisted of presenting students with real-life, complex situations for them to make decisions and justify their decisions on how to solve them. In 1924, Harvard adopted it as a standard teaching method"

#### The effectiveness of the method is justified by four fundamental achievements:

- Students who follow this method not only achieve the assimilation of concepts, but also a development of their mental capacity, through exercises that evaluate real situations and the application of knowledge.
- 2. Learning is solidly translated into practical skills that allow the student to better integrate into the real world.
- 3. Ideas and concepts are understood more efficiently, given that the example situations are based on real-life.
- 4. Students like to feel that the effort they put into their studies is worthwhile. This then translates into a greater interest in learning and more time dedicated to working on the course.





#### Relearning Methodology

At TECH we enhance the case method with the best 100% online teaching methodology available: Relearning.

This university is the first in the world to combine the study of clinical cases with a 100% online learning system based on repetition, combining a minimum of 8 different elements in each lesson, a real revolution with respect to the mere study and analysis of cases.

Professionals will learn through real cases and by resolving complex situations in simulated learning environments. These simulations are developed using state-of-the-art software to facilitate immersive learning.



### Methodology | 27 tech

At the forefront of world teaching, the Relearning method has managed to improve the overall satisfaction levels of professionals who complete their studies, with respect to the quality indicators of the best online university (Columbia University).

With this methodology, more than 250,000 physicians have been trained with unprecedented success in all clinical specialties regardless of surgical load. Our pedagogical methodology is developed in a highly competitive environment, with a university student body with a strong socioeconomic profile and an average age of 43.5 years old.

Relearning will allow you to learn with less effort and better performance, involving you more in your specialization, developing a critical mindset, defending arguments, and contrasting opinions: a direct equation to success.

In our program, learning is not a linear process, but rather a spiral (learn, unlearn, forget, and re-learn). Therefore, we combine each of these elements concentrically.

The overall score obtained by TECH's learning system is 8.01, according to the highest international standards.

# tech 28 | Methodology

This program offers the best educational material, prepared with professionals in mind:



#### **Study Material**

All teaching material is produced by the specialists who teach the course, specifically for the course, so that the teaching content is highly specific and precise.

These contents are then applied to the audiovisual format, to create the TECH online working method. All this, with the latest techniques that offer high quality pieces in each and every one of the materials that are made available to the student.



#### **Surgical Techniques and Procedures on Video**

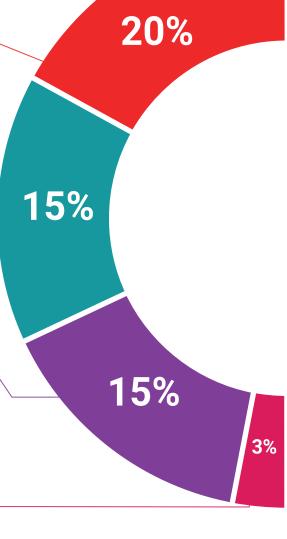
TECH introduces students to the latest techniques, the latest educational advances and to the forefront of current medical techniques. All of this in direct contact with students and explained in detail so as to aid their assimilation and understanding. And best of all, you can watch the videos as many times as you like.



#### **Interactive Summaries**

The TECH team presents the contents attractively and dynamically in multimedia lessons that include audio, videos, images, diagrams, and concept maps in order to reinforce knowledge.

This exclusive educational system for presenting multimedia content was awarded by Microsoft as a "European Success Story".





#### **Additional Reading**

Recent articles, consensus documents and international guidelines, among others. In TECH's virtual library, students will have access to everything they need to complete their course.

#### **Expert-Led Case Studies and Case Analysis**

Effective learning ought to be contextual. Therefore, TECH presents real cases in which the expert will guide students, focusing on and solving the different situations: a clear and direct way to achieve the highest degree of understanding.



#### **Testing & Retesting**

We periodically evaluate and re-evaluate students' knowledge throughout the program, through assessment and self-assessment activities and exercises, so that they can see how they are achieving their goals.



#### Classes

There is scientific evidence on the usefulness of learning by observing experts.

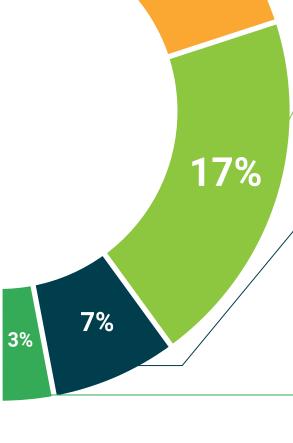
The system known as Learning from an Expert strengthens knowledge and memory, and generates confidence in future difficult decisions.



#### **Quick Action Guides**

TECH offers the most relevant contents of the course in the form of worksheets or quick action guides. A synthetic, practical, and effective way to help students progress in their learning.










### tech 32 | Certificate

This **Postgraduate Diploma in Patient Blood Management in Medical Patient** contains the most complete and up-to-date scientific program on the market.

After the student has passed the assessments, they will receive their corresponding **Postgraduate Diploma** issued by **TECH Technological University** via tracked delivery\*.

The diploma issued by **TECH Technological University** will reflect the qualification obtained in the Postgraduate Diploma, and meets the requirements commonly demanded by labor exchanges, competitive examinations, and professional career evaluation committees.

Title: Postgraduate Diploma in Patient Blood Management in Medical Patients
Official N° of Hours: **450 h.** 



health specific entre people information with a second specific entre people in the second

# Postgraduate Diploma

Patient Blood Management in Medical Patients

- » Modality: online
- » Duration: 6 months.
- » Certificate: TECH Technological University
- » Dedication: 16h/week
- » Schedule: at your own pace
- » Exams: online

