



Clinic and Diagnosis in Inflammatory Digestive Diseases

» Modality: online

» Duration: 6 months

» Certificate: TECH Technological University

» Dedication: 16h/week

» Schedule: at your own pace

» Exams: online

Website: www.techtitute.com/us/medicine/postgraduate-diploma/postgraduate-diploma-clinic-diagnosis-inflammatory-digestive-disease

Index

> 06 Certificate

> > p. 28





tech 06 | Introduction

Inflammatory bowel disease shows a very varied clinical expression, so much so that probably no two patients are alike, but rather the behavior of the disease is subject to different conditioning factors. The two paradigmatic entities of this group of diseases are ulcerative colitis and Crohn's disease. Although they share some similarities, they are absolutely independent entities with completely different distribution, evolution and response to treatment.

Due to the diagnostic and therapeutic challenge that this represents, specialists in the field are forced to find new treatments and updates that can make a fundamental difference in their daily work. For this reason, this Postgraduate Diploma was born, where the clinical differences between both entities are emphasized. Similarly, certain systemic diseases, such as Beçhet's disease, rheumatoid arthritis or systemic lupus erythematosus may have intestinal involvement that resembles and is confused with inflammatory bowel disease. This whole set is complicated, and we find overlapping syndromes in which it is not so well-defined what type of specific disease is involved.

The agenda covers, precisely, the update of available diagnostic methods, delving into the direct visualization of the digestive tract, endoscopic dilatation or corticosteroid injection, among others. Therefore, specialists will have access to a wide field of knowledge in the clinical and diagnostic fields, with a multitude of multimedia resources that include real and simulated cases, practical examples, self-knowledge exercises and videos in detail for each topic covered.

A unique academic opportunity to obtain a reliable update on everything related to Clinical and Diagnostic Inflammatory Digestive Diseases. In addition, its 100% online format allows an unusual adaptability to all kinds of responsibilities and professional schedules, being compatible with even the most demanding professional calendars.

This **Postgraduate Diploma in Clinic and Diagnostic Inflammatory Digestive Diseases** contains the most complete and up-to-date scientific program on the market. The most important features include:

- The development of case studies presented by experts in Inflammatory Diseases
- The graphic, schematic, and practical contents with which they are created, provide scientific and practical information on the disciplines that are essential for professional practice
- Practical exercises where self-assessment can be used to improve learning
- Its special emphasis on innovative methodologies
- Theoretical lessons, questions to the expert, debate forums on controversial topics, and individual reflection assignments
- Content that is accessible from any fixed or portable device with an Internet connection



Explores the most important new digestive diagnostic techniques, examining the clinical evolution and anatomical topography of inflammatory bowel disease"



Examines the role of pathological anatomy, radiological tests and abdominal ultrasound in the differential diagnosis of inflammatory bowel diseases"

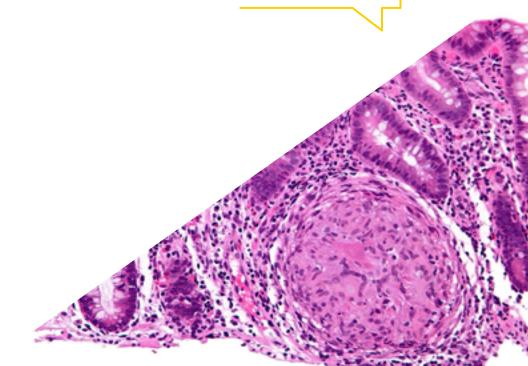
The program's teaching staff includes professionals from the sector who contribute their work experience to this educational program, as well as renowned specialists from leading societies and prestigious universities.

The multimedia content, developed with the latest educational technology, will provide the professional with situated and contextual learning, i.e., a simulated environment that will provide immersive education programmed to learn in real situations.

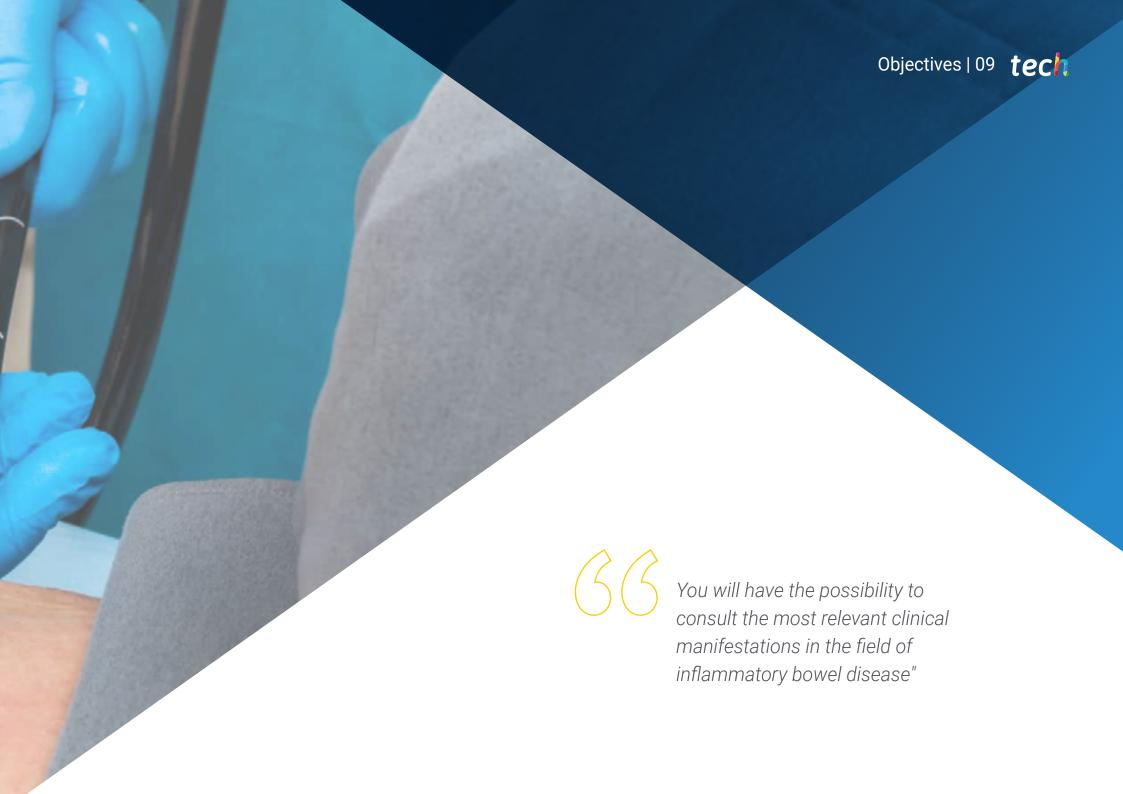
This program is designed around Problem-Based Learning, whereby the professional must try to solve the different professional practice situations that arise during the academic year. For this purpose, the student will be assisted by an innovative interactive video system created by renowned and experienced experts.

Access advanced knowledge in inflammatory digestive diseases, prepared by a team of experts widely versed in the subject.

Distribute the course load at your own pace and according to your own responsibilities, without the pressure of face-to-face classes or fixed schedules.







tech 10 | Objectives



General Objectives

- To get up to date on the knowledge of the origin, as well as in the current scientific state of diagnosis and treatment of inflammatory bowel disease
- Manage nutritional and psychological aspects of the disease
- Manage different situations of this disease throughout life (childhood, senescence, pregnancy, lactation, controlled disease or outbreaks)





Module 1. Clinical Manifestations in Inflammatory Bowel Disease

- Understand the different clinical expressions of the different entities that make up the group of diseases known as inflammatory bowel disease
- Know how to make a differential diagnosis between ulcerative colitis and Crohn's disease, as well as how to differentiate between other systemic diseases with similar clinical expression
- Catalog the extraintestinal manifestations frequently associated
- with inflammatory bowel disease

Module 2. Diagnostic Methods in Inflammatory Bowel Disease

- Establish the analytical parameters useful to know the degree of activity of inflammatory bowel disease
- Know the data that abdominal ultrasound can provide as a diagnostic and useful method for the follow-up of inflammatory bowel disease
- Manage the indications and main radiological features of CT and MRI in the diagnosis of inflammatory bowel disease
- Use all the above features to establish a correct differential diagnosis between the entities that make up the group of inflammatory diseases with intestinal involvement
- Manage and know how to interpret the different clinical activity indexes

Module 3. Role of Endoscopy in Inflammatory Bowel Disease

- Understand and interpret the main endoscopic data in inflammatory bowel disease
- Know the indications for the performance of therapeutic maneuvers in patients with inflammatory bowel disease, as well as the management of complications
- Master the indications for performing capsule endoscopy of the small bowel and colon
- Manage endoscopic follow-up protocols in patients with inflammatory bowel disease, as well as establish strategies for the prevention of colorectal cancer



You will achieve your most demanding objectives thanks to a methodology and pedagogical teaching specially designed and elaborated by TECH"





tech 14 | Course Management

Management



Dr. Meneu Díaz, Juan Carlos

- Head of the General and Digestive System Surgery Department at the Ruber Juan Bravo Hospital Complex.
- · Principal Investigator of the Applied Medical Research Group in Networking.
- · Co-director of the Oncocir Medical Research Chair.
- · Attending physician and head of section at the Hospital 12 de Octubre
- · Attending Physician at the Ramón y Cajal Hospita
- Professor of Surgery at the European University of Madrid.
- · Doctor of Medicine and Surgery, from the Complutense University of Madrid.
- Professor of Surgery at the European University of Madrid.

Professors

Dr. Giovanni Giordano, Pietro

- Specialist in General Surgery, Robotic Surgery and Digestive System at the Ruber Juan Bravo Hospital Complex
- Specialist in General Surgery and Digestive System at Quirón South Hospital in Alcorcón
- Degree in Medicine from the University of Cagliari
- Specialization in General and Digestive Surgery at the Ramón y Cajal University Hospital
- * Expert in Hepatic Surgery and Transplantation
- Specialization in Hepatobiliopancreatic Surgery and Transplantation bases

Dr. Taboada Mostajo, Néstor Orlando

- Specialist in General Surgery and Digestive System in 12 de Octubre Hospital in Madrid
- Specialist in General and Digestive System Surgery at the Ruber Juan Bravo Hospital Complex
- * Medical Degree from Universidad San Francisco Xavier de Chuquisaca







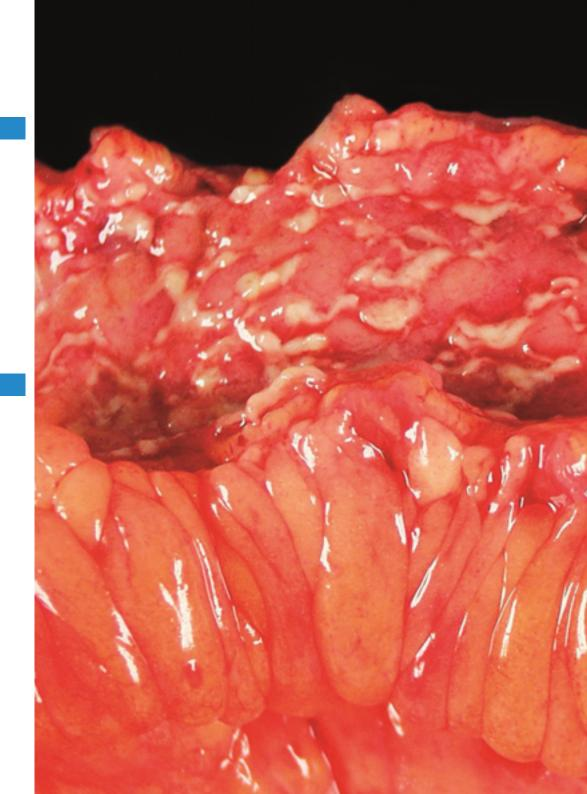
tech 18 | Structure and Content

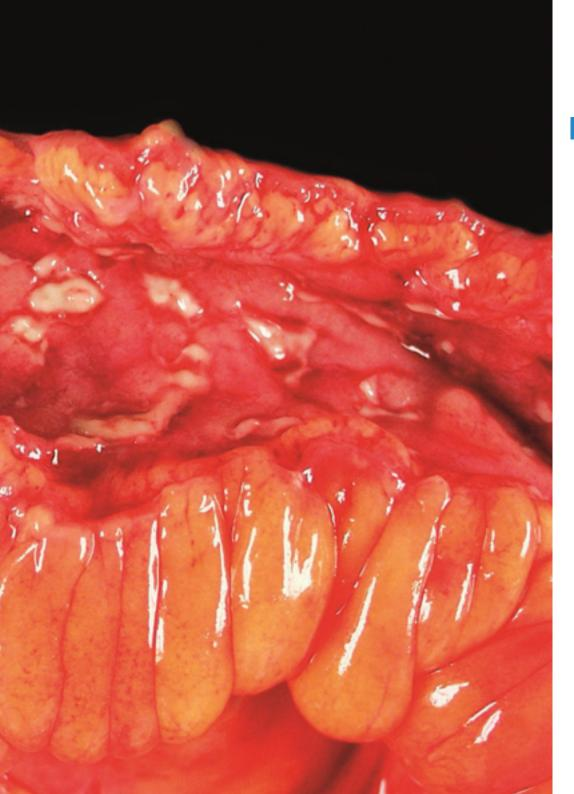
Module 1. Clinical Manifestations in Inflammatory Bowel Disease

- 1.1. Anatomic Topography in Inflammatory Bowel Disease.
- 1.2. Typical Clinical Presentations in Inflammatory Bowel Disease
- 1.3. Atypical Manifestations in Inflammatory Bowel Disease
- 1.4. Clinical Course of Inflammatory Bowel Disease
- 1.5. Assessment of the Severity of Inflammatory Bowel Disease
 - 1.5.1. Severity Indices in Ulcerative Colitis
 - 1.5.2. Severity Indexes in Crohn's Disease
- 1.6. Clinical Variants: Fistulizing Disease, Inflammatory Disease, Stenosis
- 1.7. Perianal Disease
- 1.8. Extraintestinal Manifestations of Inflammatory Bowel Disease
- 1.9. Clinical Manifestations in Other Inflammatory Bowel Diseases
- 1.10. Cancer and Inflammatory Bowel Disease

Module 2. Diagnostic Methods in Inflammatory Bowel Disease

- 2.1. Analytical Data
- 2.2. Abdominal ultrasound
- 2.3. X-Ray Tests CT, Entero-MRI
- 2.4. Pathologic Anatomy
- 2.5. Differential Diagnosis
- 2.6. Differences Between Ulcerative Colitis and Crohn's Disease
- 2.7. Inflammatory Bowel Disease Activity Indices
- 2.8. Diagnostic Criteria in Other Inflammatory Bowel Diseases
 - 2.8.1. Microscopic Colitis
 - 2.8.2. Bypass Colitis
 - 2.8.3. Solitary Rectal Ulcer Syndrome
- 2.9. Systemic Diseases with Intestinal Involvement
- Other Diagnostic Methods in Inflammatory Bowel Disease: Conventional Radiology, Barium Studies, Nuclear Medicine, etc





Structure and Content | 19 tech

Module 3. Role of Endoscopy in Inflammatory Bowel Disease

- 3.1. Diagnostic Endoscopy. Endoscopic Manifestations
- 3.2. Small Bowel Capsule Endoscopy.
 - 3.2.1. Technical Aspects
 - 3.2.2. Indications
 - 3.2.3. Complications
- 3.3. Endoscopic Capsule of the Colon
- 3.4. Therapeutic Endoscopy I. Polypectomy and Endoscopic Mucosal Resection
 - 3.4.1. Techniques
 - 3.4.2. Indications
 - 3.4.3. Complications
- 3.5. Therapeutic Endoscopy II. Endoscopic Submucosal Dissection
 - 3.5.1. Techniques
 - 3.5.2. Indications
 - 3.5.3. Complications
- 3.6. Therapeutic Endoscopy III. Endoscopic Treatment of Strictures
 - 3.6.1. Techniques
 - 3.6.2. Indications
 - 3.6.3. Complications
- 3.7. Endoscopy in the Assessment of Inflammatory Bowel Disease Relapses
- 3.8. Prevention of Colon Cancer in Inflammatory Bowel Disease
- 3.9. Endoscopic Findings in Other Inflammatory Bowel Diseases
- 3.10. New Endoscopic Techniques in the Diagnosis and Treatment of Inflammatory Bowel Disease.





tech 22 | Methodology

At TECH we use the Case Method

What should a professional do in a given situation? Throughout the program, students will face multiple simulated clinical cases, based on real patients, in which they will have to do research, establish hypotheses, and ultimately resolve the situation. There is an abundance of scientific evidence on the effectiveness of the method. Specialists learn better, faster, and more sustainably over time.

With TECH you will experience a way of learning that is shaking the foundations of traditional universities around the world.



According to Dr. Gérvas, the clinical case is the annotated presentation of a patient, or group of patients, which becomes a "case", an example or model that illustrates some peculiar clinical component, either because of its teaching power or because of its uniqueness or rarity. It is essential that the case is based on current professional life, trying to recreate the real conditions in the physician's professional practice.



Did you know that this method was developed in 1912, at Harvard, for law students? The case method consisted of presenting students with real-life, complex situations for them to make decisions and justify their decisions on how to solve them. In 1924, Harvard adopted it as a standard teaching method"

The effectiveness of the method is justified by four fundamental achievements:

- Students who follow this method not only achieve the assimilation of concepts, but also a development of their mental capacity, through exercises that evaluate real situations and the application of knowledge.
- 2. Learning is solidly translated into practical skills that allow the student to better integrate into the real world.
- 3. Ideas and concepts are understood more efficiently, given that the example situations are based on real-life.
- 4. Students like to feel that the effort they put into their studies is worthwhile. This then translates into a greater interest in learning and more time dedicated to working on the course.





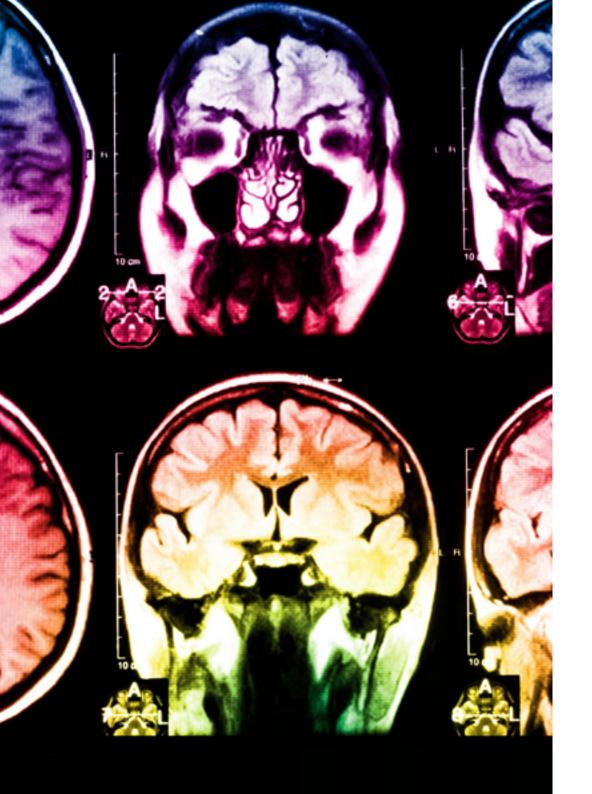
Relearning Methodology

At TECH we enhance the case method with the best 100% online teaching methodology available: Relearning.

This university is the first in the world to combine the study of clinical cases with a 100% online learning system based on repetition, combining a minimum of 8 different elements in each lesson, a real revolution with respect to the mere study and analysis of cases.

Professionals will learn through real cases and by resolving complex situations in simulated learning environments. These simulations are developed using state-of-the-art software to facilitate immersive learning.





Methodology | 25 tech

At the forefront of world teaching, the Relearning method has managed to improve the overall satisfaction levels of professionals who complete their studies, with respect to the quality indicators of the best online university (Columbia University).

With this methodology, more than 250,000 physicians have been trained with unprecedented success in all clinical specialties regardless of surgical load. Our pedagogical methodology is developed in a highly competitive environment, with a university student body with a strong socioeconomic profile and an average age of 43.5 years old.

Relearning will allow you to learn with less effort and better performance, involving you more in your specialization, developing a critical mindset, defending arguments, and contrasting opinions: a direct equation to success.

In our program, learning is not a linear process, but rather a spiral (learn, unlearn, forget, and re-learn). Therefore, we combine each of these elements concentrically.

The overall score obtained by TECH's learning system is 8.01, according to the highest international standards.

tech 26 | Methodology

This program offers the best educational material, prepared with professionals in mind:



Study Material

All teaching material is produced by the specialists who teach the course, specifically for the course, so that the teaching content is highly specific and precise.

These contents are then applied to the audiovisual format, to create the TECH online working method. All this, with the latest techniques that offer high quality pieces in each and every one of the materials that are made available to the student.



Surgical Techniques and Procedures on Video

TECH introduces students to the latest techniques, the latest educational advances and to the forefront of current medical techniques. All of this in direct contact with students and explained in detail so as to aid their assimilation and understanding. And best of all, you can watch the videos as many times as you like.



Interactive Summaries

The TECH team presents the contents attractively and dynamically in multimedia lessons that include audio, videos, images, diagrams, and concept maps in order to reinforce knowledge.

This exclusive educational system for presenting multimedia content was awarded by Microsoft as a "European Success Story".





Additional Reading

Recent articles, consensus documents and international guidelines, among others. In TECH's virtual library, students will have access to everything they need to complete their course.

Expert-Led Case Studies and Case Analysis

Effective learning ought to be contextual. Therefore, TECH presents real cases in which the expert will guide students, focusing on and solving the different situations: a clear and direct way to achieve the highest degree of understanding.



Testing & Retesting

We periodically evaluate and re-evaluate students' knowledge throughout the program, through assessment and self-assessment activities and exercises, so that they can see how they are achieving their goals.



Classes

There is scientific evidence on the usefulness of learning by observing experts.

The system known as Learning from an Expert strengthens knowledge and memory, and generates confidence in future difficult decisions.



Quick Action Guides

TECH offers the most relevant contents of the course in the form of worksheets or quick action guides. A synthetic, practical, and effective way to help students progress in their learning.









tech 30 | Certificate

This **Postgraduate Diploma in Clinic and Diagnostic in Inflammatory Digestive Diseases** contains the most complete and up-to-date scientific program on the market.

After the student has passed the assessments, they will receive their corresponding **Postgraduate Diploma** issued by **TECH Technological University** via tracked delivery*.

The diploma issued by **TECH Technological University** will reflect the qualification obtained in the Postgraduate Diploma, and meets the requirements commonly demanded by labor exchanges, competitive examinations, and professional career evaluation committees.

Title: Postgraduate Diploma in Clinic and Diagnostic in Inflammatory Digestive Diseases

Official No of Hours: 450 h.



^{*}Apostille Convention. In the event that the student wishes to have their paper diploma issued with an apostille, TECH EDUCATION will make the necessary arrangements to obtain it, at an additional cost.



Postgraduate Diploma

Clinic and Diagnosis in Inflammatory Digestive Diseases

- » Modality: online
- » Duration: 6 months
- » Certificate: TECH Technological University
- » Dedication: 16h/week
- » Schedule: at your own pace
- » Exams: online

