



Postgraduate Certificate

Strategies for Blood Saving in the Postoperative and Critical Patient Settings

Course Modality: Online

Duration: 6 weeks

Certificate: TECH Technological University

Official No of Hours: 150 h.

Website: www.techtitute.com/in/medicine/postgraduate-certificate/strategies-blood-saving-postoperative-critical-patient-settings

Index

 $\begin{array}{c|c} 01 & 02 \\ \hline & & \text{Objectives} \\ \hline 03 & 04 & 05 \\ \hline & & \text{Course Management} & \text{Structure and Content} & \text{Methodology} \\ \hline & & & & & \\ \hline & & & & \\ \hline & & & & \\ \hline \end{array}$

06 Certificate

p. 28





tech 06 | Presentation

The approach and patient care with the Patient Blood Management approach is dynamic and continuous among its three pillars. Therefore, this program will specify the particularities in the pathophysiology of anemia and the changes in the mechanism of hemostasis in the critical patient, as well as the importance of techniques to optimize tolerance to anemia and reduce oxygen consumption needs, as well as to reduce blood loss and the proper management of antithrombotic therapies.

Thus, the objective of this Postgraduate Certificate in Blood Saving Strategies in the Postoperative and Critical Patient Setting is to delve into best practices in the transfusion of blood components and blood saving strategies in response to the needs of the critical patient. Likewise, the recommended guidelines for the management of anticoagulation and thromboprophylaxis in these patients will be discussed in depth.

In addition, it is a 100% online Postgraduate Certificate, so the student has the ease of being able to take it comfortably, wherever and whenever he/she wants. All you need is a device with internet access to take your career one step further. A modality in line with the current times with all the guarantees to position the medical professional in a highly demanded field.

This Postgraduate Certificate in Blood Saving Strategies in the Postoperative and Critical Patient Setting contains the most complete and up-to-date scientific program on the market. The most important features include:

- The development of case studies presented by experts in Transfusion Medicine
- The graphic, schematic, and practical contents with which they are created, provide scientific and practical information on the disciplines that are essential for professional development
- Practical exercises where self-assessment can be used to improve learning
- With a special emphasis on evidence-based medicine and research methodologies in the field of transfusion medicine
- Theoretical lessons, questions to the expert, debate forums on controversial topics, and individual reflection assignments
- Content that is accessible from any device with an Internet connection



This program specifies
the particularities in the
pathophysiology of anemia and
changes in the mechanism of
hemostasis in the critically ill patient,
making it a unique specialization"



A Postgraduate Certificate designed in Problem Based Learning through which the student will solve different practical situations that will be presented in the course in an interactive way"


The program's teaching staff includes professionals from the sector who contribute their work experience to this program, as well as renowned specialists from leading societies and prestigious universities.

Its multimedia content, developed with the latest educational technology, will provide the professional with situated and contextual learning, i.e., a simulated environment that will provide immersive education programmed to learn in real situations.

This program is designed around Problem-Based Learning, whereby the professional must try to solve the different professional practice situations that arise throughout the program. For this purpose, the professional will be assisted by an innovative interactive video system created by renowned and experienced experts.

You will learn the latest techniques to optimize anemia tolerance and decrease oxygen consumption needs, as well as decrease blood loss and proper management of antithrombotic therapies.

You will delve into best practices in blood component transfusion and blood saving strategies to successfully meet the needs of the critically ill patient.







tech 10 | Objectives



General Objectives

- Know everything about the process of blood donation and blood components
- Understand hemovigilance as a transversal process involving the entire transfusion chain, from donor to patient







Specific Objectives

- Delve into best practices in blood component transfusion and blood-saving strategies that address the needs of the critically ill patient
- Acquire in-depth knowledge of the recommended guidelines for the management of anticoagulation and thromboprophylaxis in these patients



You will successfully execute best practices in blood component transfusion and blood saving strategies in response to the needs of the critically ill patient"







tech 14 | Course Management

Management



Dr. Alcaraz Rubio, Jesús

- Head of the Hematology Department at the 12 de Octubre Hospital (Madrid)
- Head of the Hematology Department at Mesa del Castillo Hospital, in Murcia
- Head of the Oncohematological Day Unit Hospital Viamed in Alcantarilla, Murcia
- Emergency Specialist at the Rafael Méndez Hospital, in Lorca, Murcia
- Head of the Hematology Department at the Hospital Virgen de la Caridad in Cartagena
- Member of Sermo's Medical Advisory Board
- Associate Professor of Emergency and Clinical Simulation at the Universidad Católica San Antonio in Murcia
- Degree in Medicine and Surgery from the University of Murcia
- Specialty in Hematology Hemotherapy



Structure and Content | 15 tech

Professors

Dr. García Zamora, Cristina

- Specialist in General and Digestive System Surgery at Hospital Universitario Rafael Méndez, in Murcia
- Specialist in General and Digestive System Surgery at the Hospital Clínico Universitario Virgen de la Arrixaca, in Murcia
- PhD from the University of Murcia
- Degree in Medicine from the University of Murcia
- Specialty in General and Digestive Surgery at the Hospital Clínico Universitario Virgen de la Arrixaca, in Murcia
- Master's Degree in Anatomy applied to the Clinic by the University of Murcia
- Master's Degree in Bioethics from the Catholic University of San Antonio, in Murcia

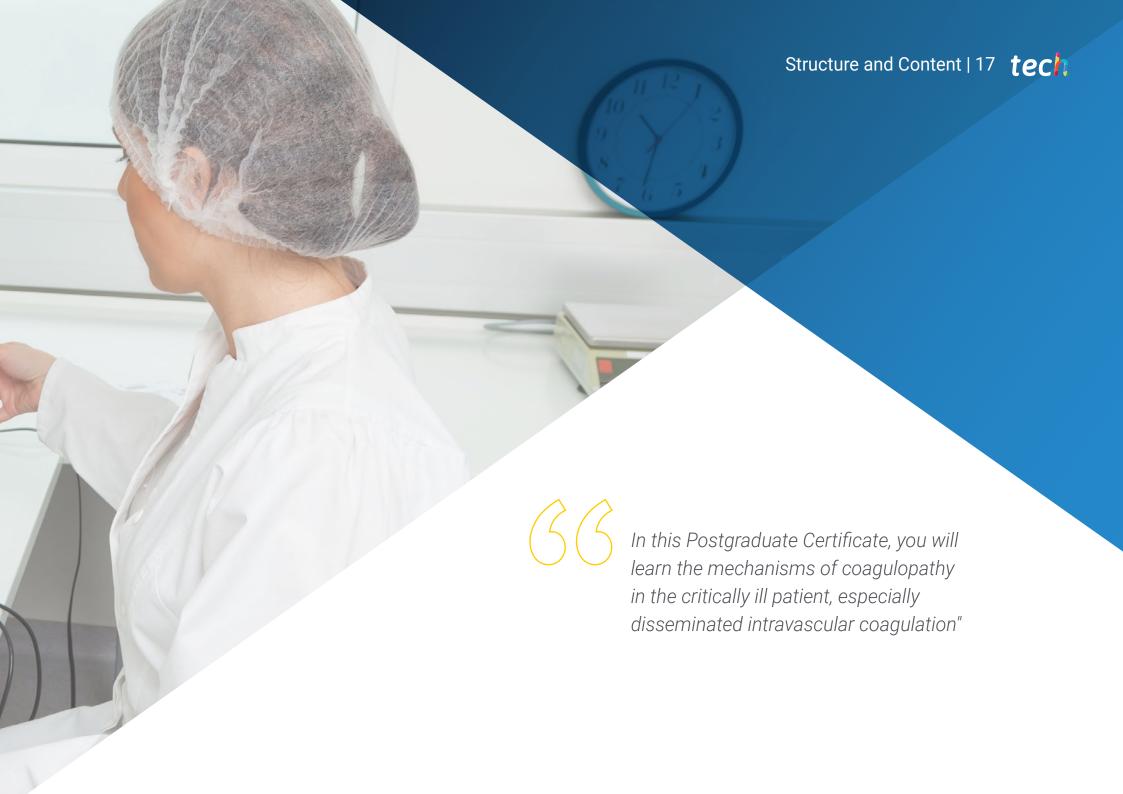
Dr. Reina Alcaina, Leandro

- Urology Specialist at Rafael Méndez University Hospital
- Urology Specialist at La Inmaculada Hospital
- Doctor of Medicine, Universidad Católica de San Antonio de Murcia
- Degree in Medicine and Surgery from the University of Murcia
- Specialty in Urology at Morales Meseguer University Hospital

Ms. Sánchez López, Juana María

- Nurse of the Anesthesia and Resuscitation Unit of Hospital Rafael Méndez
- Degree in Nursing from the University of Murcia
- Master's Degree in Public Health
- Master's Degree in Occupational Risk Prevention

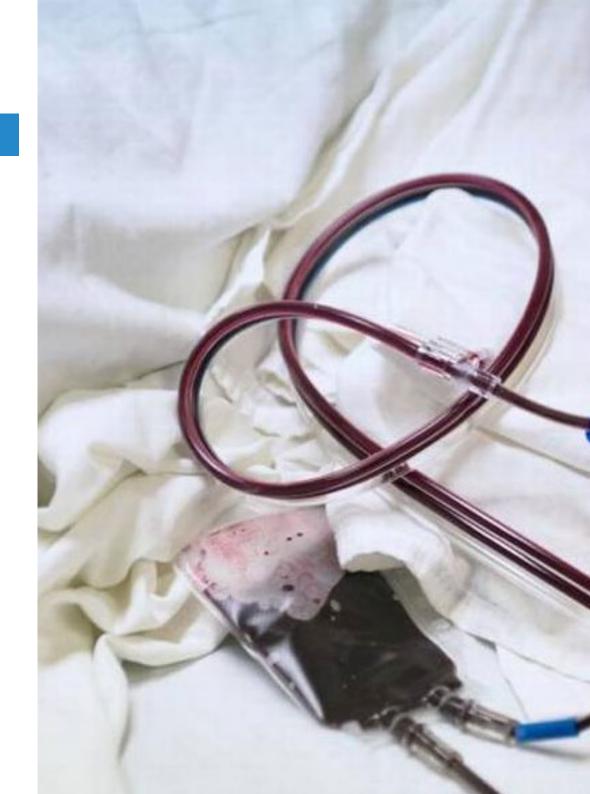




tech 18 | Structure and Content

Module 1. Strategies for Blood Saving in the Postoperative and Critically III Patient Setting

- 1.1. Mechanisms of Anemia in Critical Patients
 - 1.1.1. Etiopathogenesis
- 1.2. Mechanisms of Coagulopathy in Critical Patients
 - 1.2.1. Disseminated Intravascular Coagulation
- 1.3. Management of Anticoagulation and Antithrombotic Prophylaxis
 - 1.3.1. Thromboprophylaxis
 - 1.3.2. Anticoagulation
- 1.4. Early Diagnosis and Treatment of Infections
 - 1.4.1. Strategies for Early Diagnosis of Infections and Prevention of Sepsis
- 1.5. Optimization of Anemia Tolerance
 - 1.5.1. Use of Erythropoietic Agents in Critically III Patients
- 1.6. Transfusion Thresholds in Critically III Patients
 - 1.6.1. "Do-not-do" Practices in the Use of Blood Components
- 1.7. Controlled Hypotension
 - 1.7.1. Indications
 - 1.7.2. Physiological Response of the Organism
- 1.8. Gastrointestinal bleeding.
 - 1.8.1. Managing Hepatopathic Patients
 - 1.8.2. Gastrointestinal Bleeding Prophylaxis
- 1.9. Intracranial Hemorrhage Management
 - 1.9.1. Use of Prohemostatic Agents
- 1.10. Management and Indications of the Extracorporeal Membrane Oxygenation System (ECMO)
 - 1.10.1. Venoarterial ECMO
 - 1.10.2. Venovenous ECMO
 - 1.10.3. Transfusion Thresholds



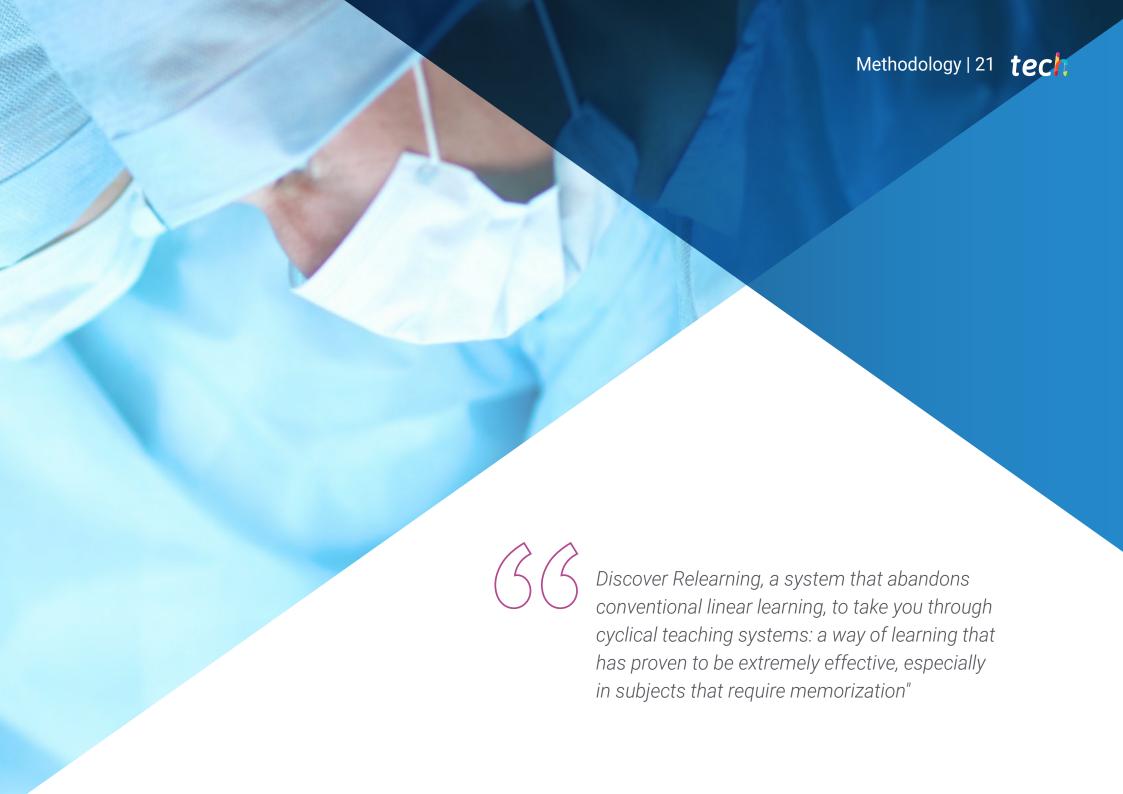






You will master the handling and indications of the extracorporeal membrane oxygenation (ECMO) system as an expert"





tech 22 | Methodology

At TECH we use the Case Method

What should a professional do in a given situation? Throughout the program, students will face multiple simulated clinical cases, based on real patients, in which they will have to do research, establish hypotheses, and ultimately resolve the situation. There is an abundance of scientific evidence on the effectiveness of the method. Specialists learn better, faster, and more sustainably over time.

With TECH you will experience a way of learning that is shaking the foundations of traditional universities around the world.



According to Dr. Gérvas, the clinical case is the annotated presentation of a patient, or group of patients, which becomes a "case", an example or model that illustrates some peculiar clinical component, either because of its teaching power or because of its uniqueness or rarity. It is essential that the case is based on current professional life, trying to recreate the real conditions in the physician's professional practice.



Did you know that this method was developed in 1912, at Harvard, for law students? The case method consisted of presenting students with real-life, complex situations for them to make decisions and justify their decisions on how to solve them. In 1924, Harvard adopted it as a standard teaching method"

The effectiveness of the method is justified by four fundamental achievements:

- Students who follow this method not only achieve the assimilation of concepts, but also a development of their mental capacity, through exercises that evaluate real situations and the application of knowledge.
- 2. Learning is solidly translated into practical skills that allow the student to better integrate into the real world.
- 3. Ideas and concepts are understood more efficiently, given that the example situations are based on real-life.
- 4. Students like to feel that the effort they put into their studies is worthwhile. This then translates into a greater interest in learning and more time dedicated to working on the course.





Relearning Methodology

At TECH we enhance the case method with the best 100% online teaching methodology available: Relearning.

This university is the first in the world to combine the study of clinical cases with a 100% online learning system based on repetition, combining a minimum of 8 different elements in each lesson, a real revolution with respect to the mere study and analysis of cases.

Professionals will learn through real cases and by resolving complex situations in simulated learning environments. These simulations are developed using state-of-the-art software to facilitate immersive learning.



Methodology | 25 tech

At the forefront of world teaching, the Relearning method has managed to improve the overall satisfaction levels of professionals who complete their studies, with respect to the quality indicators of the best online university (Columbia University).

With this methodology, more than 250,000 physicians have been trained with unprecedented success in all clinical specialties regardless of surgical load. Our pedagogical methodology is developed in a highly competitive environment, with a university student body with a strong socioeconomic profile and an average age of 43.5 years old.

Relearning will allow you to learn with less effort and better performance, involving you more in your specialization, developing a critical mindset, defending arguments, and contrasting opinions: a direct equation to success.

In our program, learning is not a linear process, but rather a spiral (learn, unlearn, forget, and re-learn). Therefore, we combine each of these elements concentrically.

The overall score obtained by TECH's learning system is 8.01, according to the highest international standards.

tech 26 | Methodology

This program offers the best educational material, prepared with professionals in mind:



Study Material

All teaching material is produced by the specialists who teach the course, specifically for the course, so that the teaching content is highly specific and precise.

These contents are then applied to the audiovisual format, to create the TECH online working method. All this, with the latest techniques that offer high quality pieces in each and every one of the materials that are made available to the student.



Surgical Techniques and Procedures on Video

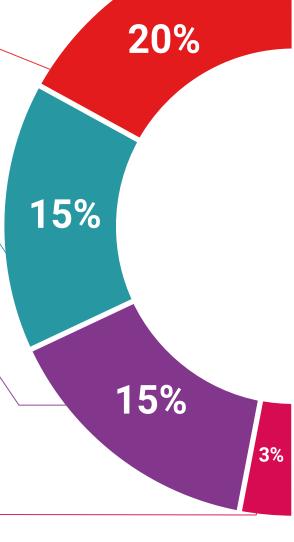
TECH introduces students to the latest techniques, the latest educational advances and to the forefront of current medical techniques. All of this in direct contact with students and explained in detail so as to aid their assimilation and understanding. And best of all, you can watch the videos as many times as you like.



Interactive Summaries

The TECH team presents the contents attractively and dynamically in multimedia lessons that include audio, videos, images, diagrams, and concept maps in order to reinforce knowledge.

This exclusive educational system for presenting multimedia content was awarded by Microsoft as a "European Success Story".





Additional Reading

Recent articles, consensus documents and international guidelines, among others. In TECH's virtual library, students will have access to everything they need to complete their course.

Expert-Led Case Studies and Case Analysis

Effective learning ought to be contextual. Therefore, TECH presents real cases in which the expert will guide students, focusing on and solving the different situations: a clear and direct way to achieve the highest degree of understanding.



Testing & Retesting

We periodically evaluate and re-evaluate students' knowledge throughout the program, through assessment and self-assessment activities and exercises, so that they can see how they are achieving their goals.



Classes

There is scientific evidence on the usefulness of learning by observing experts.

The system known as Learning from an Expert strengthens knowledge and memory, and generates confidence in future difficult decisions.



Quick Action Guides

TECH offers the most relevant contents of the course in the form of worksheets or quick action guides. A synthetic, practical, and effective way to help students progress in their learning.









tech 30 | Certificate

This Postgraduate Certificate in Blood Saving Strategies in the Postoperative and Critical Patient Setting contains the most complete and up-to-date scientific program on the market.

After the student has passed the assessments, they will receive their corresponding **Postgraduate Certificate** issued by **TECH Technological University** via tracked delivery*.

The diploma issued by **TECH Technological University** will reflect the qualification obtained in the Postgraduate Certificate, and meets the requirements commonly demanded by labor exchanges, competitive examinations and professional career evaluation committees.

Title: Postgraduate Certificate in Blood Saving Strategies in the Postoperative and Critical Patient Settings

Official No of Hours: 150 h.



^{*}Apostille Convention. In the event that the student wishes to have their paper certificate issued with an apostille, TECH EDUCATION will make the necessary arrangements to obtain it, at an additional cost.

health confidence people information tutors guarantee accreditation teaching technology learning



Postgraduate Certificate

Strategies for Blood Saving in the Postoperative and Critical Patient Settings

Course Modality: Online

Duration: 6 weeks

Certificate: TECH Technological University

Official No of Hours: 150 h.

