Postgraduate Certificate Skin Reconstructive Treatments for Burns



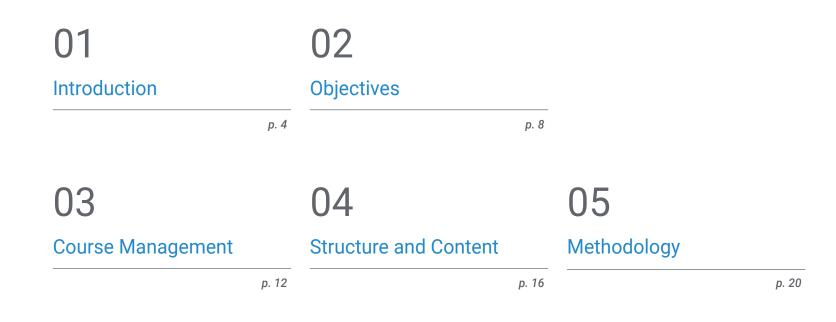


Postgraduate Certificate Skin Reconstructive Treatments for Burns

- » Modality: online
- » Duration: 12 months
- » Certificate: TECH Technological University
- » Dedication: 16h/week
- » Schedule: at your own pace
- » Exams: online

Website: www.techtitute.com/us/medicine/postgraduate-certificate/skin-reconstructive-treatments-burns

Index



06 Certificate

01 Introduction

Burns, depending on their severity, depth and the percentage of the body they occupy, can put the patient's life at serious risk, which is why it is necessary to establish a correct procedure for their treatment. Once healed, they often leave unsightly marks that compromise the individual's physical, social and functional life. For this reason, this TECH Course aims to teach surgeons the correct way to treat these cases, knowing, through reconstructive surgical treatment, how to restore the patient's quality of life and overall well-being.



66

Learn, through this training, everything you need to know about skin reconstruction interventions after burns and become a prestigious professional in this field"

tech 06 | Introduction

Burns are injuries caused by contact of any part of the body with heat, radiation, chemical or electrical agents, among others. Its severity may vary depending mainly on the depth of the wound and its extension, measured as a percentage of the body surface.

Complications that may follow may include hypovolemic shock, acute renal failure, low output heart failure (capable of causing death of the individual), infection, scarring and contractures, skin and joint bridging or retraction. Therefore, it is vital that when they occur, and are of considerable severity, they are treated correctly to prevent certain pathologies.

Depending on the severity of the injuries, the treatment of scars and sequelae that affect both the functional and esthetic aspect of the patient and, consequently, the psychological impact, should be considered.

Hence the importance of reconstructive plastic surgery, in which techniques are used to improve or restore the scar by means of different methodologies and interventions through the resolution of retractable scars or flanges, aimed at improving the patient's quality of life.

The Course in Skin Reconstructive Treatments in Burns aims to consolidate, update and expand knowledge in dermal reconstruction in the burned patient, highly necessary knowledge in the curricular and professional training of physicians specializing in Plastic and Reconstructive Surgery.

Everything through a 100% online training that makes it easier to combine studies with the rest of the daily activities in the surgeon's life. Thus, the doctor will only need an electronic device (Smartphone, Tablet, PC) with Internet connection to open up a wide horizon of knowledge that will allow him to position himself as a professional of reference in the sector.

This Postgraduate Certificate in Skin Reconstructive Treatments for Burns includes the most complete and up-to-date scientific program on the market. The most important features of the program include:

- Development of more than 80 clinical cases, recorded with POV (Point Of View) systems from different angles, presented by experts in surgery and other specialities. The graphic, schematic, and eminently practical contents with which they are created, provide scientific and practical information on the disciplines that are essential for professional practice.
- Presentation of practical workshops on procedures and techniques.
- An algorithm-based interactive learning system for decision-making in the clinical situations presented throughout the course.
- Action protocols and clinical practice guidelines, which cover the most important latest developments in this specialist area.
- All of this will be complemented by theoretical lessons, questions to the expert, debate forums on controversial topics, and individual reflection assignments.
- Special emphasis on test-based medicine and research methodologies in surgical procedures.
- Content that is accessible from any fixed or portable device with an Internet connection



This Postgraduate Certificate in for Skin Reconstructive Treatments for Burns contains the most complete and up-todate scientific program on the market"

Introduction | 07 tech

Thanks to this complete course that TECH has prepared for you, you will acquire the best and most up-todate training in Skin Reconstructive Treatments for Burns"

It is the best value for money training program on the market.

Improve your specialized surgical practice with this training that will catapult you to success in your profession.

The teaching staff includes a team of healthcare professionals, who bring their experience to this training program, as well as renowned specialists from leading scientific societies.

The multimedia content developed with the latest educational technology will provide the surgeon with situated and contextual learning, i.e., a simulated environment that will provide immersive training program to train in real situations.

This program is designed around Problem Based Learning, whereby the surgeon must try to solve the different professional practice situations that arise during the course. For this purpose, you will be assisted by an innovative interactive video system created by renowned experts in the field of Reconstructive Plastic Surgery, with extensive teaching experience.

02 **Objectives**

The most prestigious professionals in the field of Reconstructive Plastic Surgery have designed for TECH this complete professional updating and recertification program with the aim of ensuring that doctors in the sector are up to date with new scientific and technical knowledge in the field of reconstructive plastic surgery for the skin. This refresher in surgeons' professional competencies and the acquisition of new skills and abilities will be the professional's main asset when it comes to successfully entering a sector that is increasingly demanding specialized professionals in this field.

Objectives | 09 tech

TECH puts in all its trainings a perfect mix of theoretical and practical contents with the objective to lead professionals to success in their career"

tech 10 | Objectives

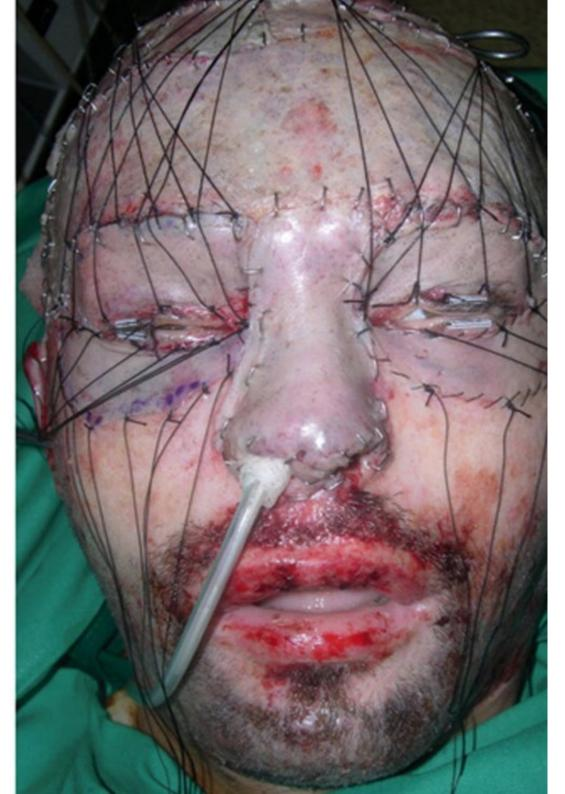


General Objectives

- Provide an overview of the current state of the art techniques for reconstruction of sequelae in burn patients.
- Increase specialized knowledge in relation to new techniques
- Fundamentals of the most advanced techniques in Reconstructive Plastic Surgery.
- Propose updates that contribute to the current practice of Reconstructive Surgery in the treatment of burn patients.

Seize the moment and take the step to get up to date on the latest developments in reconstructive treatments for burns and become a prestigious surgeon.





Objectives | 11 tech



Specific Objectives

- Review the most recent papers and publications
- Determine the most frequent benefits and/or complications of current techniques.
- Examine the effectiveness of current techniques
- Propose aspects of improvement in the field of currently used aesthetic or reconstructive surgeries, including skin culture for grafting treatment.
- Assessing the psychological impact of these surgical actions on the people undergoing surgery

03 Course Management

These materials have been developed by a team of leading professionals in the surgical field, who work in the most important national and international hospitals. Bringing to the program the experience they have gained throughout their careers. Likewise, also part of this great teaching team are a number of specialists who complete the contents of the course in an interdisciplinary and transversal way that will help the student to acquire complete knowledge and take into account each and every one of the important factors when intervening in cases of patients requiring skin reconstruction after having suffered a burn.

With this training, you will have at your disposal the best teaching staff in the market that will train and guide you towards success in your practice as a facial reconstructive surgeon"

tech 14 | Course Management

International Guest Director

Peter Henderson, M.D. is a reconstructive surgeon and microsurgeon based in New York City who focuses on breast reconstruction and lymphedema treatment. He is Chief Executive Officer and Director of Surgical Services for Henderson Breast Reconstruction. In addition, he is an Associate Professor of Surgery (Plastic and Reconstructive Surgery) and Director of Research at the Icahn School of Medicine at Mount Sinai.

Dr. Henderson received a Bachelor of Fine Arts degree from Harvard University, a medical degree from Weill Cornell Medical College and an MBA from the Stern School of Business at New York University.

He completed his residencies in general surgery and plastic surgery at NewYork-Presbyterian/Weill Cornell. He then completed a fellowship in reconstructive microsurgery at Memorial Sloan Kettering Cancer Center. In addition, he was Chief of Research in the Laboratory of Bioregenerative Medicine and Surgery during his residency in general surgery.

Through a variety of surgical approaches and techniques, he is committed to helping patients restore, maintain or improve their function and appearance. Dr. Henderson's clinical care is supported by his research and scholarly activities in the field of microsurgery and breast reconstruction.

Dr. Henderson is a Fellow of the American College of Surgeons and a member of many professional societies. He is a recipient of the Dicran Goulian Award for Academic Excellence in Plastic Surgery and the Bush Award for Excellence in Vascular Biology. He has authored or co-authored over 75 peer-reviewed publications and textbook chapters, as well as over 120 research abstracts, and has guest lectured nationally and internationally.



Dr. Henderson, Peter

- Director of Surgical Services at Henderson Breast Reconstruction
- Director of Research at Icahn School of Medicine at Mount Sinai
- Chief of Research, Laboratory of Bioregenerative Medicine and Surgery at Memorial Sloan Kettering Cancer Center
- M.D. from Weill Cornell Medical College
- Bachelor of Fine Arts from Harvard University
- Bush Award for Excellence in Vascular Biology

GGG You will have access to a library of multimedia resources 7 days a week, 24 hours a day"

tech 14 | Course Management

Management



Dr. Castro de Rojas, Ligia Irene

- Doctor specialized in Obstetrics and Gynecology
- Professor of Morphophysiology I and II at the Experimental School of Nursing, Faculty of Medicine, Universidad Central de Venezuela.
- Medical School Counselor
- Medical sonographer
- Resident physician at the Palo Negro outpatient clinic
- General Practitioner at Policlínica Coromoto

Dr. Piña Rojas, Juan Luis

- Plastic and reconstructive surgeon. Maracay Central Hospital
- Secretary of Academic Affairs, 2004-2005 period, Student Center, La Morita branch, Carabobo University.
- Chief Resident 2012-2014 Postgraduate of Plastic Surgery Maracay's Central Hospital.
- Academic Teaching Coordinator 2016-2018 postgraduate course in Plastic Surgery, Maracay Central Hospital.
- Postgraduate resident doctor of the 1st level in the department of Surgery at Maracay's central hospital from March 3, 2008 to December 2010. (Position earned by credential competition)
- Academic Teaching Coordinator 2016-2018 postgraduate course in Plastic Surgery, Maracay Central Hospital.

Course Management | 15 tech

Professors

Dr. Piña Aponte, Enzo Raúl

- Oral and Maxillofacial Surgeon
- Oral and Maxillofacial Surgeon in Private Clinic
- Postgraduate Professor of Oral and Maxillofacial Surgery UC-IVSS
- Assistant of the Oral and Maxillofacial Surgery Service "Dr. Atilio Perdomo", University Hospital "Dr. Ángel Larralde"; Valencia, Edo. Carabobo.
- Undergraduate Teaching, Subject "Comprehensive Adult Clinic II",
- Rotation of Oral Surgery, 5th year, School of Dentistry, Carabobo University. Valencia, Edo. Carabobo.

Dr. Rivas Zambrano, Aura Lorena

- Pediatric Infectious Diseases Specialist
- Medical School. Carabobo University, Venezuela. Promotion position: 2. Magna Cum Laude
- Pediatrics Residency at Maracay HospitalCentral de Maracay. Carabobo University, Venezuela
- Pediatric Infectious Diseases Residency at the José Manuel de los Ríos Children's Hospital. Venezuela
- Pediatric Infectiologist. Maracay Central Hospital. Venezuela
- Professor of Pediatric Infectious Diseases. Carabobo University.U Venezuela.
- Lecturer in National and Regional Congresses and Conferences

04 Structure and Content

The structure and contents of this comprehensive curriculum have been designed by a team of professionals knowledgeable about the implications of medical training in the approach to the surgical patient, aware of the relevance of current training and committed to quality teaching through new educational technologies. This extensive compendium of contents will be the main asset of the professional when it comes to deep training in the steps and protocols to follow when performing a surgical intervention with the aim of reconstructing burned skin.

This Postgraduate Certificate in Skin Reconstructive Treatments for Burns includes the most complete and up-to-date scientific program on the market"

tech 18 | Structure and Content

Module 1. Skin Reconstructive Treatments for Burns

- 1.1. Burn Patient
 - 1.1.1. General and Surgical Treatment
 - 1.1.2. Hydration, Monitoring of Renal and Tissue Perfusion
 - 1.1.3. Protection Against Infections
- 1.2. Grafts
 - 1.2.1. Graft Reconstruction Indications
 - 1.2.2. invitro Skin Culture
 - 1.2.3. Operative Technique
- 1.3. Heat Burns
 - 1.3.1. Burn Types, Regions
 - 1.3.2. Treatment and Considerations Prior to Reconstruction
 - 1.3.3. Use of Grafts and Flaps in Pathological Scars
- 1.4. Electrical Burns
 - 1.4.1. Burn Type, Systemic Impact
 - 1.4.2. Consequence and Outlook
 - 1.4.3. Current Restorative Surgery
- 1.5. Radiation Burn
 - 1.5.1. Types and Consequences of Radiation
 - 1.5.2. General Treatment
 - 1.5.3. Current Reconstructive Techniques
- 1.6. Face and Neck Burns
 - 1.6.1. Preliminary Behavior and Treatments
 - 1.6.2. Reconstructive and Cosmetic Surgeries
 - 1.6.3. Current Reconstruction and Treatment Techniques
- 1.7. Upper Limb Burns
 - 1.7.1. Reconstructive Arm and Forearm Surgery
 - 1.7.2. Hand Reconstructive Surgery
 - 1.7.3. Update in Hand Treatment and Surgery





Structure and Content | 19 tech

- 1.8. Lower Limb Burns
 - 1.8.1. Reconstructive Leg and Thigh Surgery
 - 1.8.2. Reconstructive Foot Surgery
 - 1.8.3. New Trends in Reconstructive Surgery
- 1.9. Genital Burns
 - 1.9.1. Treatment and Reconstruction of External Genitalia
 - 1.9.2. Implants and Grafts in the Female Genital Area
 - 1.9.3. Implants and Grafts in the Male Genital Area
- 1.10. Generalities about the Legal Implications of Genital Reconstructive Surgery.
 - 1.10.1. Importance of Taking a Complete and Thorough Medical History
 - 1.10.2. Importance of the Psychological Examination of the Patient
 - 1.10.3. Informed Consent. Legal Involvement
 - 1.10.4. Liability Insurance

6 6 A unique, key, and decisive training experience to boost your professional development"

05 **Methodology**

This training provides you with a different way of learning. Our methodology uses a cyclical learning approach: *Re-learning*.

This teaching system is used in the most prestigious medical schools in the world, and major publications such as the **New England Journal of Medicine** have considered it to be one of the most effective.



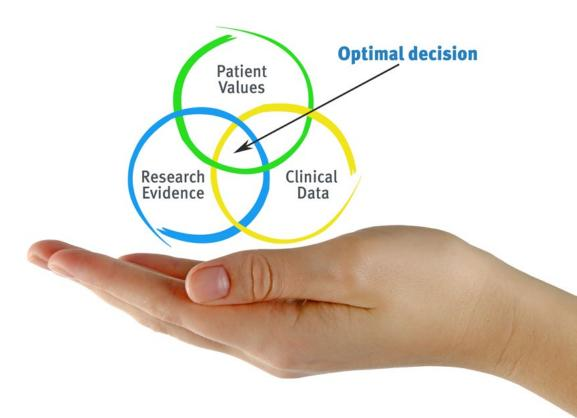
Discover Re-learning, a system that abandons conventional linear learning, to take you through cyclical teaching systems: a way of learning that has proven to be extremely effective, especially in subjects that require memorization"

tech 24 | Methodology

At TECH we use the Case Method

In a given situation, what would you do? Throughout the program you will be presented with multiple simulated clinical cases based on real patients, where you will have to investigate, establish hypotheses and, finally, resolve the situation. There is abundant scientific evidence on the effectiveness of the method. Specialists learn better, faster, and more sustainably over time.

With TECH you can experience a way of learning that is shaking the foundations of traditional universities around the world.



According to Dr. Gérvas, the clinical case is the annotated presentation of a patient, or group of patients, which becomes a "case", an example or model that illustrates some peculiar clinical component, either because of its teaching potential or because of its uniqueness or rarity. It is essential that the case is based on current professional life, trying to recreate the real conditions in the physician's professional practice.

Did you know that this method was developed in 1912 at Harvard for law students? The case method consisted of presenting students with real-life, complex situations for them to make decisions and justify their decisions on how to solve them. In 1924, Harvard adopted it as a standard teaching method"

The effectiveness of the method is justified by four fundamental achievements:

1. Students who follow this method not only grasp concepts, but also develop their mental capacity by evaluating real situations and applying their knowledge.

2. The learning process has a clear focus on practical skills that allow the student to better integrate into the real world.

3. Ideas and concepts are understood more efficiently, given that the example situations are based on real-life.

 Students like to feel that the effort they put into their studies is worthwhile. This then translates into a greater interest in learning and more time dedicated to working on the course.



tech 26 | Methodology

Re-Learning Methodology

At TECH we enhance the Harvard case method with the best 100% online teaching methodology available: Re-learning.

Our University is the first in the world to combine the study of clinical cases with a 100% online learning system based on repetition, combining a minimum of 8 different elements in each lesson, which represent a real revolution with respect to simply studying and analyzing cases.

The physician will learn through real cases and by solving complex situations in simulated learning environments. These simulations are developed using state-of-theart software to facilitate immersive learning.



Methodology | 27 tech

At the forefront of world teaching, the Re-learning method has managed to improve the overall satisfaction levels of professionals who complete their studies, with respect to the quality indicators of the best Spanish-speaking online university (Columbia University).

With this methodology we have trained more than 250,000 physicians with unprecedented success, in all clinical specialties regardless of the surgical load. All this in a highly demanding environment, where the students have a strong socioeconomic profile and an average age of 43.5 years.

Re-learning will allow you to learn with less effort and better performance, involving you more in your training, developing a critical mindset, defending arguments, and contrasting opinions: a direct equation to success.

In our program, learning is not a linear process, but rather a spiral (we learn, unlearn, forget, and re-learn). Therefore, we combine each of these elements concentrically.

The overall score obtained by our learning system is 8.01, according to the highest international standards.



tech 28 | Methodology

In this program you will have access to the best educational material, prepared with you in mind:



Study Material

All teaching material is produced by the specialists who teach the course, specifically for the course, so that the teaching content is highly specific and precise.

20%

15%

3%

15%

This content is then adapted in an audiovisual format that will create our way of working online, with the latest techniques that allow us to offer you high quality in all of the material that we provide you with.



Latest Techniques and Procedures on Video

We introduce you to the latest techniques, to the latest educational advances, to the forefront of current medical techniques. All this, in first person, with the maximum rigor, explained and detailed for your assimilation and understanding. And best of all, you can watch them as many times as you want.



Interactive Summaries

We present the contents attractively and dynamically in multimedia lessons that include audio, videos, images, diagrams, and concept maps in order to reinforce knowledge.

This unique multimedia content presentation training system was awarded by Microsoft as a "European Success Story".



Additional Reading

Recent articles, consensus documents, international guides. in our virtual library you will have access to everything you need to complete your training.

Methodology | 29 tech



Expert-Led Case Studies and Case Analysis

Effective learning ought to be contextual. Therefore, we will present you with real case developments in which the expert will guide you through focusing on and solving the different situations: a clear and direct way to achieve the highest degree of understanding.

20%

3%

7%

17%



Testing & Re-testing

We periodically evaluate and re-evaluate your knowledge throughout the program, through assessment and self-assessment activities and exercises: so that you can see how you are achieving your goals.



Classes

There is scientific evidence suggesting that observing third-party experts can be useful.

Learning from an expert strengthens knowledge and memory, and generates confidence in our future difficult decisions.



Quick Action Guides

We offer you the most relevant contents of the course in the form of worksheets or quick action guides. A synthetic, practical, and effective way to help you progress in your learning.

06 **Certificate**

Through a different and stimulating learning experience, you will be able to acquire the necessary skills to take a big step in your training. An opportunity to progress, with the support and monitoring of a modern and specialized university, which will propel you to another professional level.



66

Include in your training a Course in Skin Reconstructive Treatments in Burns: a highly qualified added value for any medical professional"

tech 30 | Certificate

This **Postgraduate Certificate in Skin Reconstructive Treatments for Burns includes** the most complete and up-to-date scientific program on the market.

After the student has passed the assessments, they will receive their corresponding **Postgraduate Certificate** issued by **TECH Technological University via tracked delivery.**

The diploma issued by **TECH Technological University** will reflect the qualification obtained in the Postgraduate Certificate, and meets the requirements commonly demanded by job exchanges, competitive examinations and professional career evaluation committees.

Title: Postgraduate Certificate in Skin Reconstructive Treatments for Burns Official N° of Hours: 150 h.



*Apostille Convention. In the event that the student wishes to have their paper diploma issued with an apostille, TECH EDUCATION will make the necessary arrangements to obtain it, at an additional cost.

technological university Postgraduate Certificate Skin Reconstructive **Treatments for Burns** » Modality: online » Duration: 12 months » Certificate: TECH Technological University » Dedication: 16h/week » Schedule: at your own pace » Exams: online

Postgraduate Certificate Skin Reconstructive Treatments for Burns

