



Postgraduate Certificate

Restrictive Respiratory
Pathology in
Rehabilitation Medicine

Course Modality: Online

Duration: 6 weeks

Certificate: TECH - Technological University

6 ECTS Credits

Teaching Hours: 150 hours

Website: www.techtitute.com/us/medicine/postgraduate-certificate/restrictive-respiratory-pathology-rehabilitation-medicine

Index

p. 28

Certificate





tech 06 | Introduction

This Postgraduate Certificate in Restrictive Respiratory Pathology will allow rehabilitation physicians to gain in-depth knowlegde of the pathophysiological characteristics of these diseases for their correct exploration and management, as well as to apply the most innovative treatments that allow the patient's recovery or the improvement of their quality of life.

To this end, it is essential for rehabilitation physicians to have a thorough knowledge of the different pathologies they can deal with in their daily practice, taking into account the difference between all restrictive pathologies and their therapeutic approach.

Respiratory physiotherapy is part of physiotherapy, but focusing on the pathophysiology of the respiratory system, both medical and surgical, requiring a demanding knowledge of the respiratory system and the existing techniques for its treatment, healing and stabilization. Highly trained professionals are required to offer personalized treatments that allow patients to recover effectively.

The Postgraduate Certificate has specialised teaching staff in Respiratory Physiotherapy, who contribute both their practical experience from their day-to-day work in practice, as well as their extensive experience in teaching at a national and international level. In addition, it has the advantage of being a 100% online training, so the student can decide from where to study and at what time. This way, you will be able to flexibly self-direct your study hours.

This **Postgraduate Certificate in Restrictive Respiratory Pathology in Rehabilitation Medicine** contains the most complete and up-to-date scientific program on the market.

The most important features of the program include:

- Clinical cases presented by experts in Respiratory Physiotherapy.
- The graphic, schematic, and eminently practical contents with which they are created, provide scientific and healthcare training on those medical disciplines that are essential to professional practice.
- The presentation of practical workshops on procedures and techniques.
- An algorithm-based interactive learning system for decision-making in the clinical situations presented throughout the course.
- Action protocols and clinical practice guidelines, which cover the most important and latest developments in this specialist area.
- Theoretical lessons, questions to the expert, debate forums on controversial topics, and individual reflection assignments.
- * Special emphasis on test-based medicine and research methodologies.
- Content that is accessible from any fixed or portable device with an Internet connection.



This Postgraduate Certificate is the best option you can find to increase your knowledge about Respiratory Physiotherapy and add a plus to your professional career"



This program is the best investment you can make when studying a specialist course to update your knowledge in Respiratory Physiotherapy"

The teaching staff includes a team of prestigious urologists, who bring their experience to this training program, as well as renowned specialists from leading scientific societies.

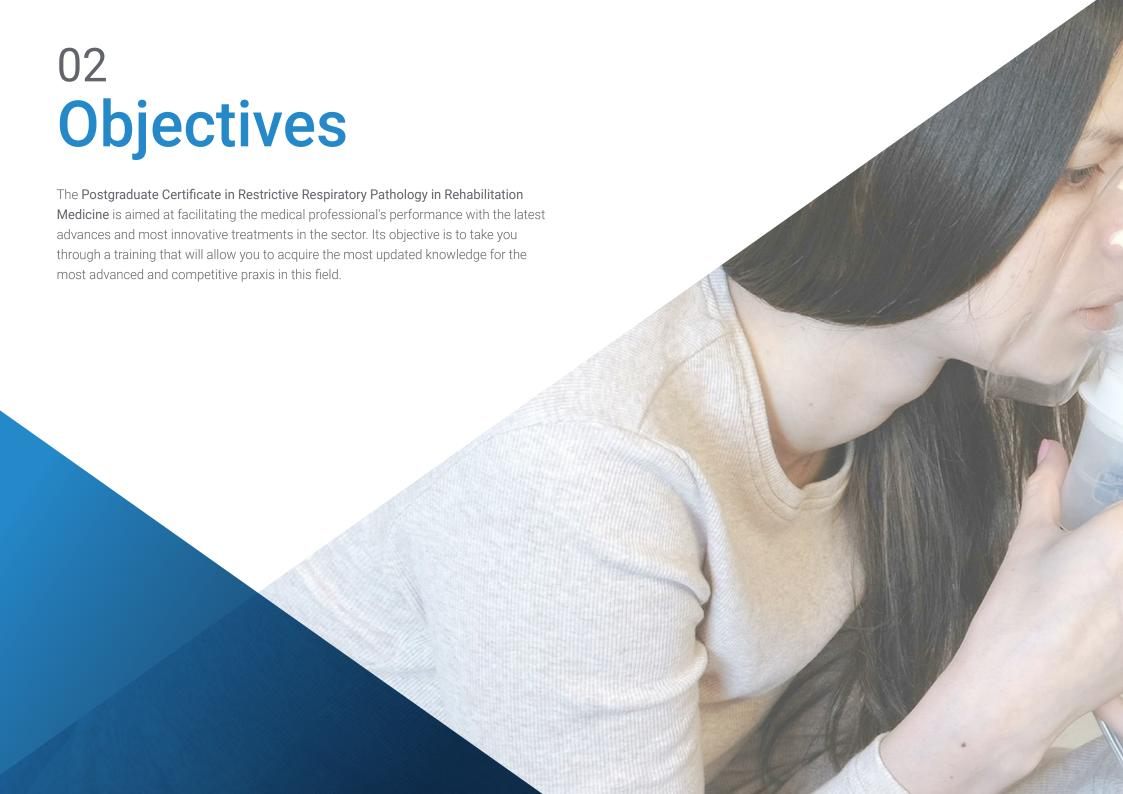
The multimedia content, developed with the latest educational technology, will provide the professional with situated and contextual learning, i.e., a simulated environment that will provide an immersive training experience designed to train for real-life situations.

This program is designed around Problem Based Learning, whereby the physician must try to solve the different professional practice situations that arise during the academic year. For this reason, you will be assisted by an innovative, interactive video system created by renowned and experienced experts in the field of Respiratory Physiotherapy with extensive teaching experience.

Do not hesitate to take this training with us. You will find the best teaching material with virtual lessons

This 100% online course will allow you to combine your studies with your professional work while expanding your knowledge in this field







tech 10 | Objectives



General Objectives

- Promote specialization in respiratory physiotherapy.
- Update physician's knowledge and abiltiy to manage physiotherapy in different patients with respiratory pathologies.
- Possess knowledge of the pathophysiology and advanced exploration of the respiratory system.
- Execute, direct and coordinate the respiratory physiotherapy intervention plan for each patient.





Specific Objectives

- Gain in-depth knowledge of the pathophysiological characteristics for its correct exploration.
- Apply the most effective treatment for restrictive pathologies.
- Gain a deeper understanding of the difference between all restrictive pathologies and their therapeutic approach.



Highly specialized objectives in a training course created to train the best professionals in Respiratory Physiotherapy"








tech 14 | Course Management

Management



García Coronado, Luis Pablo

- Physiotherapist at La Paz University Hospital
- Supervisor of the Physiotherapy Department at La Paz University Hospital.
- Specialist in sports Physiotherapy, Re-training, electrotherapy, Pilates and Therapeutic exercise.
- Director at Fisioespaña C. B.
- · Director at Fisioganas S.L.
- Director at Pilates Wellness & Beauty S.L.

Professors

Álvarez Gonzalo, Verónica

- Physiotherapist at La Paz University Hospital. Children's Hospital. In the field of Pediatric Rehabilitation.
- Diploma in Physiotherapy. Pontific University Comillas, Madrid.
- Guadarrama Hospital (Health of the Community of Madrid). Neurorehabilitation in medium-stay patients.
- El Vellón Balompié Football Club. Sports physiotherapy.
- Physiotherapy and Rehabilitation (FISIONORTE)







tech 18 | Structure and Content

Module 1. Restrictive Pathologies

- 1.1. Introduction to Restrictive Pathology
 - 1.1.1. Theoretical Framework
 - 1.1.2. Clinical Characteristics
- 1.2. Alterations of the Thoracic Cage
 - 1.2.1. Chest Morphology
 - 1.2.2. Respiratory Pattern and Thoracic-Abdominal Movement
 - 1.2.3. Types of Alterations
- 1.3. Diaphragm and Respiratory Muscles Diseases
 - 1.3.1. Pathophysiological Characteristics
 - 1.3.2. Exploration
 - 1.3.3. Treatment
- 1.4. Pleural Effusion
 - 1.4.1. Pathophysiological Manifestations
 - 1.4.2. Exploration
 - 1.4.3. Treatment
- 1.5. Pneumothorax
 - 1.5.1. Clinical Characteristics
 - 1.5.2. Exploration
 - 1.5.3. Treatment
- 1.6. Diffuse Infectious Diseases (Tuberculosis, Abscess, Pneumonia)
 - 1.6.1. Clinical Characteristics
 - 1.6.2. Exploration
 - 1.6.3. Treatment
- 1.7. Idiopathic Pulmonary Fibrosis
 - 1.7.1. Pathophysiological Characteristics
 - 1.7.2. Exploration
 - 1.7.3. Treatment





Structure and Content | 19 tech

- Sarcoidosis and Pneumoconiosis
 - 1.8.1. Pathophysiological Manifestations
 - 1.8.2. Exploration
 - 1.8.3. Treatment
- 1.9. Neuromuscular Diseases
 - 1.9.1. Clinical Characteristics
 - 1.9.2. Exploration
 - 1.9.3. Treatment



A unique, key, and decisive training experience to boos training experience to boost your professional development"



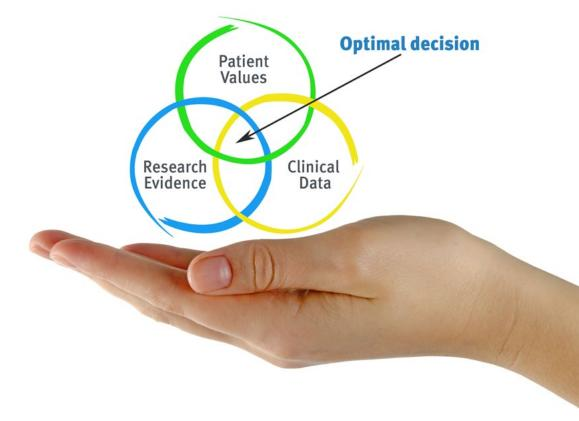


tech 22 | Methodology

At TECH we use the Case Method

In a given situation, what would you do? Throughout the program you will be presented with multiple simulated clinical cases based on real patients, where you will have to investigate, establish hypotheses and, finally, resolve the situation. There is abundant scientific evidence on the effectiveness of the method. Specialists learn better, faster, and more sustainably over time.

With TECH you can experience a way of learning that is shaking the foundations of traditional universities around the world



According to Dr. Gérvas, the clinical case is the annotated presentation of a patient, or group of patients, which becomes a "case", an example or model that illustrates some peculiar clinical component, either because of its teaching potential or because of its uniqueness or rarity. It is essential that the case is based on current professional life, trying to recreate the real conditions in the physician's professional practice.



Did you know that this method was developed in 1912 at Harvard for law students? The case method consisted of presenting students with real-life, complex situations for them to make decisions and justify their decisions on how to solve them. In 1924, Harvard adopted it as a standard teaching method"

The effectiveness of the method is justified by four fundamental achievements:

- 1. Students who follow this method not only grasp concepts, but also develop their mental capacity by evaluating real situations and applying their knowledge.
- **2.** The learning process has a clear focus on practical skills that allow the student to better integrate into the real world.
- 3. Ideas and concepts are understood more efficiently, given that the example situations are based on real-life.
- 4. Students like to feel that the effort they put into their studies is worthwhile.

 This then translates into a greater interest in learning and more time dedicated to working on the course.





Re-learning Methodology

At TECH we enhance the Harvard case method with the best 100% online teaching methodology available: Re-learning.

Our University is the first in the world to combine the study of clinical cases with a 100% online learning system based on repetition, combining a minimum of 8 different elements in each lesson, which represent a real revolution with respect to simply studying and analyzing cases.

The physician will learn through real cases and by solving complex situations in simulated learning environments. These simulations are developed using state-of-theart software to facilitate immersive learning



Methodology | 25 tech

At the forefront of world teaching, the Re-learning method has managed to improve the overall satisfaction levels of professionals who complete their studies, with respect to the quality indicators of the best Spanish-speaking online university (Columbia University).

With this methodology we have trained more than 250,000 physicians with unprecedented success, in all clinical specialties regardless of the surgical load. All this in a highly demanding environment, where the students have a strong socio-economic profile and an average age of 43.5 years.

Re-learning will allow you to learn with less effort and better performance, involving you more in your training, developing a critical mindset, defending arguments, and contrasting opinions: a direct equation to success

In our program, learning is not a linear process, but rather a spiral (we learn, unlearn, forget, and re-learn). Therefore, we combine each of these elements concentrically.

The overall score obtained by our learning system is 8.01, according to the highest international standards.

In this program you will have access to the best educational material, prepared with you in mind:



Study Material

All the teaching materials are specifically created for the course, by specialists who teach on the course, so that the teaching content is highly specific and precise.

This content is then adapted in an audiovisual format that will create our way of working online, with the latest techniques that allow us to offer you high quality in all of the material that we provide you with.



Latest Techniques and Procedures on Video

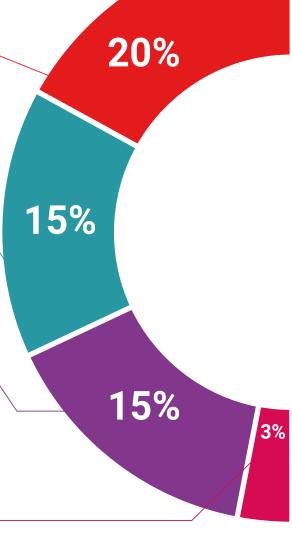
We introduce you to the latest techniques, to the latest educational advances, to the forefront of current medical techniques. All this, in first person, with the maximum rigor, explained and detailed for your assimilation and understanding. And best of all, you can watch them as many times as you want.



Interactive Summaries

We present the contents attractively and dynamically in multimedia lessons that include audio, videos, images, diagrams, and concept maps in order to reinforce knowledge.

This unique multimedia content presentation training system was awarded by Microsoft as a "European Success Story".





Additional Reading

Recent articles, consensus documents, international guides. in our virtual library you will have access to everything you need to complete your training.





Testing & Re-Testing

understanding.



We periodically evaluate and re-evaluate your knowledge throughout the program, through assessment and self-assessment activities and exercises: so that you can see how you are achieving your goals.

Classes



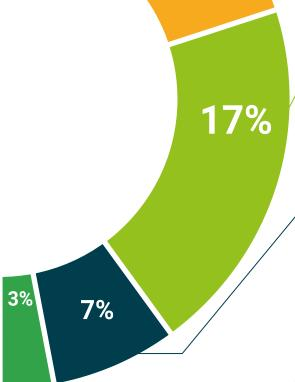
There is scientific evidence suggesting that observing third-party experts can be useful.

Learning from an expert strengthens knowledge and memory and generates confidence in our future difficult decisions.

Quick Action Guides



We offer you the most relevant contents of the course in the form of worksheets or quick action guides. A synthetic, practical, and effective way to help you progress in your learning.







tech 30 | Certificate

This **Postgraduate Certificate in Restrictive Respiratory Pathology in Rehabilitation Medicine** contains the most complete and up-to-date scientific program on the market.

After students have passed the evaluations, they will receive their corresponding **Postgraduate Certificate** issued by **TECH Technological University** via tracked delivery*.

The certificate issued by **TECH Technological University** will specify the qualification obtained through the Postgraduate Certificate, and meets the requirements commonly demanded by labor exchanges, competitive examinations, and professional career evaluation committees.

Title: Postgraduate Certificate in Restrictive Respiratory Pathology in Rehabilitation Medicine

ECTS: 6

Official Number of Hours: 150



^{*}Apostille Convention. In the event that the student wishes to have their paper diploma Apostilled, CEU EDUCATION will make the necessary arrangements to obtain it at an additional cost of €140 plus shipping costs of the Apostilled diploma.

health confidence people information tutors guarantee assessment teaching technology teaming



Postgraduate Certificate

Restrictive Respiratory
Pathology in
Rehabilitation Medicine

Course Modality: Online

Duration: 6 weeks

Certificate: TECH - Technological University

6 ECTS Credits

Teaching Hours: 150 hours

