



Postgraduate Certificate

Respiratory Emergencies in Primary Care

» Modality: online

» Duration: 6 weeks

» Certificate: TECH Technological University

» Dedication: 8h/week

» Schedule: at your own pace

» Exams: online

Website: www.techtitute.com/us/medicine/postgraduate-certificate/respiratory-emergencies-primary-care

Index

06

Certificate

p. 30





tech 06 | Introduction

Primary Care represents the gateway to the health system, sometimes receiving patients with potentially serious conditions that require immediate and complex action, generally with limited resources, which makes the role of family physicians a crucial one.

This Postgraduate Certificate in Respiratory Emergencies in Primary Care is a complete program that includes comprehensive systematized action plans for the most common respiratory emergencies that family physicians face in their daily clinical practice. From caring for patients with respiratory infections to accidental airway obstructions, physicians must act promptly and diligently to preserve patient well-being and integrity. By updating with this program, professionals will increase their accuracy and swiftness in decision making.

This Postgraduate Certificate is designed so that the physician can be updated to undertake quality medical care for respiratory emergencies in the context of primary health care.

66

Update your knowledge through the Postgraduate Certificate in Respiratory Emergencies in Primary Care, in a practical way and adapted to your needs" This **Postgraduate Certificate in Respiratory Emergencies in Primary Care** contains the most complete and up-to-date scientific program on the market. The most important features include:

- Clinical cases presented by experts in the different specialties.
- The graphic, schematic, and practical contents with which they are created, provide scientific and practical information on the disciplines that are essential for professional practice.
- Diagnostic and therapeutic innovations in the most frequent respiratory emergencies in the primary health care setting; it also incorporates patient management for acute dyspnea, COPD, pneumonia, PTE or pneumothorax.
- Presentation of procedures, diagnosis, and treatment techniques. With the completion of the BIPAP non-invasive mechanical ventilation workshop
- An algorithm-based interactive learning system for decision-making in the clinical situations presented throughout the course.
- With a special emphasis on evidence-based medicine and research methodologies in emergencies.
- All of this will be complemented by theoretical lessons, questions to the expert, debate forums on controversial topics, and individual reflection assignments.
- Content that is accessible from any fixed or portable device with an Internet connection

Introduction | 07 tech



This Postgraduate Certificate is the best investment you can make when selecting a refresher program, for two reasons: in addition to updating your knowledge of Respiratory Emergencies in Primary Care, you will obtain a qualification from TECH Technological University"

Forming part of the teaching staff is a group of professionals in the field of primary care emergencies, who bring to this specialization their work experience, as well as renowned specialists recognized by esteemed scientific communities.

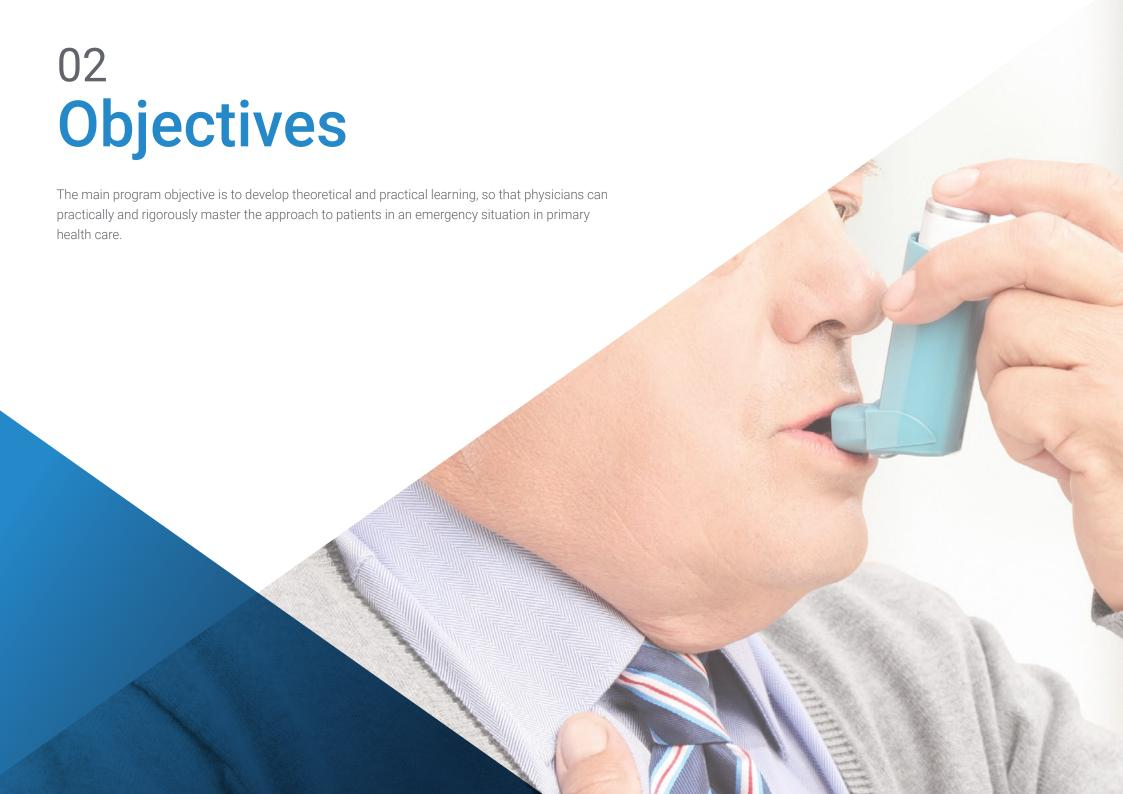
The multimedia content developed with the latest educational technology will provide the professional with situated and contextual learning, i.e., a simulated environment that will provide an immersive training program to train in real situations.

This program is designed around Problem-Based Learning, whereby the physician must try to solve the different professional practice situations that arise throughout the program. For this reason, you will be assisted by an innovative, interactive video system created by renowned experts in the field of the primary health care emergencies with extensive teaching experience.

This Postgraduate Certificate includes real clinical cases and exercises to bring the development of the program closer to clinical practice.

Take the opportunity to update your knowledge of respiratory emergencies to improve patient care.







tech 10 | Objectives



General Objective

• Get up to date with the diagnostic and therapeutic procedures for the most frequent urgent and emergency situations that doctors usually deal with in primary care



Seize the opportunity and take the step to get up to date on the latest developments in respiratory emergencies in primary care.





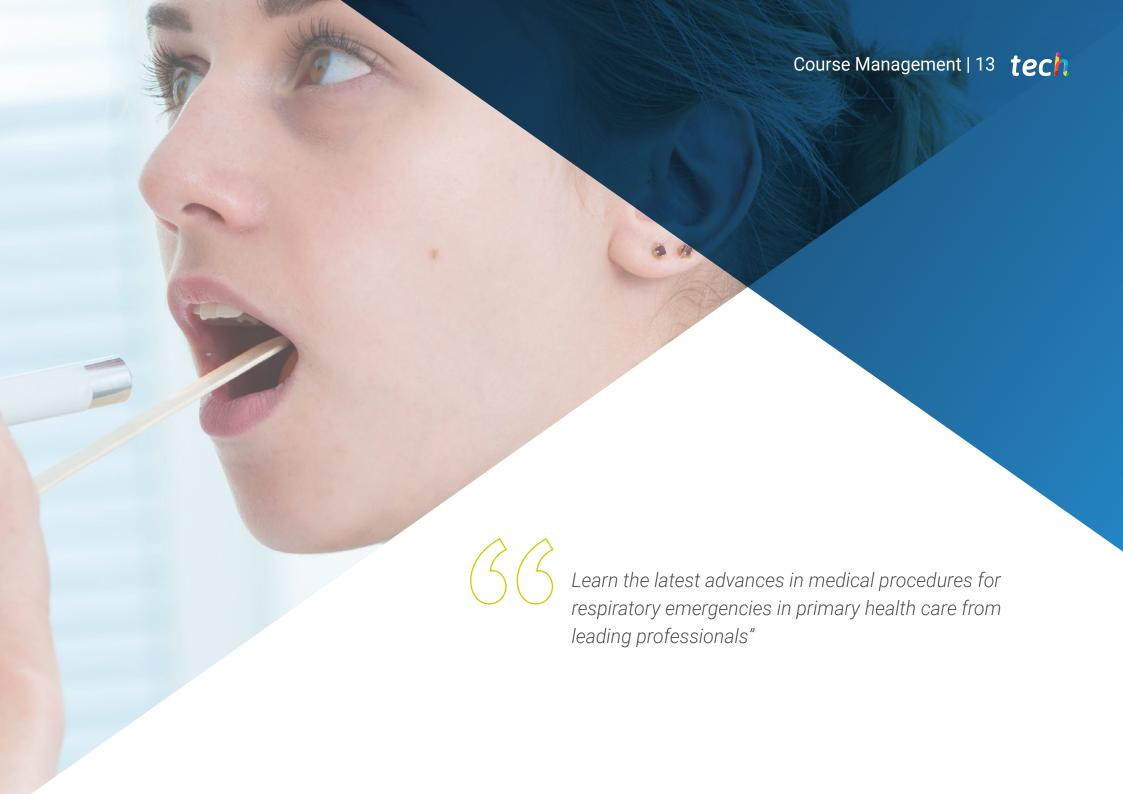


Specific Objectives

- Define proper use of pulse oximetry and capnography devices
- Get up to date on treatment to resolve an acute decompensation in a dyspneic patient
- Recognize the differential diagnosis between the asthmatic patient, bronchospasm, and exacerbation of chronic obstructive pulmonary disease
- Review the pathophysiology involved in an asthmatic crisis
- Use pharmacological treatment measures in pneumonia
- Identify the main clinical signs and symptoms of pneumothorax
- Identify the signs and symptoms of massive pulmonary embolism
- Differentiate the different levels of health care in a patient with hemoptysis and assess the criteria for hospital referral







International Guest Director

As National Director of Clinical Innovation at US Acute Care Solutions, Jesse M. Pines, M.D., is one of the most recognized figures in the Emergency Medicine and Healthcare Services field. In fact, his accomplishments include the creation and execution of the first governmental alternative payment model (ED EQUIP, in Maryland) to reduce the total cost of care. In addition, he leads the development and implementation of Telemedicine programs covering a wide variety of specialties, including the ER, Psychiatry and Intensive Care Units, among others.

His extensive experience in medical leadership, large database study design and Big Data research has led him to publish over 350 peer-reviewed articles and writing seven books in these areas. His work has been recognized internationally in various reputable media outlets, including TIME Magazine, the Wall Street Journal and Slate Magazine.

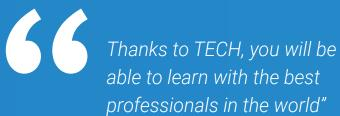
His more than two decades of experience have earned him several leadership positions at George Washington University. Among them, he was the Director of the Center for Health Innovation and Research, also leading the Research Fellowship program and the Center for Healthcare Quality.

Therefore, throughout his career, Dr. Jesse M. Pines has received multiple awards, both for the articles he has published and for his own work and contribution to the field of Emergency Medicine. He is also the Chair of the American College of Emergency Physicians (ACEP) Task Force on New Practice Models, holding various positions in ACEP, the Society for Academic Emergency Medicine and the American Academy of Emergency Medicine.



Dr. M. Pines, Jesse

- National Director of Clinical Innovation at US Acute Care Solutions, United States.
- Emergency Physician at Allegheny Health Network
- Professor of Emergency Medicine at The George Washington University, USA
- Professor of Emergency Medicine at Drexel University
- Director of the Medical Research Fellowship Program at The George Washington University
- Director of the George Washington University Center for Health Research and Innovation
- M.D., Georgetown University
- Master of Business Administration from Georgetown University
- M.S. in Clinical Epidemiology from the University of Pennsylvania



tech 16 | Course Management

Management



Dr. Vicente Fco Roig D´Cunha-Kamath

- Degree in Medicine from the University of Valencia
- Specialist via MIR in Family and Community Medicine
- Assistant Physician of the Emergency Medicine Department at the Clinical University Hospital of Valencia
- Professor of Human Anatomy at the European University of Valencia.
- Physician at the Valencia Health and Community Foundation.
- Doctor for the ASCIRES group

Professors

Dr. Brasó Aznar, José Vicente

- Hospital Emergency Physician
- Associate Professor of Emergency Medicine at the Faculty of Medicine of the University of Valencia.
- Head of Department Emergency Medicine. Ribera University Hospital



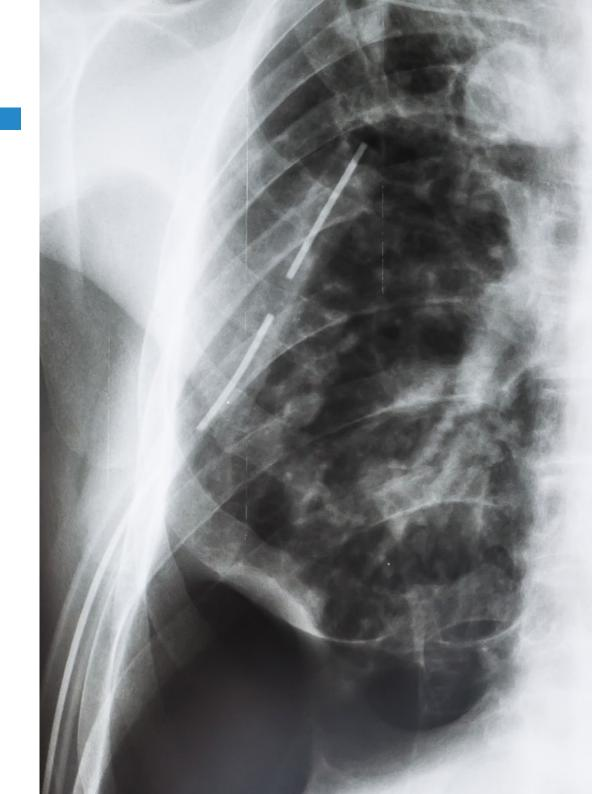




tech 20 | Structure and Content

Module 1. Pneumological Emergencies

- 1.1. Acute Dyspnea
- 1.2. Acute Chronic Obstructive Pulmonary Disease (COPD)
- 1.3. Acute Bronchial Asthma
- 1.4. Pneumonia
- 1.5. Pneumothorax
- 1.6. Pulmonary Thromboembolism (PTE)
- 1.7. Hemoptysis.
- 1.8. Workshop: Non-Invasive Mechanical Ventilation BIPAP

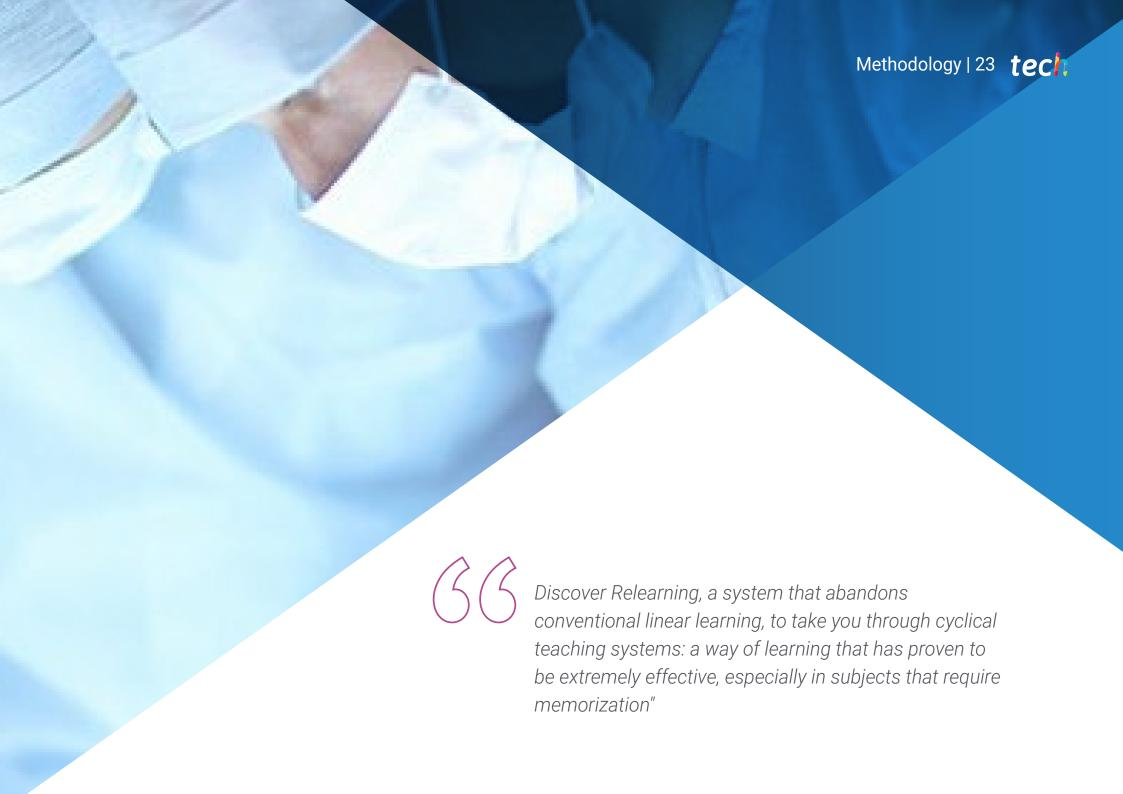




A unique, key, and decisive program to boost your prof program to boost your professional development"







tech 24 | Methodology

At TECH, we use the Case Method

What should a professional do in a given situation? Throughout the program, students will face multiple simulated clinical cases, based on real patients, in which they will have to do research, establish hypotheses, and ultimately resolve the situation. There is an abundance of scientific evidence on the effectiveness of the method. Specialists learn better, faster, and more sustainably over time.

With TECH you will experience a way of learning that is shaking the foundations of traditional universities around the world.



According to Dr. Gérvas, the clinical case is the annotated presentation of a patient, or group of patients, which becomes a "case", an example or model that illustrates some peculiar clinical component, either because of its teaching power or because of its uniqueness or rarity. It is essential that the case is based on current professional life, trying to recreate the real conditions in the physician's professional practice.



Did you know that this method was developed in 1912, at Harvard, for law students? The case method consisted of presenting students with real-life, complex situations for them to make decisions and justify their decisions on how to solve them. In 1924, Harvard adopted it as a standard teaching method.

The effectiveness of the method is justified by four fundamental achievements:

- Students who follow this method not only achieve the assimilation of concepts, but also a development of their mental capacity, through exercises that evaluate real situations and the application of knowledge.
- 2. Learning is solidly translated into practical skills that allow the student to better integrate into the real world.
- 3. Ideas and concepts are understood more efficiently, given that the example situations are based on real-life.
- 4. Students like to feel that the effort they put into their studies is worthwhile. This then translates into a greater interest in learning and more time dedicated to working on the course.






Relearning Methodology

TECH effectively combines the Case Study methodology with a 100% online learning system based on repetition, which combines 8 different teaching elements in each lesson.

We enhance the Case Study with the best 100% online teaching method: Relearning.

Professionals will learn through real cases and by resolving complex situations in simulated learning environments. These simulations are developed using state-of-theart software to facilitate immersive learning.



Methodology | 27 tech

At the forefront of world teaching, the Relearning method has managed to improve the overall satisfaction levels of professionals who complete their studies, with respect to the quality indicators of the best online university (Columbia University).

With this methodology, more than 250,000 physicians have been trained with unprecedented success in all clinical specialties regardless of surgical load. Our pedagogical methodology is developed in a highly competitive environment, with a university student body with a strong socioeconomic profile and an average age of 43.5 years old.

Relearning will allow you to learn with less effort and better performance, involving you more in your specialization, developing a critical mindset, defending arguments, and contrasting opinions: a direct equation to success.

In our program, learning is not a linear process, but rather a spiral (learn, unlearn, forget, and re-learn). Therefore, we combine each of these elements concentrically.

The overall score obtained by TECH's learning system is 8.01, according to the highest international standards.

tech 28 | Methodology

This program offers the best educational material, prepared with professionals in mind:



Study Material

All teaching material is produced by the specialists who teach the course, specifically for the course, so that the teaching content is highly specific and precise.

These contents are then adapted in audiovisual format, to create the TECH online working method. All this, with the latest techniques that offer high-quality pieces in each and every one of the materials that are made available to the student.



Surgical Techniques and Procedures on Video

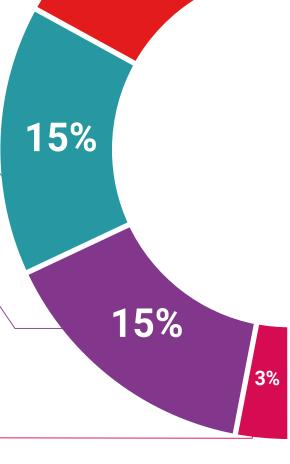
TECH introduces students to the latest techniques, the latest educational advances and to the forefront of current medical techniques. All of this in direct contact with students and explained in detail so as to aid their assimilation and understanding. And best of all, you can watch the videos as many times as you like.



Interactive Summaries

The TECH team presents the contents attractively and dynamically in multimedia lessons that include audio, videos, images, diagrams, and concept maps in order to reinforce knowledge.

This exclusive educational system for presenting multimedia content was awarded by Microsoft as a "European Success Story".





Additional Reading

Recent articles, consensus documents and international guidelines, among others. In TECH's virtual library, students will have access to everything they need to complete their course.

Expert-Led Case Studies and Case Analysis

Effective learning ought to be contextual. Therefore, TECH presents real cases in which the expert will guide students, focusing on and solving the different situations: a clear and direct way to achieve the highest degree of understanding.



Testing & Retesting

We periodically evaluate and re-evaluate students' knowledge throughout the program, through assessment and self-assessment activities and exercises, so that they can see how they are achieving their goals.



Classes

There is scientific evidence on the usefulness of learning by observing experts.

The system known as Learning from an Expert strengthens knowledge and memory, and generates confidence in future difficult decisions.



Quick Action Guides

TECH offers the most relevant contents of the course in the form of worksheets or quick action guides. A synthetic, practical, and effective way to help students progress in their learning.



17% 7%

20%





tech 32 | Certificate

This **Postgraduate Certificate in Respiratory Emergencies in Primary Care** contains the most complete and up-to-date scientific program on the market.

After the student has passed the assessments, they will receive their corresponding **Postgraduate Certificate** issued by **TECH Technological University** via tracked delivery.

The diploma issued by will reflect the qualification obtained in the Postgraduate Certificate, and meets the requirements commonly demanded by labor exchanges, competitive examinations, and professional career evaluation committees.

Title: Postgraduate Certificate in Respiratory Emergencies in Primary Care N.º of Hours: 100 hours.



^{*}Apostille Convention. In the event that the student wishes to have their paper diploma issued with an apostille, TECH EDUCATION will make the necessary arrangements to obtain it, at an additional cost.

salud confianza personas salud confianza personas educación información tutores garantía acreditación enseñanza instituciones tecnología aprendizaj



Postgraduate Certificate

Respiratory Emergencies in Primary Care

- » Modality: online
- » Duration: 6 weeks
- » Certificate: TECH Technological University
- » Dedication: 8h/week
- » Schedule: at your own pace
- » Exams: online

