



### Postgraduate Certificate

### Psychogenic Dysphagia

» Modality: online

» Duration: 6 weeks

» Certificate: TECH Global University

» Credits: 6 ECTS

» Schedule: at your own pace

» Exams: online

Website: www.techtitute.com/us/medicine/postgraduate-certificate/psychogenic-dysphagia

## Index

 $\begin{array}{c|c} 01 & 02 \\ \hline & & \\ \hline &$ 

06 Certificate

p. 28



Recent studies conclude that Psychogenic Dysphagia can be triggered by emotional factors such as stress, anxiety, depression or traumatic experiences. In some cases, it may be associated with eating disorders such as anorexia nervosa or bulimia. For this reason it is important for the physician to keep up-to-date with the latest advances and case studies on this pathology, in order to provide adequate treatment. With this in mind, TECH has developed a 100% online program that will provide the professional with the most rigorous and cutting-edge knowledge required to treat this condition. All this condensed in an exclusive program taught 100% online that gives you the necessary flexibility to reconcile family, work and professional updating.



### tech 06 | Introduction

Psychogenic Dysphagia is a rare swallowing disorder that is not due to physical or structural causes, but rather to psychological and emotional factors. Unlike the pathology caused by physical problems in the digestive system, the psychogenic one originates in the mind and may be associated with anxiety disorders, depression or stress. Symptoms can range from a feeling of obstruction in the throat to a total inability to swallow, which can have a significant impact on the quality of life and nutrition of sufferers.

Diagnosis of this pathology can be challenging, as it relies on ruling out other organic causes and identifying underlying psychological factors. For this reason, a thorough assessment that considers both physical and psychiatric aspects is essential to reach an accurate diagnosis.

Consequently, treatment of this condition focuses on addressing the factors that contribute to the disorder. This involves the use of psychological therapy, such as cognitive-behavioral therapy, to work on the dysfunctional thought patterns and behaviors related to Dysphagia. In addition, relaxation and stress management techniques can be used to reduce anxiety and improve swallowing function.

To achieve this goal, a Postgraduate Certificate in Psychogenic Dysphagia has been developed, which is presented in a completely virtual format, with first class resources. All this is gathered in a digital library accessible anytime, anywhere, without limitations. This methodology, together with the implementation of the Relearning approach developed by TECH, will ensure that the student acquires knowledge more effectively and with excellent results, minimizing their effort.

This **Postgraduate Certificate in Psychogenic Dysphagia** contains the most complete and up-to-date scientific program on the market. The most important features include:

- The development of practical cases presented by experts in Otorhinolaryngology and Speech Therapy
- The graphic, schematic, and practical contents with which they are created, provide scientific and practical information on the disciplines that are essential for professional practice
- Practical exercises where self-assessment can be used to improve learning
- Its special emphasis on innovative methodologies
- Theoretical lessons, questions to the expert, debate forums on controversial topics, and individual reflection assignments
- Content that is accessible from any fixed or portable device with an Internet connection



In only 6 weeks you will elaborate a Differential Diagnosis between Psychogenic Dysphagia and Neurological Dysphagia"



Through a 100% online methodology you will learn to differentiate and diagnose Psychogenic Dysphagia"

> You will give the appropriate recommendations for a better treatment to relatives of patients with Psychogenic Dysphagia.

You will discover how the symptoms in Psychogenic Dysphagia go beyond


swallowing difficulty, thanks to this

program that only TECH offers you.

The program's teaching staff includes professionals from the field who contribute their work experience to this educational program, as well as renowned specialists from leading societies and prestigious universities.

The multimedia content, developed with the latest educational technology, will provide the professional with situated and contextual learning, i.e., a simulated environment that will provide immersive education programmed to learn in real situations.

This program is designed around Problem-Based Learning, whereby the professional must try to solve the different professional practice situations that arise during the educational year. For this purpose, the students will be assisted by an innovative interactive video system created by renowned and experienced experts.







## tech 10 | Objectives



### **General Objectives**

- Update theoretical and practical knowledge about Dysphagia
- Develop clinical assessment skills
- Design and implement treatment plans according to the most current procedures
- Delve into the most up-to-date technologies and techniques
- Encourage interdisciplinary collaboration





### **Specific Objectives**

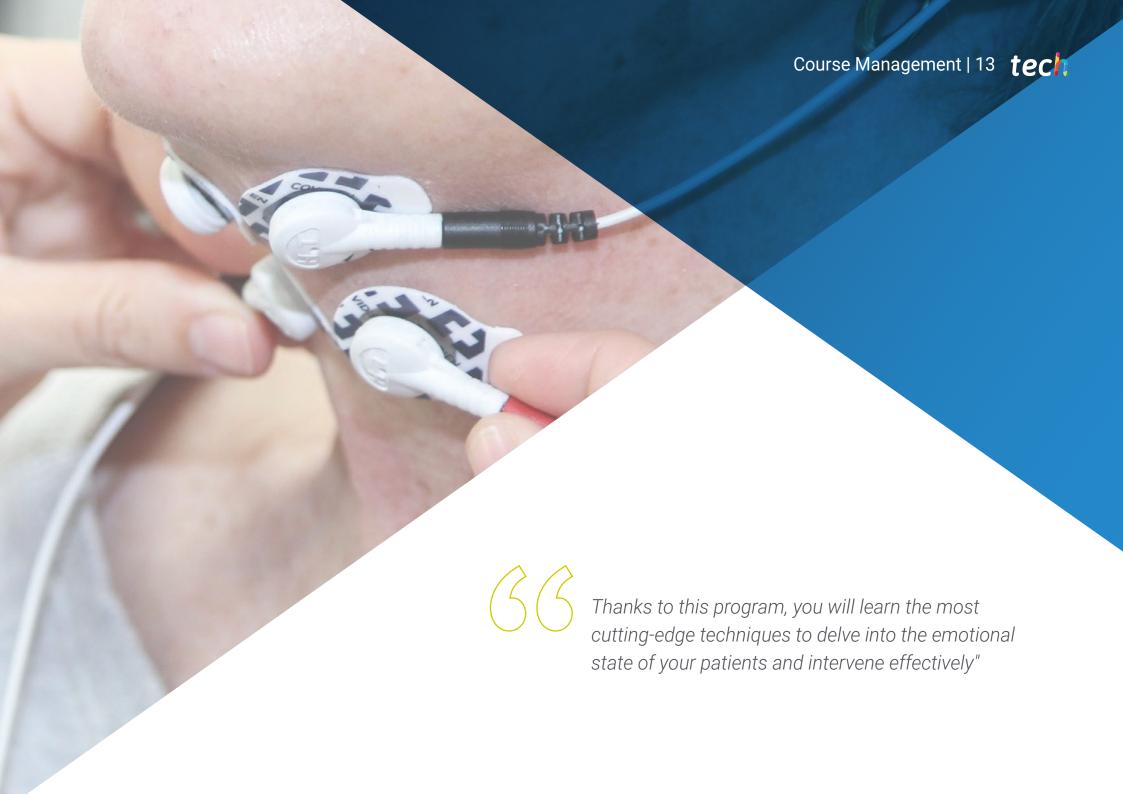
- Delve into Psychogenic Dysphagia
- Identify the triggering and predisposing factors of Psychogenic dysphagia
- Delve into strategies for the management and treatment of Psychogenic dysphagia



You will address the interdisciplinary relationship between psychology and speech therapy in the treatment of this pathology"







#### **International Guest Director**

Julie Stierwalt, M.D., is a leading consultant in the Division of Speech Pathology within the Department of Neurology at the Mayo Clinic in Rochester. With an outstanding track record in the diagnosis and treatment of Speech, Language, Cognitive and Swallowing Disorders, she has set a standard of excellence in her field. Her clinical focus has been on optimizing communication for people with both acute and progressive conditions.

She has also been recognized internationally for her research and contributions in areas such as Aphasia, Frontotemporal Dementia, Amyotrophic Lateral Sclerosis (ALS) and Functional Speech Disorders. In fact, her publications in high impact scientific journals have provided valuable insights into the treatment and diagnosis of these disorders, significantly influencing clinical practice and health policy. In addition, her interest in telepractice has been crucial in expanding access to Speech Pathology services, especially in times of pandemic.

She has also been the recipient of numerous awards and honors throughout her career, including the Leadership Award from the College of Communication and Information at Florida State University, as well as her appointment as a Fellow of the American Speech-Language-Hearing Association (ASHA). In this way, with her unwavering commitment to improving the communication and quality of life of her patients, Dr. Julie Stierwalt has become a key figure in the field of Speech Pathology, as well as an international reference in the treatment of Speech, Language and Swallowing Disorders. In this regard, her work continues to inspire healthcare professionals and benefit countless patients around the world.



### Dr. Stierwalt, Julie

- Consultant for the Division of Speech Pathology, Department of Neurology, Mayo Clinic, United States
- Speech-Language Pathologist at the Mayo Clinic
- Specialist in Neurological Disorders of Communication
- PhD in Speech-Language Pathology from the University of Iowa
- Mater's Degree in Speech Pathology, University of Northern Iowa
- B.S. in Speech Pathology, University of Northern Iowa
- Member of: Alternative and Augmentative Communication Task Force (Division of Speech Pathology), Cognitive Evaluation Committee (Division of Speech Pathology), Dysphagia Research Society, American Speech-Language-Hearing Association



### tech 14 | Course Management

#### Management



#### Dr. Maeso i Riera, Josep

- Director of the Otorhinolaryngology Section of the Otorhinolaryngology Ophthalmology Center of Egara
- Assistant Physician of the Otorhinolaryngology Service in the Head and Neck Section of the Mútua de Terrass University Hospital
- Physician in charge of the Dacryology Section (Ophthalmology Service) of the Delfos Medical Center
- Head of the Otorhinolaryngology Department at Sanitas CIMA Hospital
- Collaborating physician in the Otorhinolaryngology office of the Sanitas offices
- Specialist in Otorhinolaryngology
- Doctor in Medicine and Surgery from the Autonomous University of Barcelona
- Degree in Medicine and Surgery from the Autonomous University of Barcelona
- Diploma in Hospital Management from the School of Business Administration and Management
- Member of: Catalan Society of Oto-Rhino-Laryngology, Spanish Society of Otolaryngology and Cervico-Facial Pathology, American Academy of Otolaryngology-Head and Neck Surgery



#### Ms. Marcos Galán, Victoria

- Director of the Crecemos contigo center and Neuro-logist
- Specialist in Voice Pathology and Myofunctional Therapy
- · Professor, Department of Physiotherapy in Health Sciences, Castilla La Mancha University
- Trainer in health specialization courses in Speech Therapy Intervention
- Specialist in Voice Pathology from the University of Alcalá de Henares
- Degree in Speech Therapy from the Complutense University of Madrid

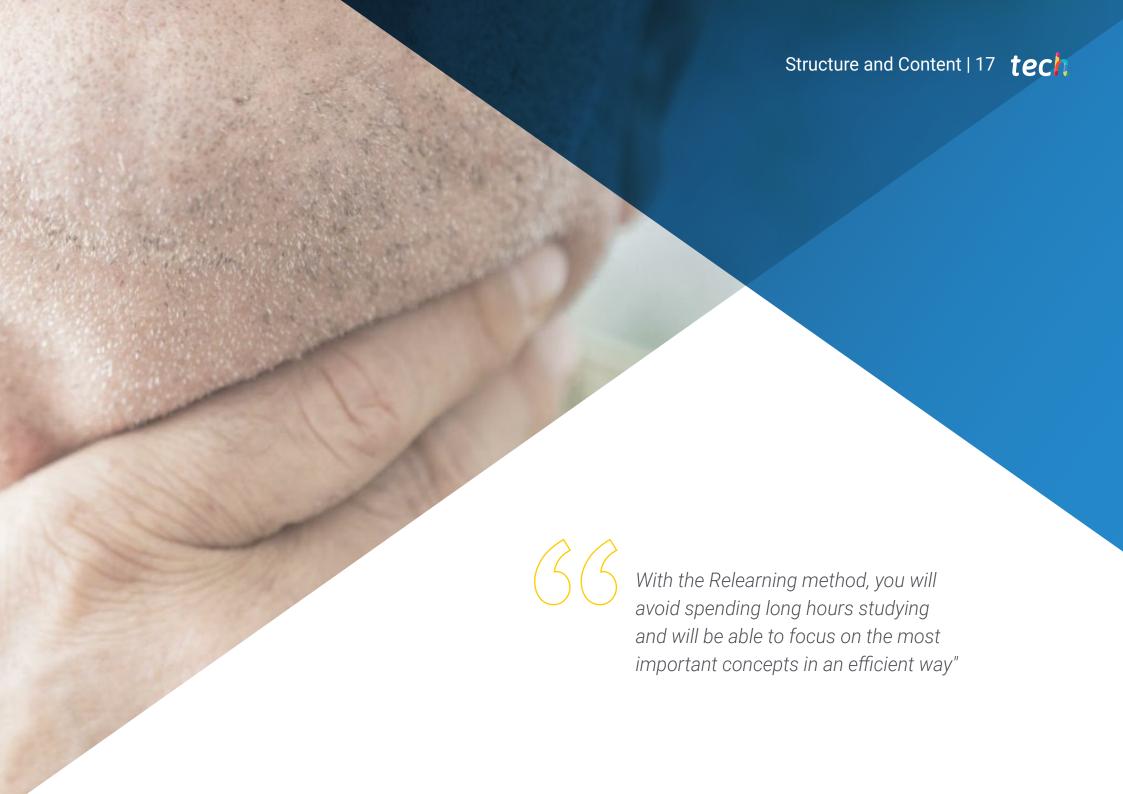






A unique, key, and decisive training experience to boost your professional development"

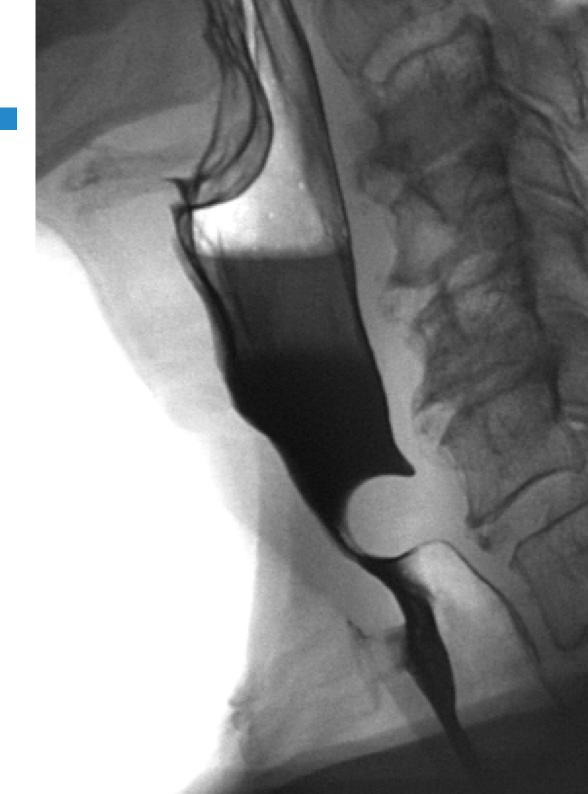


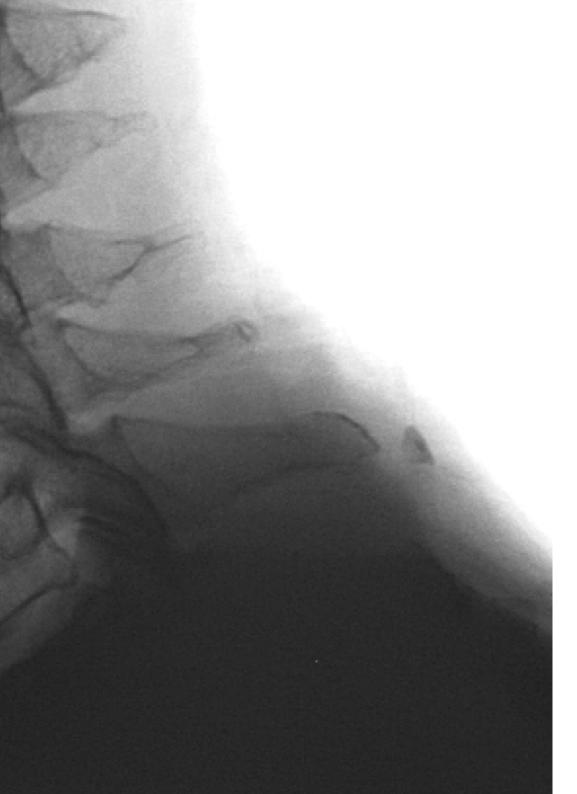


### tech 18 | Structure and Content

#### Module 1. Psychogenic dysphagia

- 1.1. Neuropsychological Factors and Swallowing
  - 1.1.1. Neurology and Dysphagia
  - 1.1.2. Psychology and Dysphagia
  - 1.1.3. Neuropsychological Factors and Dysphagia
  - 1.1.4. Conclusions
- 1.2. Nervous Dysphagia
  - 1.2.1. Definition
  - 1.2.2. Cause of Nervous Dysphagia
  - 1.2.3. Phagophobia
  - 1.2.4. Fear of Choking
- 1.3. Differential Diagnosis of Psychogenic Dysphagia
  - 1.3.1. Psychological Dysphagia/Neurological Dysphagia
  - 1.3.2. Psychological Dysphagia/ Organic Dysphagia
  - 1.3.3. Psychological Dysphagia/ Functional Dysphagia
  - 1.3.4. Conclusions
- 1.4. Symptoms in Psychogenic Dysphagia
  - 1.4.1. Subjective Symptoms/Objective Symptoms
  - 1.4.2. Fear of Swallowing
  - 1.4.3. Anxiety, Hypochondria, Depression. Panic Attack
  - 1.4.4. Weight Loss
  - 1.4.5. Loss of Security and Self-Esteem
- 1.5. Recommendations for Families with Psychogenic Dysphagia
  - 1.5.1. Guidelines for Family Members of Patients with Dysphagia
  - 1.5.2. Environmental Conditions
  - 1.5.3. Oral Hygiene Guidelines
  - 1.5.4. Conclusions
- 1.6. Recommendations for Children with Psychogenic Dysphagia
  - 1.6.1. Guidelines for Family Members of Patients with Dysphagia
  - 1.6.2. Environmental Conditions
  - 1.6.3. Oral Hygiene Guidelines
  - 1.6.4. Conclusions





### Structure and Content | 19 tech

- 1.7. Psychology, Speech Therapy and Psychogenic Dysphagia
  - 1.7.1. Interdisciplinary Relationship between Psychology and Speech-Language Pathology
  - 1.7.2. Psychological Treatment
  - 1.7.3. Speech Therapy Treatment
  - 1.7.4. Conclusions
- 1.8. Emotional State and Psychogenic Dysphagia
  - 1.8.1. Assessment of the Emotional State of the Patient with Dysphagia
  - 1.8.2. Diagnosis of the Emotional State of the Patient with Dysphagia
  - 1.8.3. Intervention in the Emotional State the Patient with Dysphagia
  - 1.8.4. Psychological Guidelines for Family and Environment of the Patient with Dysphagia
- 1.9. Logopedic Treatment of Psychogenic Dysphagia
  - 1.9.1. Myofunctional Intervention
  - 1.9.2. Body Movement Intervention
  - 1.9.3. Sensory Stimulation Intervention
  - 1.9.4. Breathing-Relaxation Intervention
- 1.10. Clinical Cases
  - 1.10.1. Clinical Case Adult with Psychogenic Dysphagia
  - 1.10.2. Clinical Case Children with Psychogenic Dysphagia
  - 1.10.3. Clinical Case Adult Support
  - 1.10.4. Clinical Case Child Support



You will analyze real clinical cases of patients with Psychogenic Dysphagia and discover how to provide them with the necessary support"





### tech 24 | Methodology

#### At TECH we use the Case Method

What should a professional do in a given situation? Throughout the program, students will face multiple simulated clinical cases, based on real patients, in which they will have to do research, establish hypotheses, and ultimately resolve the situation. There is an abundance of scientific evidence on the effectiveness of the method. Specialists learn better, faster, and more sustainably over time.

With TECH you will experience a way of learning that is shaking the foundations of traditional universities around the world.



According to Dr. Gérvas, the clinical case is the annotated presentation of a patient, or group of patients, which becomes a "case", an example or model that illustrates some peculiar clinical component, either because of its teaching power or because of its uniqueness or rarity. It is essential that the case is based on current professional life, trying to recreate the real conditions in the physician's professional practice.



Did you know that this method was developed in 1912, at Harvard, for law students? The case method consisted of presenting students with real-life, complex situations for them to make decisions and justify their decisions on how to solve them. In 1924, Harvard adopted it as a standard teaching method"

#### The effectiveness of the method is justified by four fundamental achievements:

- Students who follow this method not only achieve the assimilation of concepts, but also a development of their mental capacity, through exercises that evaluate real situations and the application of knowledge.
- 2. Learning is solidly translated into practical skills that allow the student to better integrate into the real world.
- 3. Ideas and concepts are understood more efficiently, given that the example situations are based on real-life.
- 4. Students like to feel that the effort they put into their studies is worthwhile. This then translates into a greater interest in learning and more time dedicated to working on the course.





### Relearning Methodology

At TECH we enhance the case method with the best 100% online teaching methodology available: Relearning.

This university is the first in the world to combine the study of clinical cases with a 100% online learning system based on repetition, combining a minimum of 8 different elements in each lesson, a real revolution with respect to the mere study and analysis of cases.

Professionals will learn through real cases and by resolving complex situations in simulated learning environments. These simulations are developed using state-of-the-art software to facilitate immersive learning.



### Methodology | 27 tech

At the forefront of world teaching, the Relearning method has managed to improve the overall satisfaction levels of professionals who complete their studies, with respect to the quality indicators of the best online university (Columbia University).

With this methodology, more than 250,000 physicians have been trained with unprecedented success in all clinical specialties regardless of surgical load. Our pedagogical methodology is developed in a highly competitive environment, with a university student body with a strong socioeconomic profile and an average age of 43.5 years old.

Relearning will allow you to learn with less effort and better performance, involving you more in your specialization, developing a critical mindset, defending arguments, and contrasting opinions: a direct equation to success.

In our program, learning is not a linear process, but rather a spiral (learn, unlearn, forget, and re-learn). Therefore, we combine each of these elements concentrically.

The overall score obtained by TECH's learning system is 8.01, according to the highest international standards.

### tech 28 | Methodology

This program offers the best educational material, prepared with professionals in mind:



#### **Study Material**

All teaching material is produced by the specialists who teach the course, specifically for the course, so that the teaching content is highly specific and precise.

These contents are then applied to the audiovisual format, to create the TECH online working method. All this, with the latest techniques that offer high quality pieces in each and every one of the materials that are made available to the student.



#### **Surgical Techniques and Procedures on Video**

TECH introduces students to the latest techniques, the latest educational advances and to the forefront of current medical techniques. All of this in direct contact with students and explained in detail so as to aid their assimilation and understanding. And best of all, you can watch the videos as many times as you like.



#### **Interactive Summaries**

The TECH team presents the contents attractively and dynamically in multimedia lessons that include audio, videos, images, diagrams, and concept maps in order to reinforce knowledge.

This exclusive educational system for presenting multimedia content was awarded by Microsoft as a "European Success Story".





#### **Additional Reading**

Recent articles, consensus documents and international guidelines, among others. In TECH's virtual library, students will have access to everything they need to complete their course.

#### **Expert-Led Case Studies and Case Analysis**

Effective learning ought to be contextual. Therefore, TECH presents real cases in which the expert will guide students, focusing on and solving the different situations: a clear and direct way to achieve the highest degree of understanding.



#### **Testing & Retesting**

We periodically evaluate and re-evaluate students' knowledge throughout the program, through assessment and self-assessment activities and exercises, so that they can see how they are achieving their goals.



#### Classes

There is scientific evidence on the usefulness of learning by observing experts.

The system known as Learning from an Expert strengthens knowledge and memory, and generates confidence in future difficult decisions.



#### **Quick Action Guides**

TECH offers the most relevant contents of the course in the form of worksheets or quick action guides. A synthetic, practical, and effective way to help students progress in their learning.









### tech 30 | Certificate

This program will allow you to obtain your **Postgraduate Certificate in Psychogenic Dysphagia** endorsed by **TECH Global University**, the world's largest online university.

**TECH Global University** is an official European University publicly recognized by the Government of Andorra (*official bulletin*). Andorra is part of the European Higher Education Area (EHEA) since 2003. The EHEA is an initiative promoted by the European Union that aims to organize the international training framework and harmonize the higher education systems of the member countries of this space. The project promotes common values, the implementation of collaborative tools and strengthening its quality assurance mechanisms to enhance collaboration and mobility among students, researchers and academics.

This **TECH Global University** title is a European program of continuing education and professional updating that guarantees the acquisition of competencies in its area of knowledge, providing a high curricular value to the student who completes the program.

Title: Postgraduate Certificate in Psychogenic Dysphagia

Modality: online

Duration: 6 weeks

Accreditation: 6 ECTS



Mr./Ms. \_\_\_\_\_, with identification document \_\_\_\_\_ has successfully passed and obtained the title of:

#### Postgraduate Certificate in Psychogenic Dysphagia

This is a program of 180 hours of duration equivalent to 6 ECTS, with a start date of dd/mm/yyyy and an end date of dd/mm/yyyy.

TECH Global University is a university officially recognized by the Government of Andorra on the 31st of January of 2024, which belongs to the European Higher Education Area (EHEA).

In Andorra la Vella, on the 28th of February of 2024





# Postgraduate Certificate

Psychogenic Dysphagia

- » Modality: online
- » Duration: 6 weeks
- » Certificate: TECH Global University
- » Credits: 6 ECTS
- » Schedule: at your own pace
- » Exams: online

