



# Postgraduate Certificate

Portal Hypertension Surgery

» Modality: online

» Duration: 6 weeks

» Certificate: TECH Technological University

» Dedication: 16h/week

» Schedule: at your own pace

» Exams: online

Website: www.techtitute.com/us/medicine/postgraduate-certificate/portal-hypertension-surgery

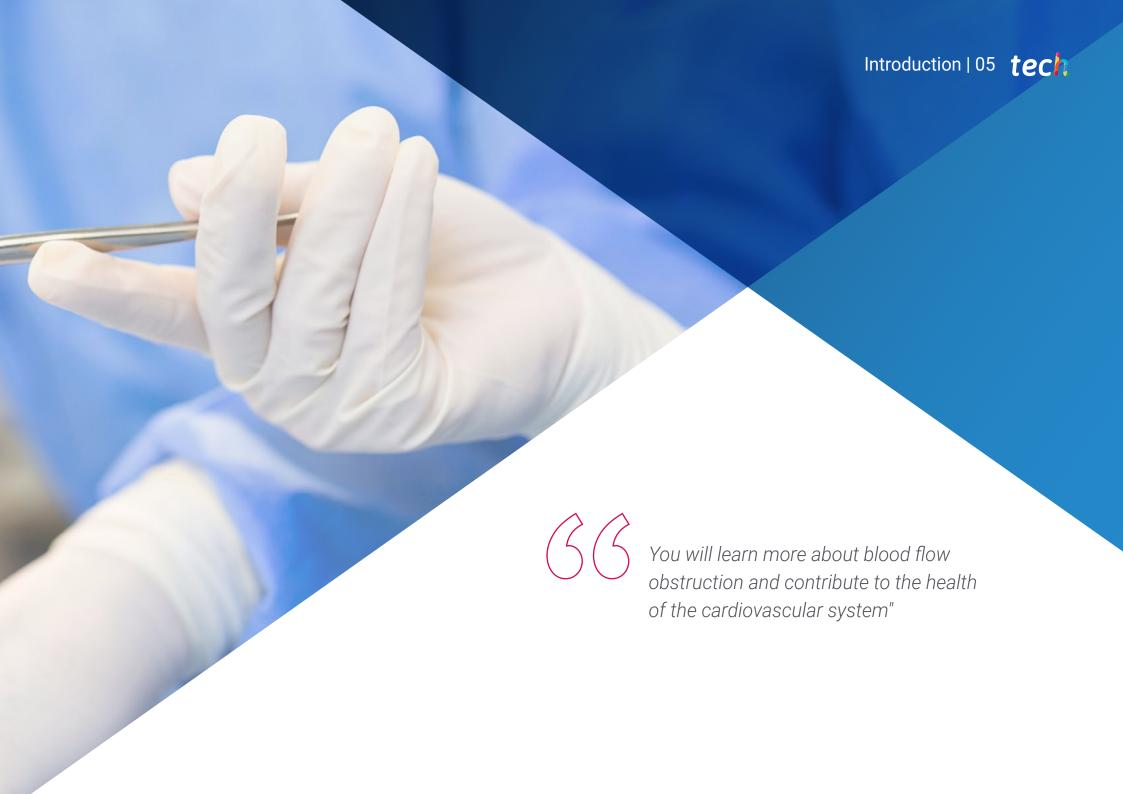
# Index

 $\begin{array}{c|c} 01 & 02 \\ \hline & & \\ \hline &$ 

06 Certificate

p. 28





## tech 06 | Introduction

The advantages of an early identification of pathologies related to Portal Hypertension entail several benefits. These include enabling timely diagnosis and treatment of both portal hypertension and its underlying cause. In turn, this will contribute to improving the patient's prognosis and quality of life. Gastrointestinal bleeding, a potentially fatal complication associated with this disease, will also be reduced. In addition, depending on the case, the possibility of applying specific targeted therapies, such as drugs, will be contemplated to address the pathology more effectively.

In this context, TECH has implemented a training aimed at those professionals who wish to update their knowledge in the latest technological advances that have occurred in the field of Portal Hypertension. The syllabus will address various surgical strategies, including portosystemic shunting and splenectomy, highlighting the importance of individualized treatment.

Students will also learn about the different devascularization procedures (selective, splenic, gastric), being able to stop bleeding during their passage through the operating room. In addition, this training will delve into postoperative care, such as continuous monitoring, in order to avoid any type of injury to the nerve structures.

It should be noted that, in order to consolidate these contents, TECH offers a 100% online educational environment, adapted to the needs of busy professionals seeking to advance their careers. Likewise, it employs the *Relearning*, methodology, based on the repetition of key concepts to fix knowledge and facilitate learning.

In this way, the combination of flexibility and a robust pedagogical approach makes it highly accessible. In fact, students will be able to access a library full of multimedia resources in different audiovisual formats, such as interactive summaries, photographs, explanatory videos, real clinical cases and infographics.

This **Postgraduate Certificate in Portal Hypertension Surgery** contains the most complete and up-to-date scientific program on the market. The most important features include:

- Case studies presented by experts in Portal Hypertension Surgery
- The graphic, schematic, and practical contents with which they are created, provide scientific and practical information on the disciplines that are essential for professional practice
- Practical exercises where the self-assessment process can be carried out to improve learning
- Its special emphasis on innovative methodologies
- Theoretical lessons, questions to the expert, debate forums on controversial topics, and individual reflection assignments
- Content that is accessible from any fixed or portable device with an Internet connection



You will learn how beta blockers work thanks to the best digital university in the world, according to Forbes"



You will analyze clinical cases as part of the Case Method, a system that bets on facing real situations, widely used at Harvard University"

The program's teaching staff includes professionals from the field who contribute their work experience to this educational program, as well as renowned specialists from leading societies and prestigious universities.

The multimedia content, developed with the latest educational technology, will provide the professional with situated and contextual learning, i.e., a simulated environment that will provide immersive education programmed to learn in real situations.

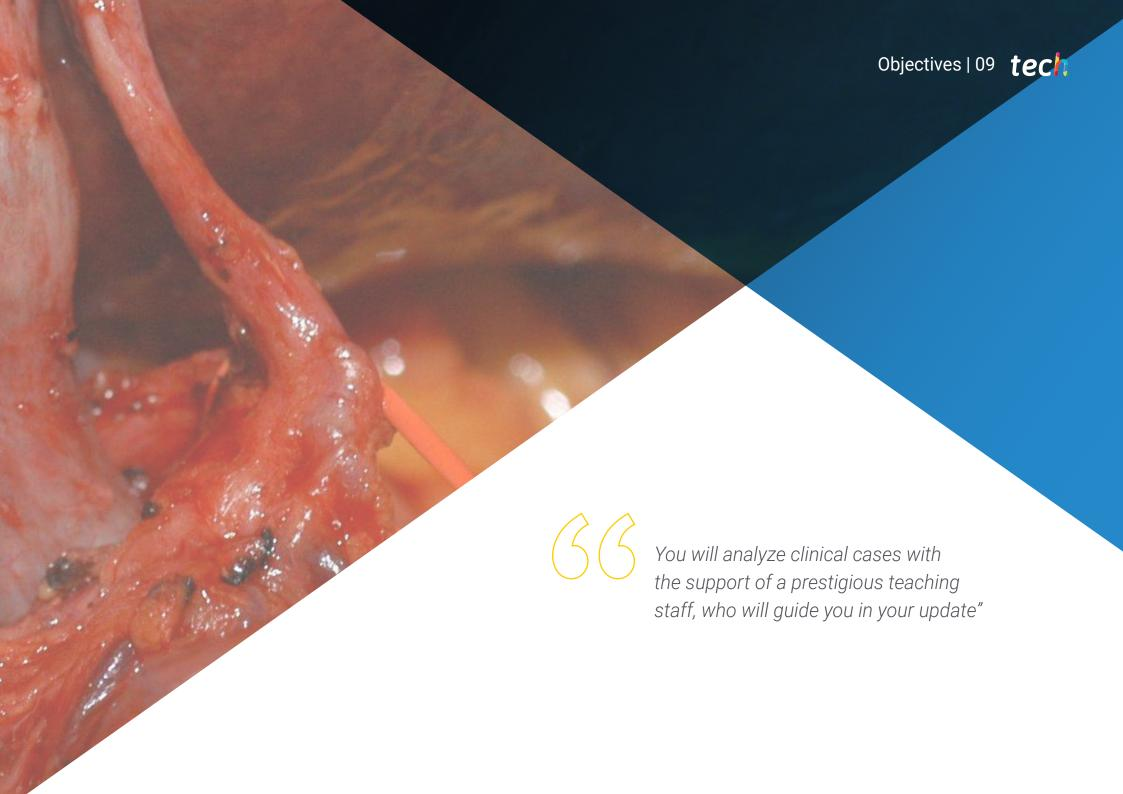
This program is designed around Problem-Based Learning, whereby the professional must try to solve the different professional practice situations that arise during the academic year For this purpose, the students will be assisted by an innovative interactive video system created by renowned and experienced experts.

An academic option that will allow you to keep abreast of the most recent studies on portal hypertension.

You will achieve your goals thanks to TECH's didactic tools, including explanatory videos and interactive summaries.







# tech 10 | Objectives



## **General Objectives**

- Develop a thorough understanding of the normal anatomy of the liver, including vascular distribution, hepatic segmentation and anatomical relationships
- Establish a solid foundation in normal liver physiology to facilitate identification of pathologic deviations
- Establish a thorough understanding of the pathophysiology of benign liver diseases, including steatosis, chronic hepatitis, and other conditions
- Improve ethical decision making in the selection and application of diagnostic procedures, considering patient safety and welfare
- Stimulate interest in pancreatic disease research and promote constant updating on therapeutic and technological advances





## **Specific Objectives**

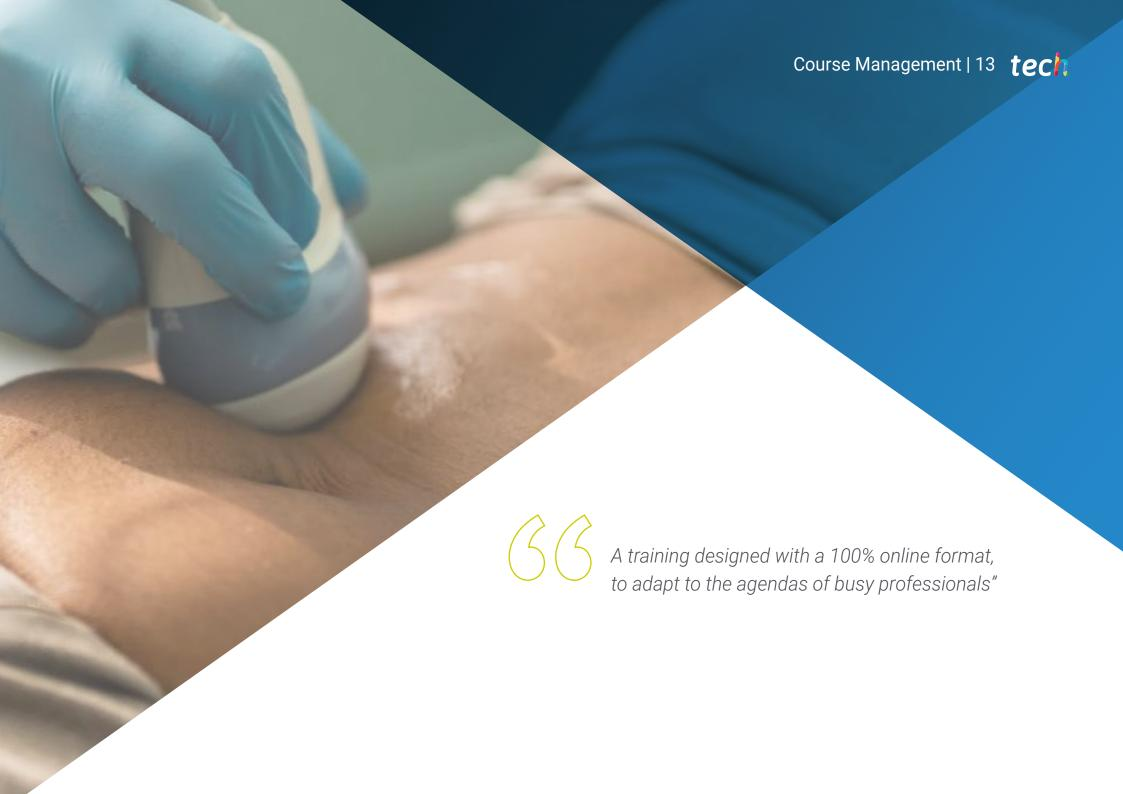
- Establish an in-depth understanding of the pathophysiologic mechanisms leading to portal hypertension, including liver cirrhosis and other causes
- Develop skills in identifying and classifying the different etiologies of portal hypertension, such as cirrhosis, portal thrombosis, and other underlying conditions
- Acquire skills in the preoperative evaluation of patients with portal hypertension, considering risk factors and benefit of surgery
- Foster collaboration with other healthcare professionals, such as hepatologists, interventional radiologists and anesthesiologists, for a comprehensive and coordinated approach



You will acquire knowledge without geographical limitations or pre-established timing"







## tech 14 | Course Management

## Management



## Dr. Al Shwely Abduljabar, Farah

- Head of the Hepatobiliopancreatic Surgery Unit of the University Hospital of Guadalajara
- PhD in Medicine, University of Alcala
- Specialist in General and Digestive System Surgery at the University Hospital of Guadalajara
- Astellas Fellowship in Hepatobiliopancreatic Surgery and liver and pancreatic transplantation
- Official Master's Degree in Hepatology and Clinical Research at the University of Barcelona
- Official Master's Degree in Medical Expertise and Valuation of Bodily Injury by the University of Barcelona
- Degree in Medicine from the University of Alcalá, Spain
- Reviewer of the Central European Journal of Medicine
- Member of the Spanish Association of Surgeons
- Editor of: Journal of Liver and Clinical Research, EC Orthopaedics, Austin Pancreatic Disorders and Annals of Clinical Cytology and Pathology

#### **Professors**

#### Dr. López Marcano, Aylhin

- Physician in the Hepatobiliopancreatic Surgery Unit of the University Hospital of Guadalajara
- PhD in Medicine, University of Alcala
- Specialist in General and Digestive System Surgery
- Graduated from the Luis Razetti School of Medicine
- Degree in Medicine from the Central of Caracas University



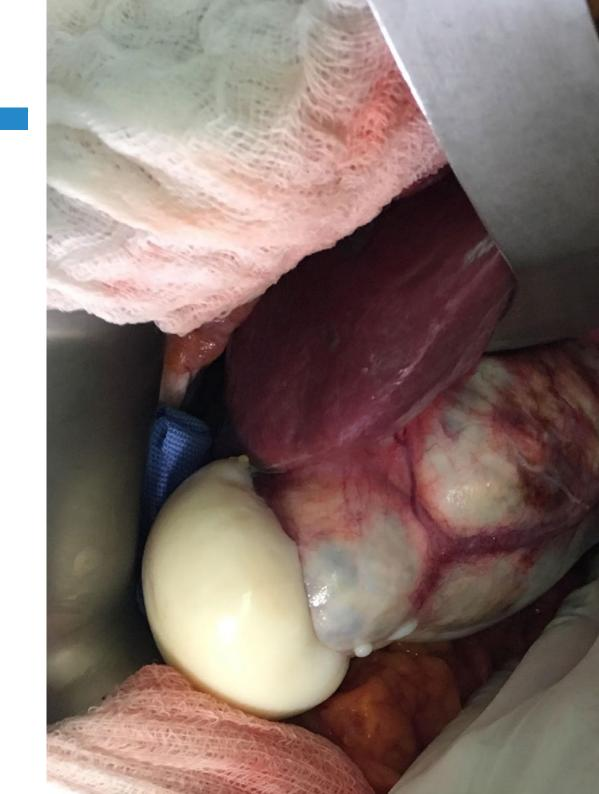




## tech 18 | Structure and Content

## Module 1. Portal Hypertension Surgery

- 1.1. Pathophysiology of portal hypertension
  - 1.1.1. Obstruction of blood flow
  - 1.1.2. Increased resistance to flow
  - 1.1.3. Development of portosystemic collaterals
- 1.2. Etiology
  - 1.2.1. Classification
  - 1.2.2. Hepatic Cirrhosis
  - 1.2.3. Chronic Hepatitis
- 1.3. Primary prophylaxis of esophageal variceal bleeding
  - 1.3.1. Treatment of the underlying cause
  - 1.3.2. Beta-Blockers
  - 1.3.3. Endoscopic sclerotherapy
- 1.4. Secondary prophylaxis of bleeding from esophageal varices
  - 1.4.1. Beta-Blockers
  - 1.4.2. Endoscopic sclerotherapy or elastic ligation
  - 1.4.3. Development of continuous monitoring plans
- 1.5. Treatment of acute esophageal variceal hemorrhage
  - 1.5.1. Stabilization of the Patient
  - 1.5.2. Fluid Therapy and Transfusions
  - 1.5.3. Pharmacological Therapy
- 1.6. Portosystemic shunts
  - 1.6.1. Procedure
  - 1.6.2. Objectives
  - 1.6.3. Indications





## Structure and Content | 19 tech

- 1.7. Devascularization procedures
  - 1.7.1. Selective devascularization
  - 1.7.2. Splenic devascularization
  - 1.7.3. Gastric devascularization
- 1.8. Surgical treatment of portal hypertension
  - 1.8.1. Transjugular Intrahepatic Portosystemic Intrahepatic Shunt (TIPS)
  - 1.8.2. Surgical Portosystemic Surgical Portosystemic Bypass
  - 1.8.3. Splenectomy
- 1.9. Postoperative care in the surgery of the PHT
  - 1.9.1. Continuous Monitoring
  - 1.9.2. Care
  - .9.3. Pain Management
- 1.10. Outcomes of portal hypertension surgery
  - 1.10.1. Reduction of portal pressure
  - 1.10.2. Prevention of complications
  - 1.10.3. Symptom improvement



A syllabus that contains the most complete and updated scientific program on the market. Enroll now!"





# tech 22 | Methodology

#### At TECH we use the Case Method

What should a professional do in a given situation? Throughout the program, students will face multiple simulated clinical cases, based on real patients, in which they will have to do research, establish hypotheses, and ultimately resolve the situation. There is an abundance of scientific evidence on the effectiveness of the method. Specialists learn better, faster, and more sustainably over time.

With TECH you will experience a way of learning that is shaking the foundations of traditional universities around the world.



According to Dr. Gérvas, the clinical case is the annotated presentation of a patient, or group of patients, which becomes a "case", an example or model that illustrates some peculiar clinical component, either because of its teaching power or because of its uniqueness or rarity. It is essential that the case is based on current professional life, trying to recreate the real conditions in the physician's professional practice.



Did you know that this method was developed in 1912, at Harvard, for law students? The case method consisted of presenting students with real-life, complex situations for them to make decisions and justify their decisions on how to solve them. In 1924, Harvard adopted it as a standard teaching method"

#### The effectiveness of the method is justified by four fundamental achievements:

- Students who follow this method not only achieve the assimilation of concepts, but also a development of their mental capacity, through exercises that evaluate real situations and the application of knowledge.
- 2. Learning is solidly translated into practical skills that allow the student to better integrate into the real world.
- 3. Ideas and concepts are understood more efficiently, given that the example situations are based on real-life.
- 4. Students like to feel that the effort they put into their studies is worthwhile. This then translates into a greater interest in learning and more time dedicated to working on the course.





## Relearning Methodology

At TECH we enhance the case method with the best 100% online teaching methodology available: Relearning.

This university is the first in the world to combine the study of clinical cases with a 100% online learning system based on repetition, combining a minimum of 8 different elements in each lesson, a real revolution with respect to the mere study and analysis of cases.

Professionals will learn through real cases and by resolving complex situations in simulated learning environments. These simulations are developed using state-of-the-art software to facilitate immersive learning.



## Methodology | 25 tech

At the forefront of world teaching, the Relearning method has managed to improve the overall satisfaction levels of professionals who complete their studies, with respect to the quality indicators of the best online university (Columbia University).

With this methodology, more than 250,000 physicians have been trained with unprecedented success in all clinical specialties regardless of surgical load. Our pedagogical methodology is developed in a highly competitive environment, with a university student body with a strong socioeconomic profile and an average age of 43.5 years old.

Relearning will allow you to learn with less effort and better performance, involving you more in your specialization, developing a critical mindset, defending arguments, and contrasting opinions: a direct equation to success.

In our program, learning is not a linear process, but rather a spiral (learn, unlearn, forget, and re-learn). Therefore, we combine each of these elements concentrically.

The overall score obtained by TECH's learning system is 8.01, according to the highest international standards.

# tech 26 | Methodology

This program offers the best educational material, prepared with professionals in mind:



#### **Study Material**

All teaching material is produced by the specialists who teach the course, specifically for the course, so that the teaching content is highly specific and precise.

These contents are then applied to the audiovisual format, to create the TECH online working method. All this, with the latest techniques that offer high quality pieces in each and every one of the materials that are made available to the student.



### **Surgical Techniques and Procedures on Video**

TECH introduces students to the latest techniques, the latest educational advances and to the forefront of current medical techniques. All of this in direct contact with students and explained in detail so as to aid their assimilation and understanding. And best of all, you can watch the videos as many times as you like.



#### **Interactive Summaries**

The TECH team presents the contents attractively and dynamically in multimedia lessons that include audio, videos, images, diagrams, and concept maps in order to reinforce knowledge.

This exclusive educational system for presenting multimedia content was awarded by Microsoft as a "European Success Story".





#### **Additional Reading**

Recent articles, consensus documents and international guidelines, among others. In TECH's virtual library, students will have access to everything they need to complete their course.

## **Expert-Led Case Studies and Case Analysis**

Effective learning ought to be contextual. Therefore, TECH presents real cases in which the expert will guide students, focusing on and solving the different situations: a clear and direct way to achieve the highest degree of understanding.



### **Testing & Retesting**

We periodically evaluate and re-evaluate students' knowledge throughout the program, through assessment and self-assessment activities and exercises, so that they can see how they are achieving their goals.



#### Classes

There is scientific evidence on the usefulness of learning by observing experts.

The system known as Learning from an Expert strengthens knowledge and memory, and generates confidence in future difficult decisions.



#### **Quick Action Guides**

TECH offers the most relevant contents of the course in the form of worksheets or quick action guides. A synthetic, practical, and effective way to help students progress in their learning.









## tech 30 | Certificate

This **Postgraduate Certificate in Portal Hypertension Surgery** contains the most complete and up-to-date scientific on the market.

After the student has passed the assessments, they will receive their corresponding **Postgraduate Certificate** issued by **TECH Technological University** via tracked delivery\*.

The diploma issued by **TECH Technological University** will reflect the qualification obtained in the Postgraduate Certificate, and meets the requirements commonly demanded by labor exchanges, competitive examinations, and professional career evaluation committees.

Title: Postgraduate Certificate in Portal Hypertension Surgery
Official N° of Hours: **150 h**.



This is a qualification awarded by this University, equivalent to 150 hours, with a start date of dd/mm/yyyy and an end date of dd/mm/yyyy.

TECH is a Private Institution of Higher Education recognized by the Ministry of Public Education as of June 28, 2018.

of June 28, 2018.

June 17, 2020

Tere Guevara Navarro

Dean

This qualification must always be accompanied by the university degree issued by the competent authority to practice professionally in each country.

Unique TECH Coder. AFWORD235 techtilistic com/certificates

<sup>\*</sup>Apostille Convention. In the event that the student wishes to have their paper diploma issued with an apostille, TECH EDUCATION will make the necessary arrangements to obtain it, at an additional cost.

health confidence people
health confidence people
education information tutors
guarantee accreditation teaching
institutions technology learning
community commitment



# Postgraduate Certificate Portal Hypertension Surgery

- » Modality: online
- » Duration: 6 weeks
- » Certificate: TECH Technological University
- » Dedication: 16h/week
- » Schedule: at your own pace
- » Exams: online

