



Postgraduate Certificate

Ischemic Heart Disease

» Modality: online

» Duration: 6 weeks

» Certificate: TECH Technological University

» Dedication: 16h/week

» Schedule: at your own pace

» Exams: online

 $We bsite: {\color{blue}www.techtitute.com/us/medicine/postgraduate-certificate/ischemic-heart-disease}$

Index

 $\begin{array}{c|c} 01 & 02 \\ \hline & & \\ \hline &$

06

Certificate





tech 06 | Introduction

One of the most frequent pathologies at the cardiological level today, and one that is gaining more and more cases in the clinical history, is ischemic heart disease. Its different types and variability of causes require extensive study to determine precisely what is most appropriate for each type of patient. Obtain the essential knowledge for its integral approach, is what is offered with this Postgraduate Certificate.

For this purpose, TECH has a teaching staff with the most prestigious background in the area of cardiology. Their innumerable experiences provide this refresher program with a high academic level. It begins with the study of the physiology of myocardial ischemia and delves into angina and infarction to continue with the diagnostic methods and natural history of coronary artery disease. It highlights the importance of joint decisions and the Heart Team to address the different medical, percutaneous and surgical treatment strategies.

It also delves into the surgical complications of myocardial infarction and the techniques available to treat them. Concluding the program with an exhaustive analysis of the most significant randomized studies in ischemic heart disease. All of this, through a completely online study system, which provides flexibility to the practitioner by being able to connect from any device and adjusting the schedule of your choice, obtaining the degree in 6 weeks.

The contents are available from the first day, 24 hours a day and are adjusted to an innovative methodology of reiterative character, which is moving the foundations of the current university environment, it is Relearning. This method is characteristic of TECH's programs and has benefited millions of students around the world. The practical nature provides dynamism and a better understanding of the concepts, which can be downloaded for offline consultation.

This **Postgraduate Certificate in Ischemic Heart Disease** contains the most complete and up-to-date scientific program on the market. Its most outstanding features are:

- The development of practical cases presented by experts in cardiology
- The graphic, schematic, and practical contents with which they are created, provide scientific and practical information on the disciplines that are essential for professional practice
- Practical exercises where self-assessment can be used to improve learning
- Its special emphasis on innovative methodologies
- Theoretical lessons, questions to the expert, debate forums on controversial topics, and individual reflection assignments
- Content that is accessible from any fixed or portable device with an Internet connection



Reputed professors in the cardiological area will guide you through their own experience, so that you can perfect your techniques after this Postgraduate Certificate"



A program that studies the physiology of myocardial ischemia and delves into angina and infarction, followed by diagnostic methods and the natural history of coronary artery disease"

The program's teaching staff includes professionals from the sector who contribute their work experience to this educational program, as well as renowned specialists from leading societies and prestigious universities.

Its multimedia content, developed with the latest educational technology, will provide the professional with situated and contextual learning, i.e., a simulated environment that will provide an immersive education programmed to learn in real situations.

The design of this program focuses on Problem-Based Learning, by means of which the professional must try to solve the different professional practice situations that are presented throughout the academic course. For this purpose, the student will be assisted by an innovative interactive video system created by renowned experts.

The number of real clinical cases raised, nourish the content and contribute to the implementation of the student's practice.

TECH provides you with the best content from a more secure study platform. Get connected today.





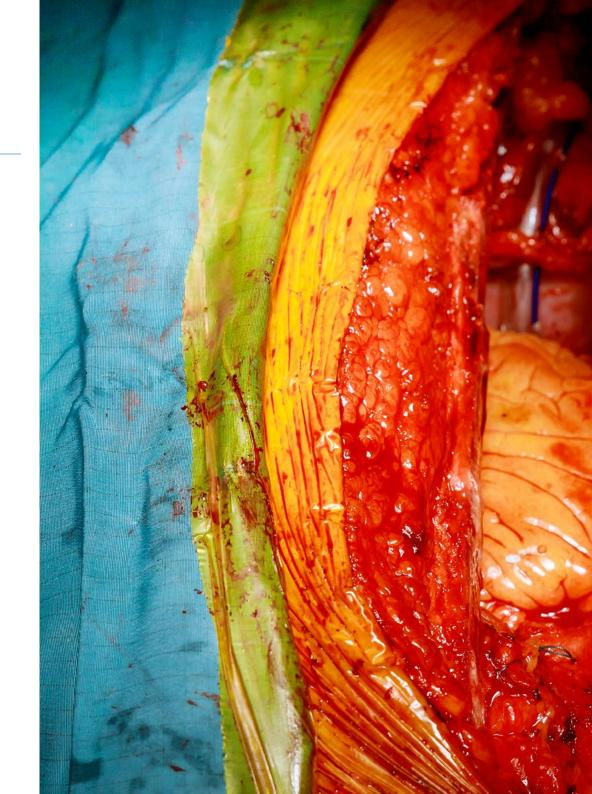


tech 10 | Objectives



General Objectives

- IDeepen the knowledge of heart diseases and their forms of treatment
- Analyze the importance of new technologies involved in the management and control of cardiac pathologies and imaging techniques
- Obtain the necessary knowledge to improve patient recovery, avoid complications and reduce mortality
- Obtain the most updated knowledge for a comprehensive surgical approach to ischemic heart disease







Specific objectives

- Obtain a multi-angle view of ischemic heart disease
- A comprehensive approach to ischemic heart disease
- In-depth study of angina and myocardial infarction
- Evaluate the diagnostic methods and natural history of coronary artery disease
- Understand the importance of the Heart Team in addressing different medical, percutaneous and surgical treatment strategies
- Delve into the surgical complications of myocardial infarction and the techniques to treat them



TECH wants you to reach your goals sooner than expected, that's why it has all the resources to do so"





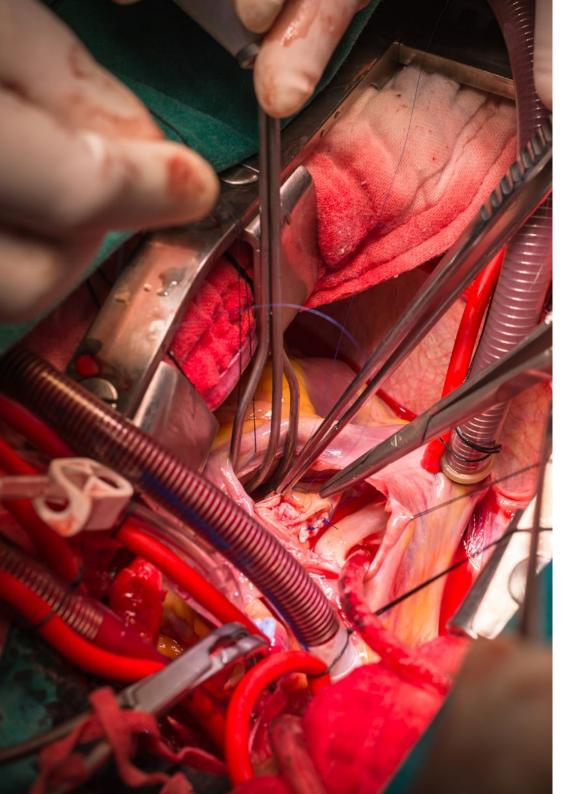
tech 14 | Course Management

Management



Dr. Rodríguez-Roda, Jorge

- Chief of Cardiovascular Surgery Service at the Ramon and Cajal University Hospital
- Cardiac Surgeon of the Cardiac Surgery Unit of the Hospital Madrid Monteprincipe
- Clinical Professor in the Department of Surgery, University of Alcala de Henares
- Care Coordinator of the Cardiovascular Surgery Service of the Gregorio Marañón General University Hospital
- Assistant Physician of Cardiovascular Surgery at Gregorio Marañón General University Hospital, Hospital Central de la Defensa Gómez Ulla and Hospital del Aire
- Resident physician of the Cardiovascular Surgery, specialty in the Cardiovascular and Thoracic Surgery Service Puerta de Hierro University Hospital. Madrid
- Medical Officer in the Military Health Corps of Spair
- Degree in Medicine and Surgery from the Complutense University of Madrid
- Executive Master's Degree in Healthcare Organization Management ESADE
- Healthcare Organization Leadership Program at Georgetown University
- Resident Medical Intern in the specialty of Cardiovascular Surgery in the Department of Cardiovascular and Thoracic Surgery, Puerta de Hierro Autonomous University Hospital of Madrid
- Diploma of Advanced Studies (DEA) of the Department of Surgery of the Faculty of Medicine of the Complutense University of Madrid
- General Practitioner in the Spanish National Health System and in the Public Social Security Systems of the Member States of the European Communities

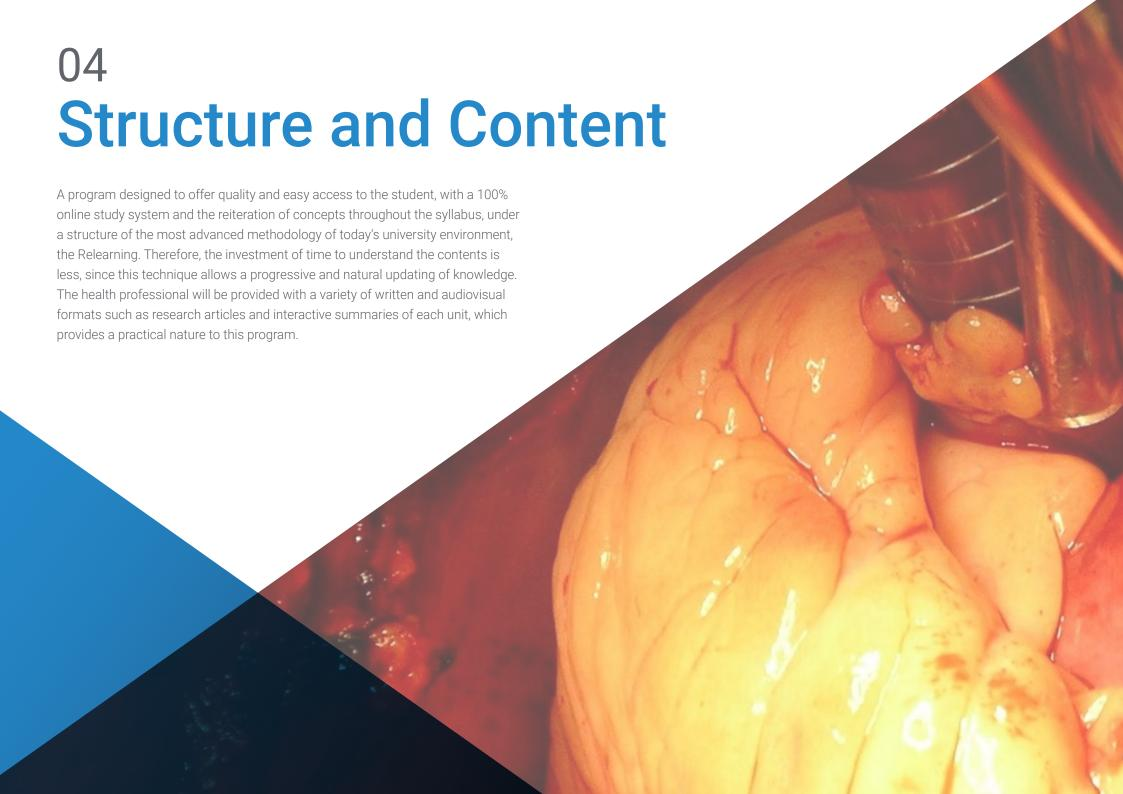


Course Management | 15 tech

Professors

Dr. López Menéndez, José

- Adult Cardiac Surgery Specialist. Ramón y Cajal University Hospital
- Cardiac Surgery Specialist. Oviedo University Hospital
- Clinical Professor in the Department of Surgery at the University of Alcalá de Henares
- Resident tutor. MIR training in cardiovascular surgery. Gregorio Marañon Hospital, Madrid
- Area Specialist Physician. Asturias Central University Hospital
- Doctor in the Official Postgraduate Program in Health Sciences at the Complutense University of Madrid. University of Oviedo
- Degree in Medicine and Surgery. University of Oviedo
- Extraordinary award at the end of his degree. University of Oviedo
- Master's Degree in Research Methodology in Health Sciences Autonomous University of Barcelona
- "Innovations in Cardiac Surgery" Master's Degree Scuola Superiore Sant'Anna, University of Pisa, Italy
- Postgraduate in Statistics and Health Sciences City. Autonomous University of Barcelona
- Specialization in Cardiovascular Surgery. Gregorio Marañón General University Hospital

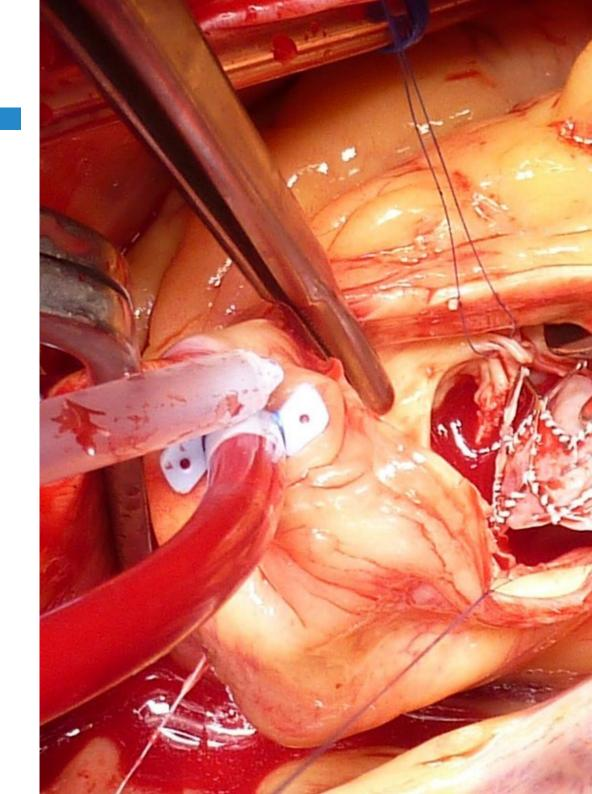


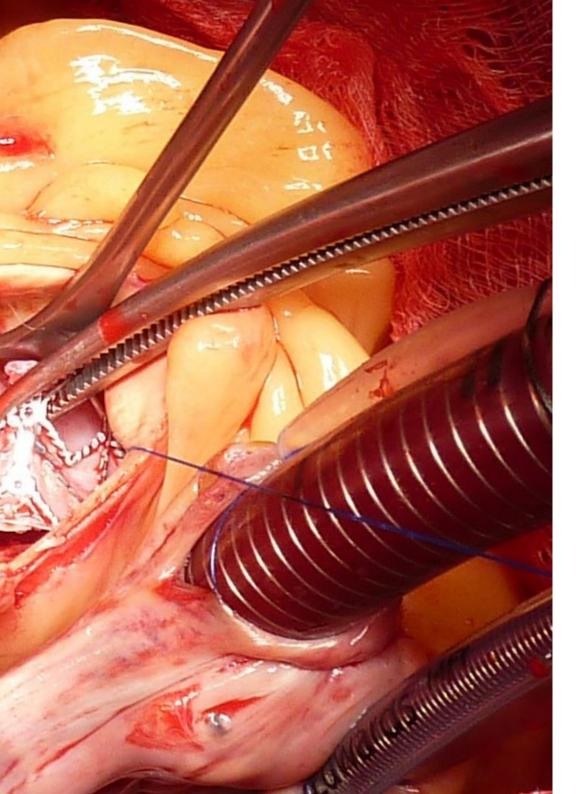


tech 18 | Structure and Content

Module 1. Ischemic Heart Disease

- 1.1. Clinical Manifestations of Myocardial Ischemia and Myocardial Infarction
 - 1.1.1. Coronary Circulation. Pathophysiology of Cardiac Ischemia
 - 1.1.2. Stable Angina
 - 1.1.3. Non-ST-Elevation Acute Coronary Syndrome (NSTEACS)
 - 1.1.4. ST-Elevation Acute Coronary Syndrome (STEACS)
- 1.2. Diagnosis
 - 1.2.1. Electrocardiographic Criteria
 - 1.2.2. Enzymatic Modifications
 - 1.2.3. Non-Invasive Imaging Techniques
 - 1.2.4. Stress Test: Myocardial Feasibility Studies
 - 1.2.5. Non-Invasive Imaging Techniques
- 1.3. Clinical Decisions
 - 1.3.1. Heart Team
 - 1.3.2. Complexity Assessment of Coronary Artery Disease and Surgical Risk
 - 1.3.3. Analysis of Clinical Practice Guidelines
 - 1.3.4. Decision on the Priority of Intervention
 - 1.3.5. Medical Treatment of Ischemic Heart Disease
- 1.4. Management and Treatment of NSTEACS
 - 1.4.1. The Heart Attack Code
 - 1.4.2. Thrombolytic Treatment
 - 1.4.3. Percutaneous Treatment
- 1.5. Technical Considerations in the Surgical Treatment of Ischemic Heart Disease I
 - 1.5.1. Cannulation: Exposure of the Coronary Arteries
 - 1.5.2. Types of Grafts: Graft Extraction
 - 1.5.3. Graft Configuration: Types of Anastomoses
 - 1.5.4. Compound Grafts
- 1.6. Technical Considerations in the Surgical Treatment of Ischemic Heart Disease II
 - 1.6.1. Non-ECC Surgery
 - 1.6.2. Flow Measurement of Coronary Grafts
 - 1.6.3. MIDCAB: TECAB. Robotics
 - 1.6.4. Results





Structure and Content | 19 tech

- 1.7. Technical Considerations in the Surgical Treatment of Ischemic Heart Disease III
 - 1.7.1. Acute Ischemic Mitral Insufficiency
 - 1.7.2. Post-Infarction VSD
 - 1.7.3. Free Wall Breakage
 - 1.7.4. Ventricular Aneurysm
- 1.8. Technical Considerations in the Surgical Treatment of Ischemic Heart Disease IV
 - 1.8.1. Surgery for Chronic Ischemic Mitral Insufficiency
 - 1.8.2. Coronary Artery Surgery Combined with Peripheral Vascular Disease
 - 1.8.3. Coronary Surgery and Pre-Operative Antiplatelet Therapy
- 1.9. Cardiogenic Shock Management
 - 1.9.1. Medical Treatment
 - 1.9.2. IABP
 - 1.9.3. ECMO
 - 1.9.4. Ventricular Assistance Devices
- 1.10. Relevant Studies in Ischemic Heart Disease
 - 1.10.1. SYNTAX
 - 1.10.2. EXCEL and NOBLE: Left Main Coronary Artery Pathology
 - 1.10.3. ARTS Arterial Grafts
 - 1.10.4. FAME: Multivessels



The pace of your studies is up to you. Customize and adapt it to suit your needs. Enroll now"





tech 22 | Methodology

At TECH we use the Case Method

What should a professional do in a given situation? Throughout the program, students will face multiple simulated clinical cases, based on real patients, in which they will have to do research, establish hypotheses, and ultimately resolve the situation. There is an abundance of scientific evidence on the effectiveness of the method. Specialists learn better, faster, and more sustainably over time.

With TECH you will experience a way of learning that is shaking the foundations of traditional universities around the world.



According to Dr. Gérvas, the clinical case is the annotated presentation of a patient, or group of patients, which becomes a "case", an example or model that illustrates some peculiar clinical component, either because of its teaching power or because of its uniqueness or rarity. It is essential that the case is based on current professional life, trying to recreate the real conditions in the physician's professional practice.



Did you know that this method was developed in 1912, at Harvard, for law students? The case method consisted of presenting students with real-life, complex situations for them to make decisions and justify their decisions on how to solve them. In 1924, Harvard adopted it as a standard teaching method"

The effectiveness of the method is justified by four fundamental achievements:

- Students who follow this method not only achieve the assimilation of concepts, but also a development of their mental capacity, through exercises that evaluate real situations and the application of knowledge.
- 2. Learning is solidly translated into practical skills that allow the student to better integrate into the real world.
- 3. Ideas and concepts are understood more efficiently, given that the example situations are based on real-life.
- 4. Students like to feel that the effort they put into their studies is worthwhile. This then translates into a greater interest in learning and more time dedicated to working on the course.





Relearning Methodology

At TECH we enhance the case method with the best 100% online teaching methodology available: Relearning.

This university is the first in the world to combine the study of clinical cases with a 100% online learning system based on repetition, combining a minimum of 8 different elements in each lesson, a real revolution with respect to the mere study and analysis of cases.

Professionals will learn through real cases and by resolving complex situations in simulated learning environments. These simulations are developed using state-of-the-art software to facilitate immersive learning.



Methodology | 25 tech

At the forefront of world teaching, the Relearning method has managed to improve the overall satisfaction levels of professionals who complete their studies, with respect to the quality indicators of the best online university (Columbia University).

With this methodology, more than 250,000 physicians have been trained with unprecedented success in all clinical specialties regardless of surgical load. Our pedagogical methodology is developed in a highly competitive environment, with a university student body with a strong socioeconomic profile and an average age of 43.5 years old.

Relearning will allow you to learn with less effort and better performance, involving you more in your specialization, developing a critical mindset, defending arguments, and contrasting opinions: a direct equation to success.

In our program, learning is not a linear process, but rather a spiral (learn, unlearn, forget, and re-learn). Therefore, we combine each of these elements concentrically.

The overall score obtained by TECH's learning system is 8.01, according to the highest international standards.

tech 26 | Methodology

This program offers the best educational material, prepared with professionals in mind:



Study Material

All teaching material is produced by the specialists who teach the course, specifically for the course, so that the teaching content is highly specific and precise.

These contents are then applied to the audiovisual format, to create the TECH online working method. All this, with the latest techniques that offer high quality pieces in each and every one of the materials that are made available to the student.



Surgical Techniques and Procedures on Video

TECH introduces students to the latest techniques, the latest educational advances and to the forefront of current medical techniques. All of this in direct contact with students and explained in detail so as to aid their assimilation and understanding. And best of all, you can watch the videos as many times as you like.



Interactive Summaries

The TECH team presents the contents attractively and dynamically in multimedia lessons that include audio, videos, images, diagrams, and concept maps in order to reinforce knowledge.

This exclusive educational system for presenting multimedia content was awarded by Microsoft as a "European Success Story".





Additional Reading

Recent articles, consensus documents and international guidelines, among others. In TECH's virtual library, students will have access to everything they need to complete their course.

Expert-Led Case Studies and Case Analysis

Effective learning ought to be contextual. Therefore, TECH presents real cases in which the expert will guide students, focusing on and solving the different situations: a clear and direct way to achieve the highest degree of understanding.



Testing & Retesting

We periodically evaluate and re-evaluate students' knowledge throughout the program, through assessment and self-assessment activities and exercises, so that they can see how they are achieving their goals.



Classes

There is scientific evidence on the usefulness of learning by observing experts.

The system known as Learning from an Expert strengthens knowledge and memory, and generates confidence in future difficult decisions.



Quick Action Guides

TECH offers the most relevant contents of the course in the form of worksheets or quick action guides. A synthetic, practical, and effective way to help students progress in their learning.









tech 30 | Certificate

This **Postgraduate Certificate in Ischemic Heart Disease** contains the most complete and up-to-date program on the market.

After the student has passed the assessments, they will receive their corresponding **Postgraduate Certificate** issued by **TECH Technological University** via tracked delivery*.

The diploma issued by **TECH Technological University** will reflect the qualification obtained in the Postgraduate Certificate, and meets the requirements commonly demanded by labor exchanges, competitive examinations, and professional career evaluation committees.

Title: Postgraduate Certificate in Ischemic Heart Disease
Official N° of Hours: **150 h.**



health confidence people
leducation information tutors
guarantee accreditation teaching
institutions technology learning
community commitment



Postgraduate Certificate Ischemic Heart Disease

- » Modality: online
- » Duration: 6 weeks
- » Certificate: TECH Technological University
- » Dedication: 16h/week
- » Schedule: at your own pace
- » Exams: online

