



Postgraduate Certificate

Invasive Techniques in Pediatric Emergencies

Course Modality: Online

Duration: 8 weeks

Certificate: TECH Technological University

7 ECTS CreditsTeaching Hours: 175

 $We b site: {\color{blue} www.techtitute.com/us/medicine/postgraduate-certificate/invasive-techniques-pediatric-emergencies}$

Index

06

Certificate

p. 28





tech 06 | Introduction

Like other medical specialties and subspecialties, pediatric emergencies have reached a development of progressive specialization in recent years. Physicians working in pediatric emergency care services must be able to provide comprehensive initial care to pediatric patients, basing their actions on the latest scientific evidence.

For this reason, knowledge must be constantly updated through programs aimed at reinforcing their functions, both in recognizing and initially resolving the emergency, and in focusing.

The training for pediatric emergency department physicians should include an update on diagnostic and therapeutic techniques such as airway management and peripheral and central line approaches to ensure rapid and safe care in all pediatric ages. In addition, it should include organizational aspects of pediatric emergency services and the provision of personnel and material, with emphasis on their differential characteristics.

This program offers physicians updated training in the most commonly used invasive techniques in pediatric emergencies.

This **Postgraduate Certificate in Invasive Techniques in Pediatric Emergencies** is the most complete and up-to-date scientific program on the market. The most important features of the course are:

- Clinical cases presented by experts in pediatric emergencies. The graphic, schematic, and eminently practical contents with which they are created provide scientific and practical information on the disciplines that are essential for professional practice.
- Latest diagnostic and therapeutic developments in the performance of invasive techniques in pediatric emergencies.
- Algorithm-based interactive learning system for decision-making in the presented clinical situations.
- With a special emphasis on evidence-based medicine and research methodologies in pediatric emergencies.
- All this will be complemented by theoretical lessons, questions to the expert, debate forums on controversial topics, and individual reflection assignments.
- Content that is accessible from any fixed or portable device with an Internet connection.



Update your knowledge through the Postgraduate Certificate in Invasive Techniques in Pediatric Emergencies, in a practical way adapted to your needs"

Introduction | 07 tech



This Postgraduate Certificate may be the best investment you can make when choosing a refresher program for two reasons: in addition to updating your knowledge of invasive techniques in pediatric emergencies, you will obtain a qualification from TECH Technological University"

Forming part of the teaching staff is a group of professionals in the field of pediatric emergencies, who bring to this training their work experience, as well as renowned specialists recognized by esteemed scientific communities.

The multimedia content developed with the latest educational technology will provide the professional with situated and contextual learning, i.e., a simulated environment that will provide an immersive training program to train in real situations.

Problem-Based Learning underpins this program design, and the doctor must use it to try and solve the different professional practice situations that arise throughout the course. For this reason, you will be assisted by an innovative, interactive video system created by renowned experts in the field of pediatric emergencies with extensive teaching experience.

This program offers training in simulated environments, which provides an immersive learning experience designed to train for real-life situations.

It includes clinical cases to bring the program's degree as close as possible to the reality of care in medicine.







tech 10 | Objectives



General Objective

• Update physicians on diagnostic and therapeutic techniques for pediatric patients in life-threatening emergencies, in order to provide medical care based on evidence that will improve the child's prognosis and attention to the family

Seize the opportunity and take the step to get up to date on the latest developments in invasive techniques in pediatric emergencies.

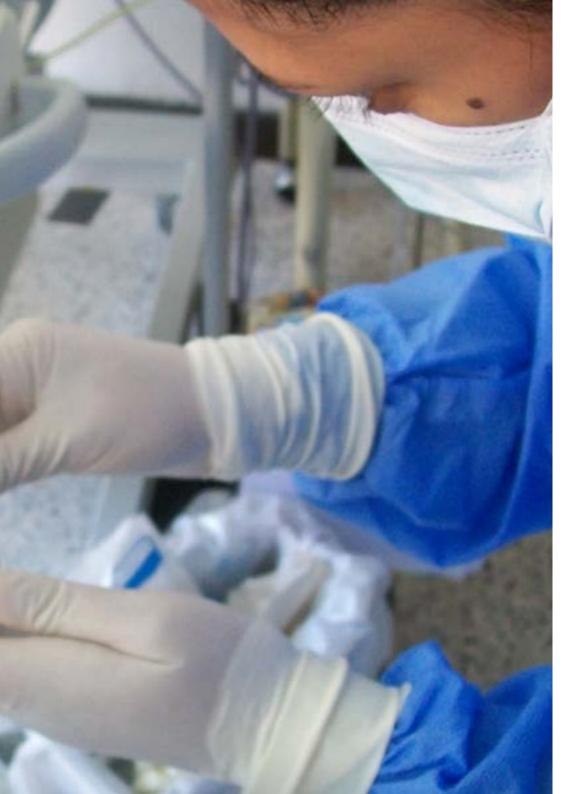






Specific Objectives

- Review the different routes of drug administration and their indication in each case
- Establish capnography and pulse oximetry procedures, as well as review indications for oxygen therapy in pediatric patients according to the latest scientific evidence
- Identify the main aspects of pediatric airway establishment, rapid intubation sequence, difficult airway and new facilitator devices
- Establish the phases, characteristics and development of the sedoanalgesia procedure
- Incorporate intraosseous puncture as a frequently used technique in pediatric emergency departments







tech 14 | Course Management

Management



Dr. Castaño Rivero, Antón

- Specialist in Pediatrics and its Specialized Areas
- Attending Physician, Pediatric Emergency Department, Cabueñes University Hospital. Gijór
- Accredited in the subspecialty of Pediatric Emergency Medicine by the AEP
- President of the Spanish Society of Paediatric Emergencies
- Master's Degree in Emergencies and Acute Pathology in Pediatrics, Autonomous University from Madrid.
- CPR Instructor and Diploma Director accredited by the Spanish Group of Pediatric and Neonatal CPR







tech 18 | Structure and Content

Module 1. Health Care Organization for Pediatric Emergencies

- 1.1. Equipment in the Pediatric Emergency Department (PED)
 - 1.1.1. Differential Characteristics of PEDs
 - 1.1.2. Infrastructure, Staffing
 - 1.1.3. Material
- 1.2. Triage in Pediatrics
 - 1.2.1. Definition
 - 1.2.2. Classification Systems
- 1.3. Transport of Critical Pediatric Patient
 - 1.3.1. Out-of-hospital Transfer
 - 1.3.2. Neonatal and Pediatric Transportation

Module 2. Invasive Techniques in Critically III Pediatric Patients

- 2.1. Peripheral and Central Vein Access
 - 2.1.1. Peripheral Route
 - 2.1.2. Central Route
- 2.2. Intraosseous Puncture
- 2.3. Capnography Pulse Oximetry
- 2.4. Oxygen Therapy
- 2.5. Analgesia and Sedation
 - 2.5.1. Approaching Pain
 - 2.5.2. Procedure
 - 2.5.3. Reference Drugs in Analgesia and Sedation
- 2.6. Protocol for Child Death
- 2.7. Rapid Intubation Sequence











tech 22 | Methodology

At TECH we use the Case Method

In a given situation, what would you do? Throughout the program you will be presented with multiple simulated clinical cases based on real patients, where you will have to investigate, establish hypotheses and, finally, resolve the situation. There is an abundance of scientific evidence on the effectiveness of the method. Specialists learn better, faster, and more sustainably over time.

With TECH you can experience a way of learning that is shaking the foundations of traditional universities around the world.



According to Dr. Gérvas, the clinical case is the annotated presentation of a patient, or group of patients, which becomes a "case", an example or model that illustrates some peculiar clinical component, either because of its teaching potential or because of its uniqueness or rarity. It is essential that the case is based on current professional life, trying to recreate the real conditions in the physician's professional practice.



Did you know that this method was developed in 1912 at Harvard for law students? The case method consisted of presenting students with real-life, complex situations for them to make decisions and justify their decisions on how to solve them. In 1924, Harvard adopted it as a standard teaching metho"

The effectiveness of the method is justified by four fundamental achievements:

- 1. Students who follow this method not only grasp concepts, but also develop their mental capacity by evaluating real situations and applying their knowledge.
- **2.** The learning process has a clear focus on practical skills that allow the student to better integrate into the real world.
- 3. Ideas and concepts are understood more efficiently, given that the example situations are based on real-life.
- 4. Students like to feel that the effort they put into their studies is worthwhile.

 This then translates into a greater interest in learning and more time dedicated to working on the course.





Re-learning Methodology

At TECH we enhance the Harvard case method with the best 100% online teaching methodology available: Re-learning.

Our University is the first in the world to combine the study of clinical cases with a 100% online learning system based on repetition, combining a minimum of 8 different elements in each lesson, which represent a real revolution with respect to simply studying and analyzing cases.

The physician will learn through real cases and by solving complex situations in simulated learning environments. These simulations are developed using state-of-theart software to facilitate immersive learning.





Methodology | 25 tech

At the forefront of world teaching, the Re-learning method has managed to improve the overall satisfaction levels of professionals who complete their studies, with respect to the quality indicators of the best Spanish-speaking online university (Columbia University).

With this methodology we have trained more than 250,000 physicians with unprecedented success, in all clinical specialties regardless of the surgical load. All this in a highly demanding environment, where the students have a strong socio-economic profile and an average age of 43.5 years.

Re-learning will allow you to learn with less effort and better performance, involving you more in your training, developing a critical mindset, defending arguments, and contrasting opinions: a direct equation to success.

In our program, learning is not a linear process, but rather a spiral (we learn, unlearn, forget, and re-learn). Therefore, we combine each of these elements concentrically.

The overall score obtained by our learning system is 8.01, according to the highest international standards.

In this program you will have access to the best educational material, prepared with you in mind:



Study Material

All teaching material is produced by the specialists who teach the course, specifically for the course, so that the teaching content is really specific and precise.

This content is then adapted in an audiovisual format that will create our way of working online, with the latest techniques that allow us to offer you high quality in all of the material that we provide you with.



Latest Techniques and Procedures on Video

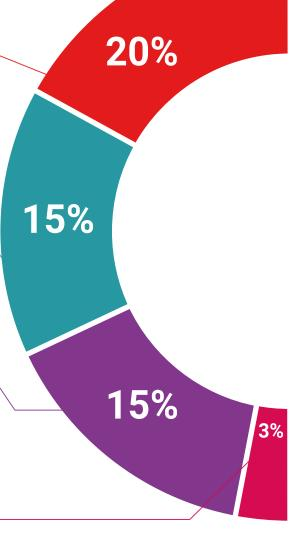
We introduce you to the latest techniques, to the latest educational advances, to the forefront of current medical techniques. All this, in first person, with the maximum rigor, explained and detailed for your assimilation and understanding. And best of all, you can watch them as many times as you want.



Interactive Summaries

We present the contents attractively and dynamically in multimedia lessons that include audio, videos, images, diagrams, and concept maps in order to reinforce knowledge.

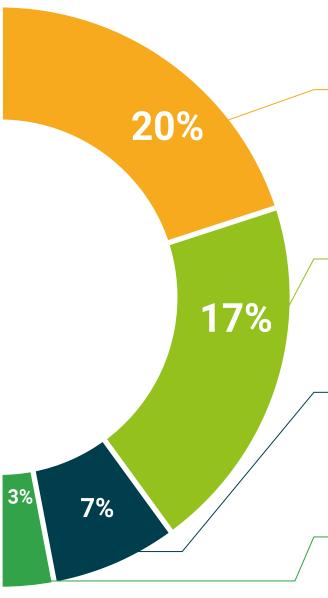
This unique training system for presenting multimedia content was awarded by Microsoft as a "European Success Story".





Additional Reading

Recent articles, consensus documents, international guides... in our virtual library you will have access to everything you need to complete your training.



Expert-Led Case Studies and Case Analysis

Effective learning ought to be contextual. Therefore, we will present you with real case developments in which the expert will guide you through the care provided and the resolution of different situations: a clear and direct way to achieve the highest level of understanding.



Testing & Retesting

We periodically evaluate and re-evaluate your knowledge throughout the program, through assessment and self-assessment activities and exercises: so that you can see how you are achieving your goals.



Classes

There is scientific evidence suggesting that observing third-party experts can be useful.





Quick Action Guides

We offer you the most relevant contents of the course in the form of worksheets or quick action guides. A synthetic, practical, and effective way to help you progress in your learning.







tech 30 | Certificate

This Postgraduate Certificate in Invasive Techniques in Pediatric Emergencies is the most complete and up-to-date scientific program on the market.

After the student has passed the evaluations, they will receive their corresponding certificate issued by **TECH Technological University via tracked delivery.**

The certificate issued by **TECH Technological University** will reflect the qualification obtained in the Postgraduate, and meets the requirements commonly demanded by labor exchanges, competitive examinations, and professionals from career evaluation committees.

Diploma: Postgraduate Certificate in Invasive Techniques in Pediatric Emergencies

ECTS: 7

Number of Hours: 175





Postgraduate Certificate

Invasive Techniques in Pediatric Emergencies

Course Modality: Online

Duration: 8 weeks

Certificate: TECH Technological University

7 ECTS Credits

Teaching Hours: 175

