



# Postgraduate Certificate HBOT in Healing and Infectious Pathology

» Modality: online

» Duration: 6 weeks

» Certificate: TECH Technological University

» Dedication: 16h/week

» Schedule: at your own pace

» Exams: online

We bsite: www.techtitute.com/us/medicine/postgraduate-certificate/HBOT-healing-infectious-pathology

# Index

p. 28

Certificate





# tech 06 | Introduction

HBOT is on the rise due to its value as an adjuvant tool in different medical specialties, although the specialization of healthcare personnel is still necessary.

In this Postgraduate Certificate, evidence-based medicine in necrotizing infections, diabetic foot, chronic wounds, vascular ulcers, vasculitis, post-surgical wounds, grafts and flaps, burns and clinical cases of different complex wounds such as pyoderma gangrenosum and others are described.

The experience in these wounds with medium pressure chambers and the experimental evidence of the physiological effects triggered at these pressures are presented, which could support the fact of the good evolution experienced with HBOT in the treatment of wounds, with lower pressures than those described in the literature.

On the other hand, professionals from the Spanish and Argentinean Association of Hyperbaric Medicine and Research present the different lines of research of medium pressure HBOT in wounds and their preliminary results.

This **Postgraduate Certificate in HBOT in Healing and Infectious Pathology** contains the most complete and up-to-date scientific program on the market. The most outstanding features of the University Course are:

- Development of practical cases presented by experts in Hyperbaric Medicine.
- The graphic, schematic, and eminently practical contents with which they are created, provide scientific and practical information on the disciplines that are essential for professional practice.
- Developments in Hyperbaric Medicine.
- Practical exercises where self-assessment can be used to improve learning.
- Special emphasis on innovative methodologies in Hyperbaric Medicine.
- Theoretical lessons, questions to the expert, debate forums on controversial topics, and individual reflection assignments
- Content that is Accessible from any Fixed or Portable device with an Internet Connection



Don't miss the opportunity to study at the largest private online university in the Spanish-speaking world".

# Introduction | 07 tech



This Postgraduate Certificarte is the best investment you can make in the selection of a refresher program for two reasons: in addition to updating your knowledge in HBOT in Healing and Infectious Pathology, you will obtain a degree endorsed by TECH - Technological University".

It includes in its teaching staff professionals belonging to the field of Hyperbaric Medicine, who pour into this training the experience of their work, in addition to recognized specialists from reference societies and prestigious universities.

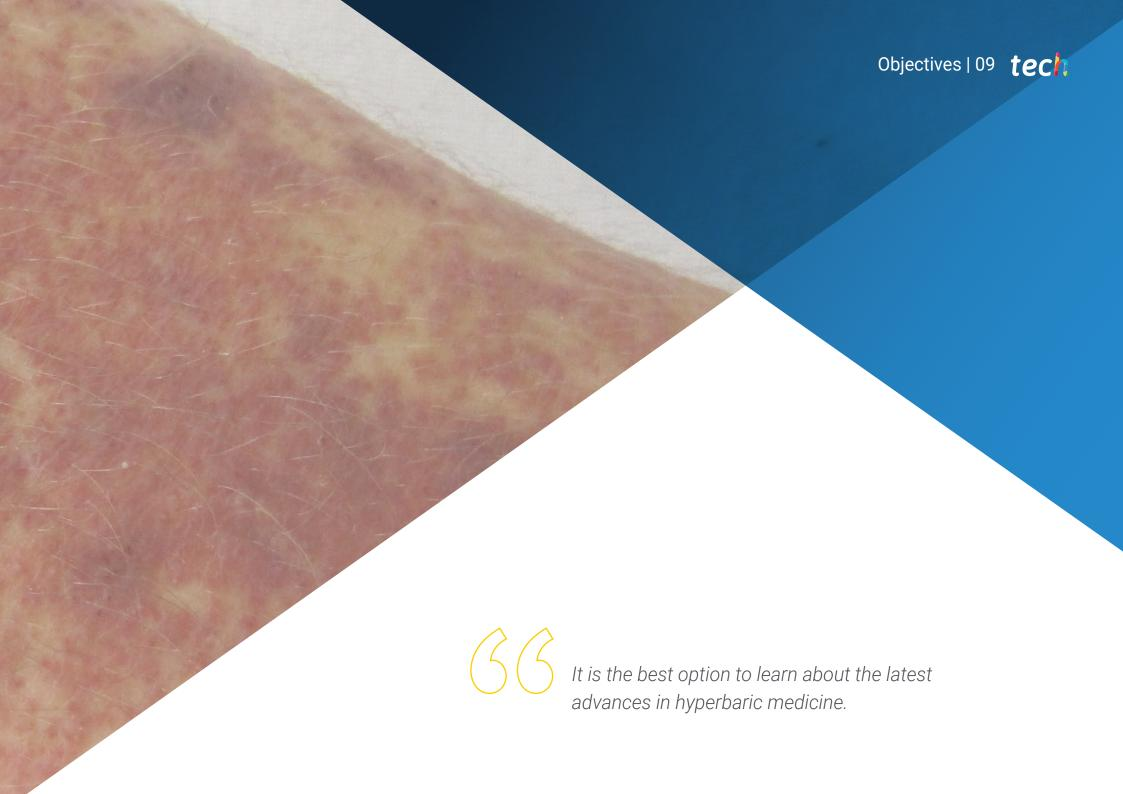
Its multimedia content, developed with the latest educational technology, will allow the professional a situated and contextual learning, that is, a simulated environment that will provide an immersive training programmed to train in real situations.

Problem-based learning is the main focus of the design of this program, by means of which the Specialist must try to solve the different situations of professional practice that arise throughout the Postgraduate Certificate. For this purpose, the professional will be assisted by an innovative interactive video system developed by renowned and experienced experts in HBOT in Healing and Infectious Pathology.

This training comes with the best didactic material, providing you with a contextual approach that will facilitate your learning.

This Postgraduate Certificate 100% online and will enable you to combine your studies while increasing your knowledge in this field.





# tech 10 | Objectives



# **General Objectives**

- Promote the usefulness of hyperbaric oxygenation treatment in different medical specialties.
- Train health professionals on the foundations, mechanisms of action, indications, contraindications and applications of hyperbaric oxygen.
- Study the degree of evidence published and the recommendations and indications of the different scientific societies related to Hyperbaric Medicine.
- Recognise the potential applications of hyperbaric oxigen in different clinical cases and the benefits that can be achieved with the treatment, as well as performing the indication and detection of the contraindications.







# **Specific Objectives**

- Present the scientific evidence of HBOT on different types of complex wounds and burns.
- Training in the role of HBOT in wound healing process.
- Up-to-date information on the evidence of the physiological therapeutic effects of HBOT on wound healing and medium pressure.
- Demonstrate the experience in these applications with a presentation of clinical cases.

Update your knowledge through this Postgraduate Certificate in HBOT in Scarring and Infectious Pathology.







# tech 14 | Course Management

# Management



# Dr. Cannellotto, Mariana


- President of AAMHEI Biobarica Medical Director
- Specialist in Hyperbaric Medicine, Medical Clinic

# Codirector



# Dr. Jordá Vargas, Liliana

- Degree in Clinical Biochemistry
- Microbiology
- Scientific Director of AEMHEI and AAMHEI
- Biobarica Scientific and Clinical Research Director



# Course Management | 15 tech

### **Professors**

### Dr. Emilia Fraga, Pilar María

- FINES Teacher
- AAMHEI Pedagogical Assistant

# Dr. López Jiménez, Elías

- Degree in Medicine from the Complutense University of Madrid
- Specialist in Radiotherapeutic Oncology via RMI, La Princesa Hospital

### Dr. Navarro Viltre, Bárbara Ivonne

- Deputy of the Emergency Department of the General Hospital of Catalonia
- Specialist in Family and Community Medicine
- Head of Hyperbaric Medicine unit at Cataluyna Hospital

### Dr. Ramallo, Rubén Leonardo

- Master of Psycho neuro immuno endocrinology
- Biobarica Medical Doctor Núñez and Larrea
- Director of the AAMHEI Medical Clinic Commission

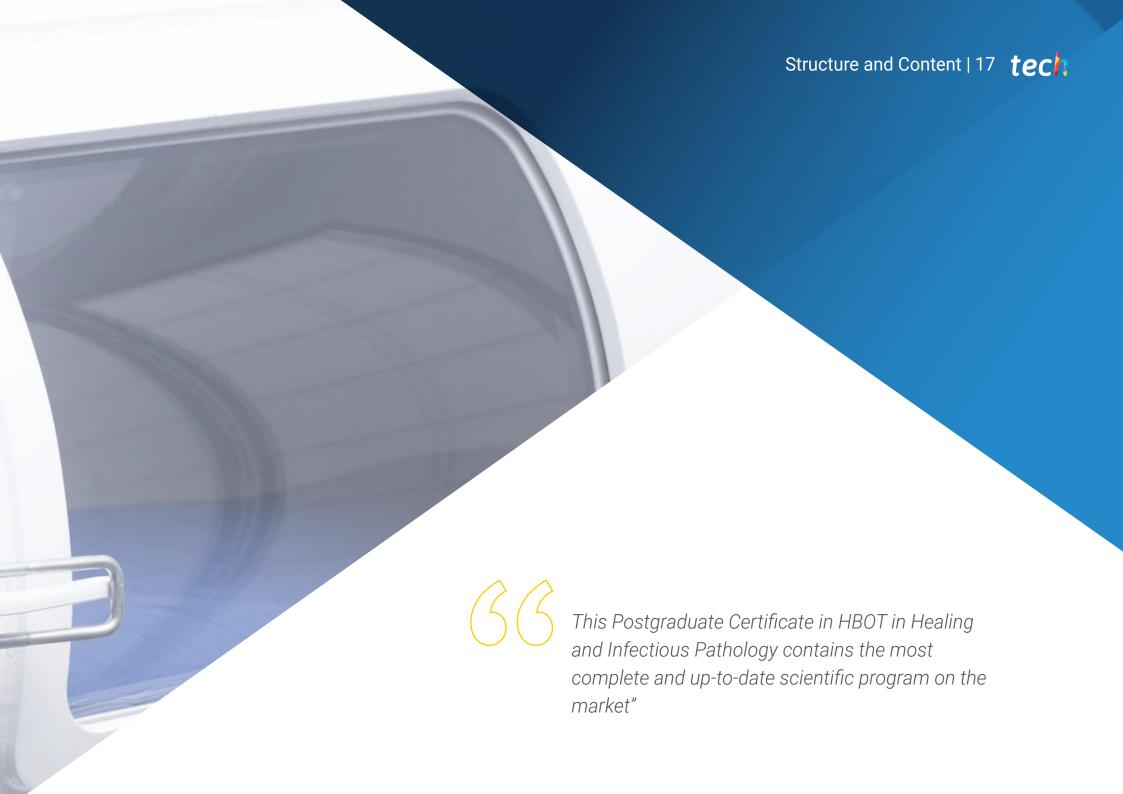
### Dr. Romero-Feris, María Delfina

- President of AEMHEI
- Biobaric Medical Director Spain

# Dr. Verdini, Fabrizio

- Diploma in Public Health Management
- · Master's Degree in Healthcare Management






# tech 18 | Structure and Content

# Module 1. HBOT in Wound Healing Process and Infectious Pathology

- 1.1. HBOT in Healing Physiology
- 1.2. Medium Pressure and Wound Healing
  - 1.2.1. Effective Angiogenesis
  - 1.2.2. Equivalent Osteogenesis
  - 1.2.3. Anti-inflammatory Effect in Medium Pressure
- 1.3. Necrotizing Infections
- 1.4. HBOT in Chronic Ulcers and Diabetic Foot
- 1.5. Burns
- 1.6. Injuries from Radiofrequency Lesions and Hyperbaric Oxygen
- 1.7. HBOT in Crush Syndrome
- 1.8. Vasculitis and HBOT
- 1.9. HBOT in Pyoderma Gangrenosum
- 1.10. Evidence of HBOT in Other Injuries and Dermatological Conditions

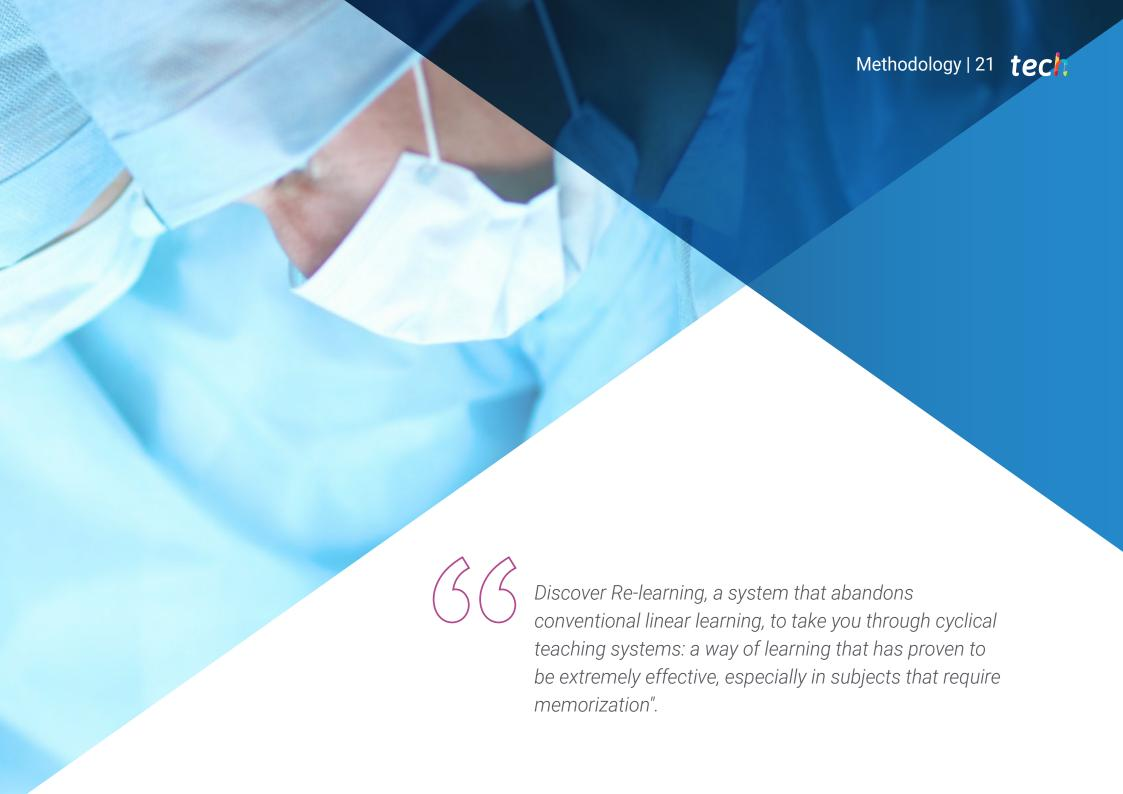






This training will allow you to advance in your career comfortably"





# tech 24 | Methodology

### At TECH we use the Case Method

In a given situation, what would you do? Throughout the program, you will be presented with multiple simulated clinical cases based on real patients, where you will have to investigate, establish hypotheses and, finally, resolve the situation. There is abundant scientific evidence on the effectiveness of the method. Specialists learn better, faster, and more sustainably over time.

With TECH you can experience a way of learning that is shaking the foundations of traditional universities around the world.



According to Dr. Gérvas, the clinical case is the annotated presentation of a patient, or group of patients, which becomes a "case", an example or model that illustrates some peculiar clinical component, either because of its teaching potential or because of its uniqueness or rarity. It is essential that the case is based on current professional life, trying to recreate the real conditions in professional medical practice.



Did you know that this method was developed in 1912 at Harvard for law students? The case method consisted of presenting students with real-life, complex situations for them to make decisions and justify their decisions on how to solve them. In 1924, Harvard adopted it as a standard teaching method.

### The effectiveness of the method is justified by four fundamental achievements:

- Students who follow this method not only grasp concepts, but also develop their mental capacity by evaluating real situations and applying their knowledge.
- 2. The learning process has a clear focus on practical skills that allow the student to better integrate into the real world.
- 3. Ideas and concepts are understood more efficiently, given that the example situations are based on real-life.
- Students like to feel that the effort they put into their studies is worthwhile.
   This then translates into a greater interest in learning and more time dedicated to working on the course.





# **Re-Learning Methodology**

At TECH we enhance the Harvard case method with the best 100% online teaching methodology available: Re-learning.

Our University is the first in the world to combine the study of clinical cases with a 100% online learning system based on repetition, combining a minimum of 8 different elements in each lesson, which represent a real revolution with respect to simply studying and analyzing cases.

The physician will learn through real cases and by solving complex situations in simulated learning environments. These simulations are developed using state-of-theart software to facilitate immersive learning.





# Metodology | 27 tech

At the forefront of world teaching, the Re-learning method has managed to improve the overall satisfaction levels of professionals who complete their studies, with respect to the quality indicators of the best Spanish-speaking online university (Columbia University).

With this methodology we have trained more than 250,000 physicians with unprecedented success, in all clinical specialties regardless of the surgical load. All this in a highly demanding environment, where the students have a strong socio-economic profile and an average age of 43.5 years.

Re-learning will allow you to learn with less effort and better performance, involving you more in your specialization, developing a critical mindset, defending arguments, and contrasting opinions: a direct equation to success.

In our program, learning is not a linear process, but rather a spiral (we learn, unlearn, forget, and re-learn). Therefore, we combine each of these elements concentrically.

The overall score obtained by our learning system is 8.01, according to the highest international standards.

In this program you will have access to the best educational material, prepared with you in mind:



### **Study Material**

All teaching material is produced by the specialists who teach the course, specifically for the course, so that the teaching content is highly specific and precise.

This content is then adapted in an audiovisual format that will create our way of working online, with the latest techniques that allow us to offer you high quality in all of the material that we provide you with.



### **Latest Techniques and Procedures on Video**

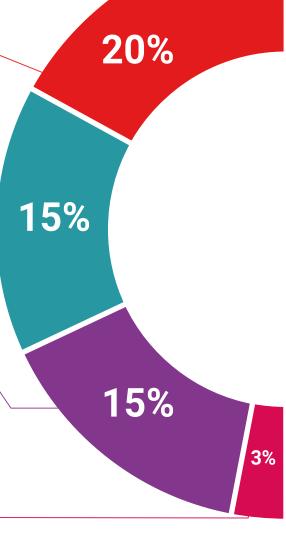
We introduce you to the latest techniques, to the latest educational advances, to the forefront of current medical techniques. All this, in first person, with the maximum rigor, explained and detailed for your assimilation and understanding. And best of all, you can watch them as many times as you want.



### **Interactive Summaries**

We present the contents attractively and dynamically in multimedia lessons that include audio, videos, images, diagrams, and concept maps in order to reinforce knowledge.

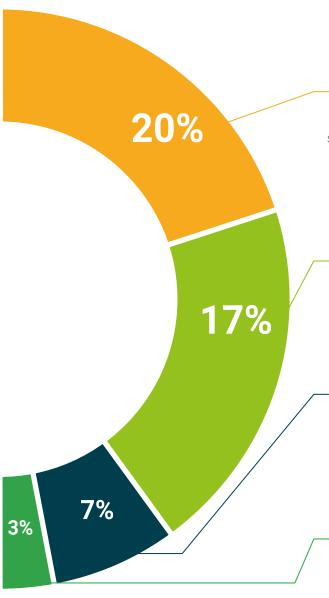
This unique multimedia content presentation training system was awarded by Microsoft as a "European Success Story".





### **Additional Reading**

Recent articles, consensus documents, international guides. in our virtual library you will have access to everything you need to complete your training.



### **Expert-Led Case Studies and Case Analysis**

Effective learning ought to be contextual. Therefore, we will present you with real case developments in which the expert will guide you through focusing on and solving the different situations: a clear and direct way to achieve the highest degree of understanding.



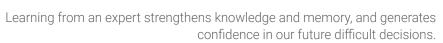
### **Testing & Re-testing**

We periodically evaluate and re-evaluate your knowledge throughout the program, through assessment and self-assessment activities and exercises: so that you can see how you are achieving your goals.



### Classes

There is scientific evidence suggesting that observing third-party experts can be useful.





### **Quick Action Guides**

We offer you the most relevant contents of the course in the form of worksheets or quick action guides. A synthetic, practical, and effective way to help you progress in your learning.







# tech 32 | Certificate

This **Postgraduate Certificate in HBOT in Healing and Infectious Pathology** contains the most complete and up-to-date scientific program on the market.

After the student has passed the assessments, they will receive their corresponding Postgraduate Certificate issued by TECH - Technological University via tracked delivery.

The diploma issued by **TECH - Technological University** will reflect the qualification obtained in the Postgraduate Certificate, and meets the requirements commonly demanded by labour exchanges, competitive examinations, and professional career evaluation..

Title: Postgraduate Certificate in HBOT in Healing and Infectious Pathology

ECTS: 6

Official Number of Hours: 150



<sup>\*</sup>Apostille Convention. In the event that the student wishes to have their paper diploma issued with an apostille, TECH EDUCATION will make the necessary arrangements to obtain it, at an additional cost.

health

augustantee

intermedia

technological

university

# Postgraduate Certificate HBOT in Healing and Infectious Pathology

- » Modality: online
- » Duration: 6 weeks
- » Certificate: TECH Technological University
- » Dedication: 16h/week
- » Schedule: at your own pace
- » Exams: online

