



# Clinical Genetics of Sensory Organ Diseases

» Modality: online

» Duration: 6 weeks

» Certificate: TECH Technological University

» Dedication: 16h/week

» Schedule: at your own pace

» Exams: online

Website: www.techtitute.com/medicine/postgraduate-certificate/clinical-genetics-sensory-organ-diseases

# Index

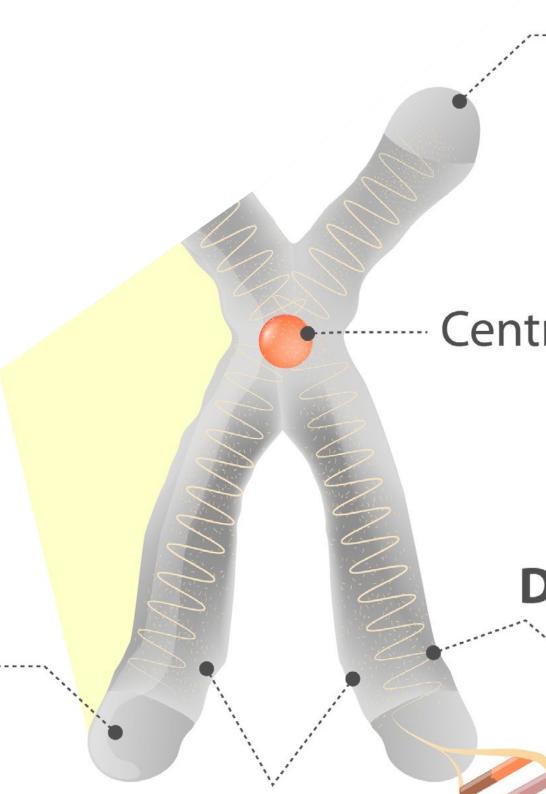
02 Objectives Introduction p. 4 p. 8 05 03 **Course Management** Methodology **Structure and Content** p. 12 p. 16 p. 20 06 Certificate

p. 28

# 01 Introduction

The study of pathologies affecting the sensory organs, from a genetic approach, offers the professional numerous answers and avenues for clinical and reproductive intervention. This course will provide the physician with a complete understanding of the genetic criteria recommended in this approach, so that an effective medical intervention can be performed.

Q arm



# romere





It incorporates the knowledge required to be able to work on clinical and reproductive intervention in the prevention and management of genetic disorders of the senses"

## tech 06 | Introduction

This course will deal with hereditary diseases affecting both vision and hearing, which are a group of various hereditary pathologies that are difficult to diagnose and affect a small number of people. Students will learn about the molecular basis of the hereditary conditions associated with a multitude of genes linked to retinal dystrophies and deafness, both isolated and syndromic, their expression, and their genetic and clinical heterogeneity. We will offer the real experience of a multitude of cases from our daily clinical practice and will deepen the knowledge of a multitude of cases and their management at both clinical and reproductive levels. Several clinical cases will be offered to address, in a practical way, genetic diagnosis as well as treatment and reproductive options. A part of the module will be dedicated to the approach to the latest generic treatments in the field of retinal dystrophies.

This Online Course offers you the characteristics of a high-level scientific, educational and technological course. These are some of its most notable features:

- Latest technology in online teaching software.
- Highly visual teaching system, supported by graphic and schematic contents that are easy to assimilate and understand.
- Practical cases presented by practising experts.
- State-of-the-art interactive video systems.
- Teaching supported by telepractice.
- · Continuous updating and recycling systems.
- · Self-regulating learning: full compatibility with other occupations.
- Practical exercises for self-evaluation and learning verification.
- Support groups and educational synergies: questions to the expert, debate and knowledge forums.
- Communication with the teacher and individual reflection work.
- Content that is accessible from any fixed or portable device with an Internet connection.
- Supplementary documentation databases are permanently available, even after the course.



A specialty of notable interest for the medical professional that you will be able to acquire in an efficient way through this course"



Acquire the ability to work with the most advanced genetic tools, and take a step ahead of the needs that the labor market will increasingly demand from medical professionals"

This program has been developed by professionals from different clinical genetics clinics in which they contribute their experience in daily practice, in the care of patients and families with a variety of hereditary disorders, both in genetic counseling and in prevention programs and prenatal and preconception counseling. The faculty involved in the course also carries out important research work in the field of Genetics.

The course addresses, in its different modules, the basic and necessary knowledge for the management of patients and their diseases in a clinical genetics practice. It offers a practical approach to the different techniques most commonly used for the diagnosis of hereditary diseases, as well as the interpretation of their results. It offers an approach to the diseases that cause the highest number of consultations in daily practice in a Clinical Genetics service

The course contains theoretical text on the subject matter, and practical examples taken from clinical cases that will help the understanding and deepening of knowledge.

This 100% online Postgraduate Certificate will allow you to combine your studies with your professional work while expanding your knowledge in this field.








# tech 10 | Objectives



### **General Objectives**

- To know the historical evolution of knowledge in the area of genetics.
- Learn the use of genetic analysis for diagnostic purposes.
- Learn about all known hereditary cancer syndromes.
- Learn about all known hereditary cancer syndromes.
- Recognize genetic diseases affecting the sensory organs and know how to manage them.
- Detail the molecular basis and mechanisms for the diagnosis of endocrine diseases.
- Know the genetic diseases affecting the central and peripheral nervous system.
- Learn about genetic nephrourological diseases, such as Fabry disease or Alport Syndrome.
- Addressing the different major pediatric diseases.
- Review hematological, metabolic and deposit, cerebral and small vessel diseases.







# **Specific Objectives**

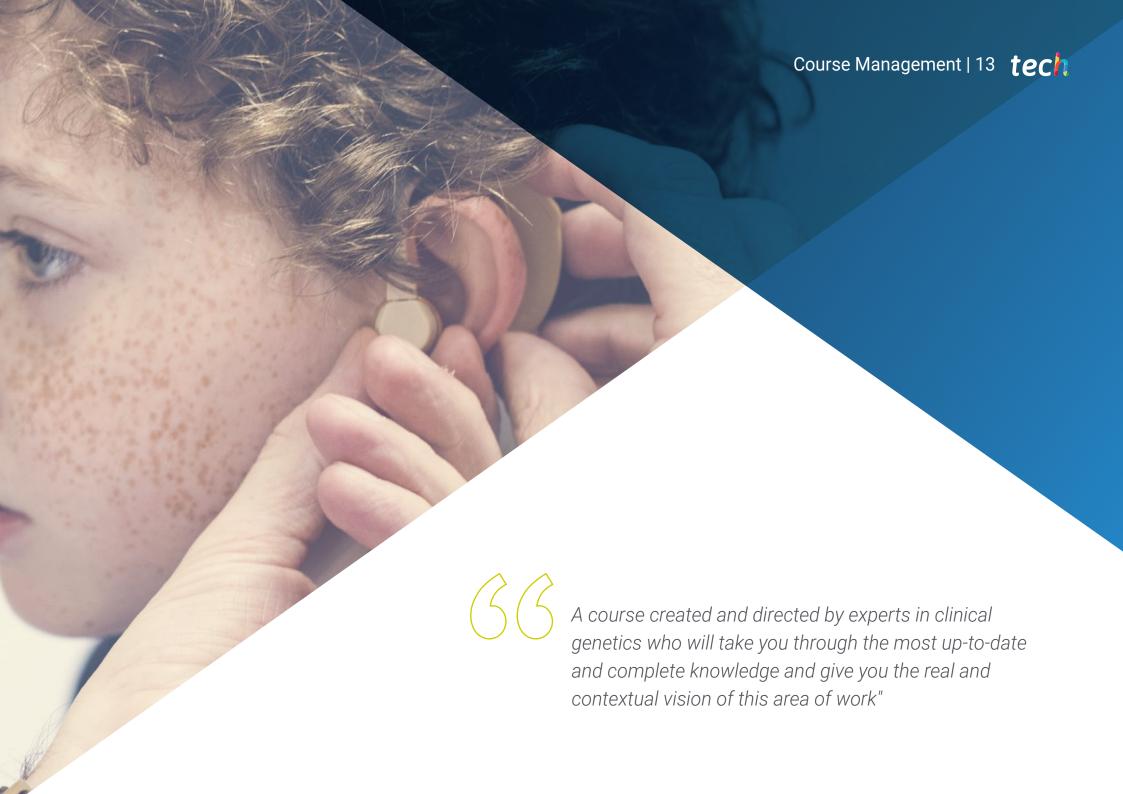
#### Module 1: Genetics of diseases of the sensory organs.

- Comprehensive and updated learning on retinal dystrophies and sensorineural hearing loss.
- To understand in depth the genetic causes and inheritance models.
- Develop information about prognostic diagnosis and risk of disease transmission.



# 03 Course Management

For our course to be of the highest quality, we are proud to work with a teaching staff of the highest level, chosen for their proven track record. Professionals from different areas and fields of expertise that make up a complete, multidisciplinary team. A unique opportunity to learn from the best.



## tech 14 | Course Management

#### Management



#### Dr. S. Tahsin Swafiri Swafiri, M.D.

- Degree in Medicine and General Surgery (University of Extremadura Badajoz).
- Specialist in Clinical Biochemistry and Molecular Pathology (Puerta de Hierro University Hospital, Majadahonda).
- Master's Degree in Rare Diseases (University of Valencia).
- Positions.
- Attending physician in Clinical Genetics at the University Hospitals of Infanta Elena, Rey Juan Carlos I, Fundación Jiménez Díaz and General de Villalba.
- Associate Professor of Genetics at the Francisco de Vitoria University School of Medicine (Pozuelo de Alarcón-Madrid)
- Health Research Institute Jiménez Diaz Foundation University Hospital.

#### **Professors**

#### - Dra. Lorda Sánchez, Isabel María

- Attending Physician at the Genetics Department of the Jimenez Diaz Foundation since January 1999 (20 years).
- Degree in Medicine and Surgery from the University of Zaragoza. 1988
- Doctor of Medicine from the University of Zurich. Year 1991.
- Validated in 1993
- Personal Professional Accreditation in Human Genetics (AEGH)
- Certifications
- Member of the Spanish Association of Human Genetics (AEGH).
- Member of the European Cytogenetics Association (ECA)

#### Dr. Kelly. PhD, MD, Fiona Blanco

- Adjunct physician of the genetics service of the Jiménez Diaz Foundation University Hospital. Institute for Health Research-FJD.
- Adjunct Physician (Area Specialist) of the Genetics Service of the Jiménez Diaz Foundation University Hospital.
- Degree in Medicine and Surgery from the Faculty of Medicine of the Complutense University of Madrid (2004).
- Area Specialist in Clinical Biochemistry since 2009.
- Doctorate in Medicine in 2012
- Professional Master's Degree in Rare Diseases, University of Valencia, Valencia, Spain 2017.
- Postdoctoral Course: University Expert in Clinical Genetics of the University of Alcalá de Henares, Madrid, Spain 2009
- Honorary Research Associate at the Institute of Ofthalmology (IoO), University College London (UCL), London, UK (01/2016-31/12/2020).
- Secretary of the Training and Dissemination Commission of the Spanish Association of Human Genetics

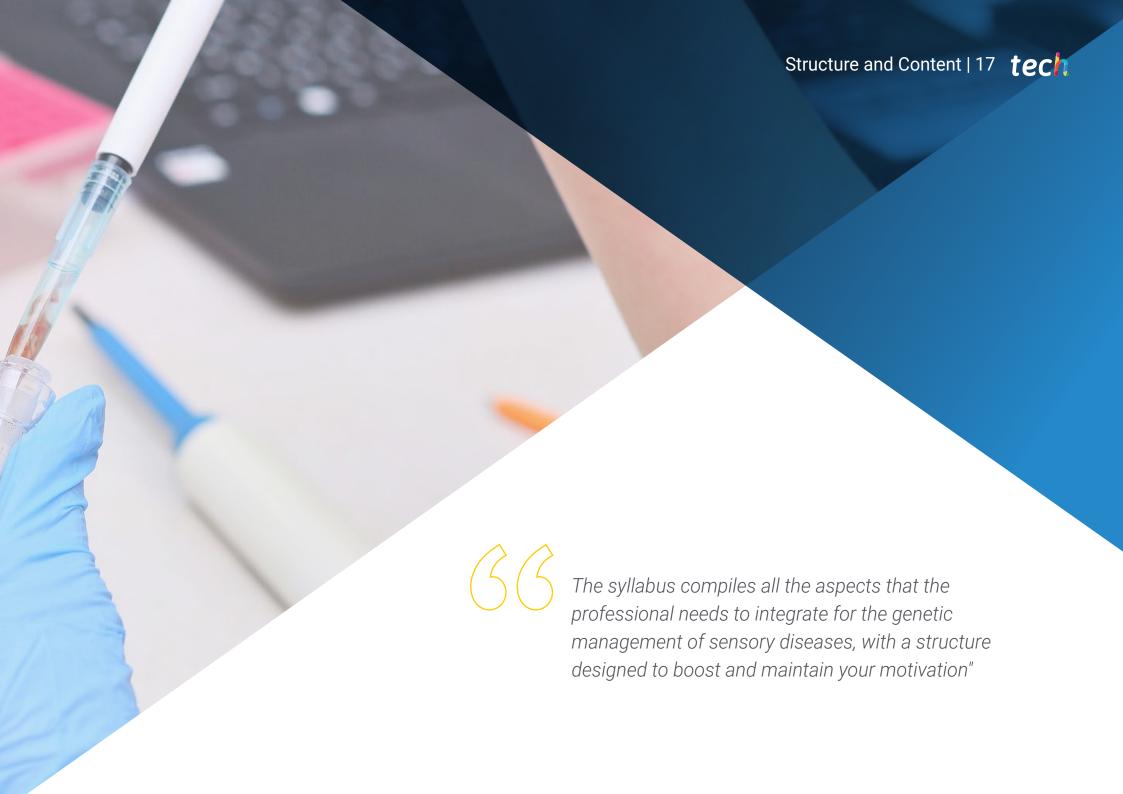
#### Dr. Almoguera Castillo, Berta

- D. in Genetics and Cell Biology. Juan Rodés Researcher (JR17/00020; ISCIII) at the Genetics Service of the Jiménez Díaz Fundation. Madrid.
- 2011: D. in Genetics and Cell Biology. Autonomous University of Madrid. Thesis
   Title: "Utility of pharmacogenetics to predict the efficacy and safety of risperidone in
   the treatment of schizophrenia." Directors: Dr. Carmen Ayuso and Dr. Rafael Dal-Ré
- 2009: Specialized Health Training (FSE) in Clinical Biochemistry. Puerta de Hierro University Hospital, Madrid.
- 2007: Diploma of Advanced Studies with the title "Molecular characterization of mitochondrial diseases with predominant phenotypic expression in cardiac muscle" directed by the Dr. Belén Bornstein Sánchez. Complutense University of Madrid
- 2018-Present: Juan Rodés Researcher (JR17/00020; ISCIII) at the Genetics Service of the Jiménez Díaz Fundation. Madrid.
- 2015 2018: Research Scientist at the Center for Applied Genomics, The Children's Hospital of Philadelphia (USA).



The best professionals are at the best university. Don't miss the opportunity to train with the best"







# tech 18 | Structure and Content

#### Module 1: Genetics of Sensory Organ Diseases.

- 1.1. Peripheral Retinal Dystrophies.
- 1.2. Central Retinal Dystrophies.
- 1.3. Syndromic Retinal Dystrophies.
- 1.4. Optic Atrophy.
- 1.5. Corneal Dystrophies.
- 1.6. Ocular Albinism.
- 1.7. Ocular Malformations.
- 1.8. Sensorineural Hearing Loss of Autosomal Dominant Recessive Inheritance.
- 1.9. Sensorineural Hearing Loss due to Mitochondrial Inheritance.
- 1.10. Syndromic Hearing Loss.







A comprehensive teaching program, structured in teaching units organized to achieve fast and effective learning, with a focus on practical application"






# tech 22 | Methodology

#### At TECH we use the Case Method

In a given situation, what would you do? Throughout the program you will be presented with multiple simulated clinical cases based on real patients, where you will have to investigate, establish hypotheses and, finally, resolve the situation. There is abundant scientific evidence on the effectiveness of the method. Specialists learn better, faster, and more sustainably over time.

With TECH you can experience a way of learning that is shaking the foundations of traditional universities around the world.



According to Dr. Gérvas, the clinical case is the annotated presentation of a patient, or group of patients, which becomes a "case", an example or model that illustrates some peculiar clinical component, either because of its teaching potential or because of its uniqueness or rarity. It is essential that the case is based on current professional life, trying to recreate the real conditions in the physician's professional practice.



Did you know that this method was developed in 1912 at Harvard for law students? The case method consisted of presenting students with real-life, complex situations for them to make decisions and justify their decisions on how to solve them. In 1924, Harvard adopted it as a standard teaching method"

#### The effectiveness of the method is justified by four fundamental achievements:

- 1. Students who follow this method not only grasp concepts, but also develop their mental capacity by evaluating real situations and applying their knowledge.
- 2. The learning process has a clear focus on practical skills that allow the student to better integrate into the real world.
- 3. Ideas and concepts are understood more efficiently, given that the example situations are based on real-life.
- Students like to feel that the effort they put into their studies is worthwhile.
   This then translates into a greater interest in learning and more time dedicated to working on the course.





#### **Re-Learning Methodology**

At TECH we enhance the Harvard case method with the best 100% online teaching methodology available: Re-learning.

Our University is the first in the world to combine the study of clinical cases with a 100% online learning system based on repetition, combining a minimum of 8 different elements in each lesson, which represent a real revolution with respect to simply studying and analyzing cases.

The physician will learn through real cases and by solving complex situations in simulated learning environments.

These simulations are developed using state-of-the-art software to facilitate immersive learning.



# Metodology | 25 tech

At the forefront of world teaching, the Re-learning method has managed to improve the overall satisfaction levels of professionals who complete their studies, with respect to the quality indicators of the best Spanish-speaking online university (Columbia University).

With this methodology we have trained more than 250,000 physicians with unprecedented success, in all clinical specialties regardless of the surgical load. All this in a highly demanding environment, where the students have a strong socio-economic profile and an average age of 43.5 years.

Re-learning will allow you to learn with less effort and better performance, involving you more in your training, developing a critical mindset, defending arguments, and contrasting opinions: a direct equation to success.

In our program, learning is not a linear process, but rather a spiral (we learn, unlearn, forget, and re-learn). Therefore, we combine each of these elements concentrically.

The overall score obtained by our learning system is 8.01, according to the highest international standards.

In this program you will have access to the best educational material, prepared with you in mind:



#### **Study Material**

All teaching material is produced by the specialists who teach the course, specifically for the course, so that the teaching content is highly specific and precise.

This content is then adapted in an audiovisual format that will create our way of working online, with the latest techniques that allow us to offer you high quality in all of the material that we provide you with.



#### **Latest Techniques and Procedures on Video**

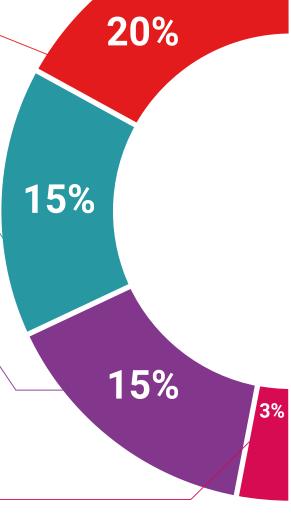
We introduce you to the latest techniques, to the latest educational advances, to the forefront of current medical techniques. All this, in first person, with the maximum rigor, explained and detailed for your assimilation and understanding. And best of all, you can watch them as many times as you want.



#### **Interactive Summaries**

We present the contents attractively and dynamically in multimedia lessons that include audio, videos, images, diagrams, and concept maps in order to reinforce knowledge.

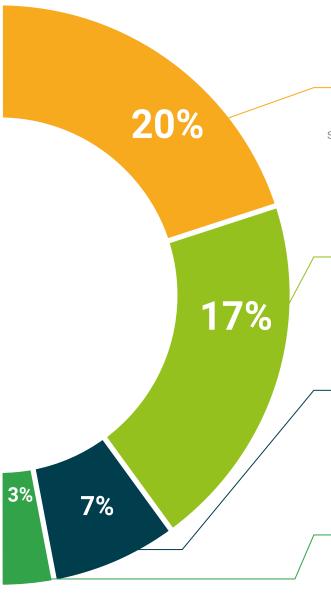
This unique multimedia content presentation training system was awarded by Microsoft as a "European Success Story".





#### **Additional Reading**

Recent articles, consensus documents, international guides. in our virtual library you will have access to everything you need to complete your training.



#### **Expert-Led Case Studies and Case Analysis**

Effective learning ought to be contextual. Therefore, we will present you with real case developments in which the expert will guide you through focusing on and solving the different situations: a clear and direct way to achieve the highest degree of understanding.



#### **Testing & Re-testing**

We periodically evaluate and re-evaluate your knowledge throughout the program, through assessment and self-assessment activities and exercises: so that you can see how you are achieving your goals.



#### Classes

There is scientific evidence suggesting that observing third-party experts can be useful.



Learning from an expert strengthens knowledge and memory, and generates confidence in our future difficult decisions.

#### **Quick Action Guides**

We offer you the most relevant contents of the course in the form of worksheets or quick action guides. A synthetic, practical, and effective way to help you progress in your learning.







## tech 30 | Certificate

This Postgraduate Certificate in Clinical Genetics of Sensory Organ Diseases contains the most complete and up-to-date scientific program on the market.

After students have passed the assessments, they will receive by certified mail their Postgraduate Certificate issued by TECH Technological University.

The certificate issued by **TECH Technological University** will reflect the qualification obtained in the Postgraduate, and meets the requirements commonly demanded by labor exchanges, competitive examinations, and professionals career evaluation committees.

Title: Postgraduate Certificate in Clinical Genetics of Sensory Organ Diseases ECTS: 6

Official Number of Hours: 150 hours.



<sup>\*</sup>Apostille Convention. In the event that the student wishes to have their paper diploma issued with an apostille, TECH EDUCATION will make the necessary arrangements to obtain it, at an additional cost.

technological university



# Postgraduate Certificate

Clinical Genetics of Sensory Organ Diseases

- » Modality: online
- » Duration: 6 weeks
- » Certificate: TECH Technological University
- » Dedication: 16h/week
- » Schedule: at your own pace
- » Exams: online

