



# Advanced Master's Degree Update on Urology

» Modality: online» Duration: 2 years

» Certificate: TECH Global University

» Accreditation: 120 ECTS

» Schedule: at your own pace

» Exams: online

Website: www.techtitute.com/us/medicine/advanced-master-degree/advanced-master-degree-update-urology

# Index

02 Introduction to the Program Why Study at TECH? p. 4 p. 8 03 05 **Syllabus Teaching Objectives** Study Methodology p. 12 p. 24 p. 30 06 **Teaching Staff** Certificate p. 66 p. 40





## tech 06 | Introduction to the Program

According to a new study conducted by the World Health Organization, Urological Diseases affect more than 250 million people globally. In this sense, the institution foresees that this rate will increase significantly in the coming years due to factors such as the aging of the population, changes in lifestyle or the increase in the prevalence of chronic pathologies. In the face of this reality, practitioners need to stay at the forefront of the latest innovations in the field of urology to improve clinical outcomes and reduce the burden of these conditions.

In this context, TECH has created a pioneering program in Update in Urology. Designed by references in this field, the academic itinerary will delve into issues ranging from the particularities of the molecular biology of cancer or the use of the most modern diagnostic techniques to assess the clinical status of patients to the use of the latest generation of technological tools such as multiparametric magnetic resonance imaging. As a result, graduates will acquire advanced clinical skills to develop personalized treatment plans, lead multidisciplinary teams and apply the latest therapeutic innovations to improve the quality of life of patients.

Regarding the methodology of this program, TECH offers a 100% online educational environment, which allows physicians to combine their studies with the rest of their regular responsibilities. It also employs its unique Relearning system, based on the repetition of key concepts to fix knowledge and facilitate the updating of knowledge. The only requirement is that professionals have a device with Internet access, even their own cell phone. In this way, they will be able to enter the Virtual Campus to enjoy an educational experience that will elevate their career horizons to a higher level. In addition, the program will include the participation of renowned International Guest Directors, who will give detailed Masterclasses.

This **Advanced Master's Degree in Update on Urology** contains the most complete and up-to-date scientific program on the market. Its most notable features are:

- Practical cases presented by experts in Urology
- The graphic, schematic, and practical contents with which they are created, provide scientific and practical information on the disciplines that are essential for professional practice
- Practical exercises where the self-assessment process can be carried out to improve learning
- Its special emphasis on innovative methodologies in urological clinic practice
- Theoretical lessons, questions to the expert, debate forums on controversial topics, and individual reflection assignments
- Content that is accessible from any fixed or portable device with an Internet connection



Prestigious International Guest Directors will give exclusive Masterclasses that will help you master sophisticated techniques such as reconstructive procedures"

### Introduction to the Program | 07 tech



You will delve into the integration of sophisticated technology such as Focal Therapies, which will help you increase accuracy and adherence to urological treatments"

Its teaching staff includes professionals from the field of Urology, who contribute their work experience to this program, as well as renowned specialists from leading companies and prestigious universities.

The multimedia content, developed with the latest educational technology, will provide the professional with situated and contextual learning, i.e., a simulated environment that will provide an immersive learning experience designed to prepare for real-life situations.

This program is designed around Problem-Based Learning, whereby the student must try to solve the different professional practice situations that arise throughout the program. For this purpose, the professional will be assisted by an innovative interactive video system created by renowned and experienced experts.

Thanks to the Relearning system used by TECH, you will reduce the long hours of study and memorization. You will update your knowledge in a natural way!

You will design individualized therapeutic strategies for the optimal approach to diseases such as renal carcinoma.







### tech 10 | Why Study at TECH?

#### The world's best online university, according to FORBES

The prestigious Forbes magazine, specialized in business and finance, has highlighted TECH as "the best online university in the world" This is what they have recently stated in an article in their digital edition in which they echo the success story of this institution, "thanks to the academic offer it provides, the selection of its teaching staff, and an innovative learning method oriented to form the professionals of the future".

#### The best top international faculty

TECH's faculty is made up of more than 6,000 professors of the highest international prestige. Professors, researchers and top executives of multinational companies, including Isaiah Covington, performance coach of the Boston Celtics; Magda Romanska, principal investigator at Harvard MetaLAB; Ignacio Wistumba, chairman of the department of translational molecular pathology at MD Anderson Cancer Center; and D.W. Pine, creative director of TIME magazine, among others.

#### The world's largest online university

TECH is the world's largest online university. We are the largest educational institution, with the best and widest digital educational catalog, one hundred percent online and covering most areas of knowledge. We offer the largest selection of our own degrees and accredited online undergraduate and postgraduate degrees. In total, more than 14,000 university programs, in ten different languages, making us the largest educational institution in the world.



The most complete syllabus





World's
No.1
The World's largest
online university

## The most complete syllabuses on the university scene

TECH offers the most complete syllabuses on the university scene, with programs that cover fundamental concepts and, at the same time, the main scientific advances in their specific scientific areas. In addition, these programs are continuously updated to guarantee students the academic vanguard and the most demanded professional skills. and the most in-demand professional competencies. In this way, the university's qualifications provide its graduates with a significant advantage to propel their careers to success.

#### A unique learning method

TECH is the first university to use Relearning in all its programs. This is the best online learning methodology, accredited with international teaching quality certifications, provided by prestigious educational agencies. In addition, this innovative academic model is complemented by the "Case Method", thereby configuring a unique online teaching strategy. Innovative teaching resources are also implemented, including detailed videos, infographics and interactive summaries.

#### The official online university of the NBA

TECH is the official online university of the NBA. Thanks to our agreement with the biggest league in basketball, we offer our students exclusive university programs, as well as a wide variety of educational resources focused on the business of the league and other areas of the sports industry. Each program is made up of a uniquely designed syllabus and features exceptional guest hosts: professionals with a distinguished sports background who will offer their expertise on the most relevant topics.

#### **Leaders in employability**

TECH has become the leading university in employability. Ninety-nine percent of its students obtain jobs in the academic field they have studied within one year of completing any of the university's programs. A similar number achieve immediate career enhancement. All this thanks to a study methodology that bases its effectiveness on the acquisition of practical skills, which are absolutely necessary for professional development.









#### **Google Premier Partner**

The American technology giant has awarded TECH the Google Premier Partner badge. This award, which is only available to 3% of the world's companies, highlights the efficient, flexible and tailored experience that this university provides to students. The recognition not only accredits the maximum rigor, performance and investment in TECH's digital infrastructures, but also places this university as one of the world's leading technology companies.

#### The top-rated university by its students

Students have positioned TECH as the world's toprated university on the main review websites, with a highest rating of 4.9 out of 5, obtained from more than 1,000 reviews. These results consolidate TECH as the benchmark university institution at an international level, reflecting the excellence and positive impact of its educational model.





### tech 14 | Syllabus

## **Module 1.** Update in Oncological Principles, Functional Sequelae and Supportive Treatment of Patients with Urologic Tumors

- 1.1. Molecular Biology of Cancer
- 1.2. Prognostic Factors, Tumor Markers and Paraneoplastic Syndromes in Urologic Oncologic Pathology
- 1.3. Tumor Genetics
- 1.4. Oncologic Emergencies in Urology
- 1.5. Oncologic Principles: Etiology, Susceptibility, Epidemiological
- 1.6. Principles of Urologic Surgical Oncology
- 1.7. Clinical Trials in Urologic Oncology Patients
- 1.8. Supportive Care of the Oncologic Patient in Urology
- 1.9. Genitourinary Functional Sequelae of Oncologic Treatments in Urology.
  - 1.9.1. Surgical Andrology
  - 1.9.2. Reconstructive Surgery
- 1.10. Nuclear Medicine and Molecular Imaging in Oncologic Tumor Pathology
  - 1.10.1. Scientific Evidence in Urologic Oncology
  - 1.10.2. New Tracers

## **Module 2.** Advances in the Diagnosis, Treatment and Monitoring of Non-Muscle Invasive Bladder Carcinoma

- 2.1. Epidemiology and Etiopathogenesis
- 2.2. Pathologic Anatomy
  - 2.2.1. TNM
  - 2.2.2. WHO
  - 2.2.3. Biopsies/Samples
  - 2.2.4. Risk Factors
  - 2.2.5. Other Factors: T1A-A, Lymphovascular Invasion, Variants, Markers, etc.
  - 2.2.6. CIS
- 2.3. Diagnosis Part I
  - 2.3.1. Clinical Symptoms
  - 2.3.2. Imaging Tests
  - 2.3.3. Urine Cytology
  - 2.3.4. Molecular Markers (Clinical Applications to Date)

- 2.4. Diagnosis Part II
  - 2.4.1. Cystoscopy
  - 2.4.2. Photodynamic Diagnosis
  - 2.4.3. NBI
  - 2.4.4. Second TURP
- 2.5. Risk Groups
  - 2.5.1. EORTC
  - 2.5.2. Risk and Progression Charts; CUETO
  - 2.5.3. CIS
- 2.6. Adjuvant Treatment with Chemotherapy
  - 2.6.1. Single Dose Post-TURP
  - 2.6.2. Adjuvant
  - 2.6.3. Options to Increase Efficiency
- 2.7. Adjuvant Treatment with BCG
  - 2.7.1. Advantages
  - 2.7.2. Strains
  - 2.7.3. Toxicity and Treatment
  - 2.7.4. Dose
  - 2.7.5. Treatment Plans
- 2.8. Endovesical Alternatives
  - 2.8.1. Doxorubicin
  - 2.8.2. Epirubicin
  - 2.8.3. Gemcitabine
  - 2.8.4. Onco Thiotepa
- 2.9. Adjuvant Treatment of CIS
- 2.10. Treatment Plans in the Event of Standard Treatment Failure
  - 2.10.1. Definition of Failure
  - 2.10.2. After Chemotherapy
  - 2.10.3. After BCG
- 2.11. Radical Cystectomy in Non-Muscle Invasive Bladder Carcinoma
  - 2.11.1. Fundamentals
  - 2.11.2. Immediate vs. Early Onset
  - 2.11.3. After BCG Failure
- 2.12. Monitoring

## **Module 3.** Advances in the Diagnosis, Treatment and Monitoring of Muscle Invasive Bladder Carcinoma

- 3.1. Pathologic Anatomy
  - 3.1.1. Lymph Node Involvement
  - 3.1.2. Margins
  - 3.1.3. Histological Variants
  - 3.1.4. Muscle Invasion Pattern
  - 3.1.5. Markers: p53, etc
  - 3.1.6. TNM
- 3.2. Urethral Involvement and Concomitant Prostate Cancer
- 3.3. Staging
  - 3.3.1. Local: MRI and CT
  - 3.3.2. Lymph Node: MRI; CT; PET
  - 3.3.3. TUS: UROTAC
  - 3.3.4. Future: FDG-PET-CT; DCE-MRI; DWI-MRI
- 3.4. Radiotherapy
  - 3.4.1. Neoadjuvant
  - 3.4.2. Palliative
  - 3.4.3. Adjuvant
- 3.5. Neoadjuvant Chemotherapy
- 3.6. Radical Cystectomy
  - 3.6.1. Risk Assessment
  - 3.6.2. Delay Time
  - 3.6.3. Lymphadenectomy: Extent and Number
  - 3.6.4. Urinary Diversion
  - 3.6.5. Postoperative Complications
  - 3.6.6. Palliative Cystectomy
  - 3.6.7. Laparoscopic vs Robotic Surgery
- 3.7. Bladder Preservation Programs
  - 3.7.1. TURBT
  - 3.7.2. Radiotherapy
  - 3.7.3. Chemotherapy
  - 3.7.4 Multimodal Treatments

- 3.8. Neoadjuvant Chemotherapy
- 3.9. Metastatic Cancer
  - 3.9.1. Poor Prognosis Factors
  - 3.9.2. Prognostic Groups/Adverse Factors
  - 3.9.3. Definition of Cisplatin "Ineligible"
  - 3.9.4. Single-Agent Chemotherapy
  - 3.9.5. Standard Cisplatin "Eligible" Patient Treatment
  - 3.9.6. Alternative/2nd Line Treatment of Cisplatin "Eligible" Patients.
  - 3.9.7. Treating "Ineligible" Patients
  - 3.9.8. Treating Symptomatic Patients
- 3.10. Monitoring
  - 3.10.1. Treatment of Bone Metastases
  - 3.10.2. Rescue Surgery
  - 3.10.3. Urothelial Recurrence: Urethra and TUS
- 3.11. Role of Immunotherapy
- 3.12. Major Ongoing Clinical Trials
- 3.13. Particularities of Other Histologies

## **Module 4.** Advances in the Diagnosis, Treatment and Monitoring of Testicular Cancer

- 4.1. Epidemiology and Staging
- 4.2. Diagnosis and Clinical Staging
  - 4.2.1. Physical Examination
  - 4.2.2. Doppler Ultrasound
  - 4.2.3. Tumor Markers
  - 4.2.4. CAT and MRI
  - 4.2.5. FDG-PET-CAT
  - 4.2.6. TNM
- 4.3. Staging
  - 4.3.1. Risk Groups
  - 4.3.2. Risk Factors/Prognosis

### tech 16 | Syllabus

4.4.	Orchingtomy
4.4.	Orchiectomy

- 4.4.1. Indications
- 4.4.2. Role of Deferred Surgery
- 4.4.3. Conservative Surgery
- 4.4.4. Contralateral Biopsy
- 4.5. Pathologic Anatomy
  - 4.5.1. Role of the Pathologist in the Diagnosis of Testicular Neoplasms
  - 4.5.2. WHO 2016 Classification of Germinal Neoplasms
  - 4.5.3. Diagnostic Algorithm for Non-Germinal Neoplasms
  - 4.5.4. Staging
- 4.6. Stage I Treatment: Seminoma
  - 4.6.1. Monitoring
  - 4.6.2. Radiotherapy
  - 4.6.3. Adjuvant Chemotherapy
  - 4.6.4. Retroperitoneal Lymphadenectomy
  - 4.6.5. Risk-Adapted Treatment
- 4.7. Stage I Treatment: Non-Seminoma
  - 4.7.1. Monitoring
  - 4.7.2. Adjuvant Chemotherapy
  - 4.7.3. Retroperitoneal Lymphadenectomy
  - 4.7.4. Risk-Adapted Treatment
- 4.8. Treatment of Metastatic Germ Cell Tumors
- 4.9. Residual Tumor Mass
- 4.10. Systemic Treatment of Tumor Relapse
- 4.11. Monitoring
- 4.12. Testicular Stromal Tumors: Diagnosis, Treatment and Monitoring

## **Module 5.** Advances in the Diagnosis, Treatment, and Monitoring of Penile Cancer

- 5.1. Epidemiology, Etiology, and Risk Factors
- 5.2. Pathological Anatomy
  - 5.2.1. Premalignant Lesions
  - 5.2.2. Histological Subtypes of Carcinoma of the Penis
  - 5.2.3. TNM
  - 5.2.4. Prognostic Factors
  - 5.2.5. Molecular Biology
- 5.3. Diagnosis and Staging
  - 5.3.1. Clinical Symptoms
  - 5.3.2. Physical Examination
  - 5.3.3. Imaging Tests: Ultrasound; MRI; CT; PET-CT-FDG
- 5.4. Images of Penile and Urethral Cancer
- 5.5. Anatomical Considerations of the Penis and Lymphatic Drainage
- 5.6. Treatment of Penile Cancer I: Surgical Treatment of the Primary Tumor
  - 5.6.1. Non-Invasive Superficial Disease: CIS
  - 5.6.2. Invasive Disease Confined to the Glans Penis: Ta/T1a
  - 5.6.3. Invasive Disease: T1b/T2
    - 5.6.3.1. Confined to Corpus Spongiosum
    - 5.6.3.2. Invasion of Corpus Cavernosum
  - 5.6.4. Invasive Urethral Disease: T3.
  - 5.6.5. Invasive Disease of Adjacent Structures: T4.
- 5.7. Treatment of Carcinoma of the Penis II: Lymph Nodes
  - 5.7.1. Daseler's Inguinal Anatomical Zones
  - 5.7.2. General Considerations

Syllabus | 17 tech

Module 6. Advance	ces in the Diagnosis	, Treatment an	d Monitoring	of Renal
Suprarenal and Re	etroperitoneal Carcir	noma		

- 6.1. Epidemiology and Etiopathogenesis
- 6.2. Diagnostic Imaging and Clinical Staging
  - 6.2.1. Doppler and Contrast Ultrasound: Evaluation of Complicated Renal Cyst, Renal Mass and Dissemination
  - 6.2.2. MRI and CT: Diagnosis, Staging and Monitoring
- 6.3. Pathologic Anatomy
  - 6.3.1. WHO
  - 6.3.2. ISUP
  - 6.3.3. Fuhrman
  - 6.3.4. Clear Cells
  - 6.3.5. Papillary
  - 6.3.6. Chromophobic
  - 6.3.7. Other Histologies
- 6.4. Renal Tumor Biopsy
  - 6.4.1. Technical Aspects
  - 6.4.2. Indications
  - 6.4.3. Side Effects
  - 6.4.4. Efficacy
  - 6.4.5. Cystic Lesions
- 5.5. Prognostic Factors
  - 6.5.1. TNM
  - 6.5.2. Histological Factors
  - 6.5.3. Clinical Factors
  - 6.5.4. Molecular Factors

- 5.7.5.1. cN1/cN2 5.7.5.2. Radical In
  - 5.7.5.2. Radical Inguinal Lymphadenectomy

5.7.3. Risk Stratification for Nodal Involvement in cN0

- 5.7.5.3. Pelvic Lymphadenectomy
- 5.7.6. cN3
- 5.7.7. Controversies in Ilioinguinal Lymphadenectomy
- 5.8. Penile Cancer Treatment III: Radiotherapy

5.7.3.1. Monitoring

5.7.4. Modified Lymphadenectomy

5.7.3.2. Lymph Node Staging

5.7.5. Dynamic Sentinel Lymph Node Biopsy

- 5.8.1. Indications
  - 5.8.1.1. Ta/T1a
  - 5.8.1.2. T2.
- 5.8.2. Lymph Node Involvement
- 5.9. Penile Cancer Treatment IV: Systemic
  - 5.9.1. Adjuvant Chemotherapy
  - 5.9.2. Neoadjuvant Chemotherapy
  - 5.9.3. Palliative Chemotherapy
  - 5.9.4. Targeted Therapy
- 5.10. Monitoring
  - 5.10.1. Overview
  - 5.10.2. Clinical Guides
  - 5.10.3. Local Recurrence
  - 5.10.4. Regional Recurrence
- 5.11. Quality of Life
- 5.12. Primary Urethral Carcinoma

## tech 18 | Syllabus

6.6.	Localize	ed Renal Carcinoma		6.9.3.	Targeted Therapy
	6.6.1.	Monitoring			6.9.3.1. Advances in Targeted Therapy
	6.6.2.	Radical Surgery vs. Nephron-Sparing Surgery			6.9.3.2. IMDC Risk/Prognostic Groups: Therapeutic Implication
	6.6.3.	Nephron-Sparing Surgery			6.9.3.3. Tyrosine Kinase Inhibitors
	6.6.4.	Adrenalectomy			6.9.3.4. Monoclonal Antibodies Against Circulating VEGF
	6.6.5.	Lymphadenectomy			6.9.3.5. mTOR Inhibitors
	6.6.6.	Prenephrectomy Embolization		6.9.4.	1st Line Treatment: Sunitinib
	6.6.7.	Ablative Treatments		6.9.5.	2nd Line Treatment: Pazopanib
6.7.	Advanc	ed Localized Renal Carcinoma		6.9.6.	1st Line Treatment: Other Options
	6.7.1. c	6.7.1. cN+		6.9.7.	1st Line Treatment in Patients with Poor Prognosis: Temsirolimus
	6.7.2.	Unresectable Tumors		6.9.8.	1st Line Treatment Positioning
	6.7.3.	IVC Thrombosis		6.9.9.	2nd Line Treatment: Axitinib
	6.7.4.	Adjuvant and Neoadjuvant Treatment		6.9.10.	2nd Line Treatment: Everolimus
	6.7.5.	Clinical Trials		6.9.11.	2nd Line Treatment: Cabozantinib
6.8.	Advanc	ed or Metastatic Renal Carcinoma		6.9.12.	2nd Line Treatment: Nivolumab
	6.8.1.	The Role of Radical Nephrectomy		6.9.13.	2nd Line Treatment: Subsequent Options
	6.8.2.	Cytoreductive Surgery + Immunotherapy		6.9.14.	Therapeutic Sequencing in Renal Carcinoma: Treatment Positioning
	6.8.3.	Role of Metastasectomy		6.9.15.	Symptomatic Treatment of Patients With Renal Carcinoma
	6.8.4.	Radiotherapy		6.9.16.	Non-Clear Cell Carcinomas
	6.8.5.	Embolization	6.10.	Monito	ring
	6.8.6.	Symptomatic Treatment of Patients with Renal Carcinoma		6.10.1.	Imaging Tests
6.9.	System	ic Treatment		6.10.2.	Recurrence: Local and Distant
	6.9.1.	Chemotherapy		6.10.3.	Ablative Treatments
	6.9.2.	Immunotherapy	6.11.	Drug Re	esistance Mechanism
		6.9.2.1. Advances in Immunotherapy	6.12.	Major D	Developments in Metastatic Kidney Cancer: Ongoing Clinical Trials
		6.9.2.2. α- IFN	6.13.	Suprare	enal Mass
		6.9.2.3. IL-2.		6.13.1.	Differential Diagnosis
		6.9.2.4. Vaccines and Targeted Immunotherapies		6.13.2.	Functioning Mass Diagnosis
		6.9.2.4.1. Tumor Antigen 5T4 + 1st Line Therapies		6.13.3.	Surgical Treatment
		6.9.2.4.2. Anti PD-1 or PD-L1 Antibodies		6.13.4.	Metastatic Cancer

- 6.14. Primary Retroperitoneal Tumors
  - 6.14.1. Differential Diagnosis
  - 6.14.2. Diagnostic Techniques
  - 6.14.3. Surgical Treatment
  - 6.14.4. Metastatic Cancer

## **Module 7.** Advances in the Diagnosis, Treatment and Monitoring of Prostate Cancer

- 7.1. Epidemiology and Risk Factors
- 7.2. Diagnosis
  - 7.2.1. TR
  - 7.2.2. PSA: Density, Kinetics, Ratio, PHI, etc.
  - 7.2.3. Other Markers: Genetic, PCA3, 4K, etc.
  - 7.2.4. Prostate Biopsy
- 7.3. Screening vs. Early Diagnosis
- 7.4. Diagnostic Imaging
  - 7.4.1. Ultrasonography: Sonoelastography, Contrast, Histoscanning, etc.
  - 7.4.2. Bone Scan
  - 7.4.3. CAT
  - 7.4.4. MRI
  - 7.4.5. PET-CAT
  - 7.4.6. mpMRI: Technical Aspects
- 7.5. Pathologic Anatomy
  - 7.5.1. Biopsies
  - 7.5.2. RP Piece
- 7.6. Clinical and Pathologic Staging
- 7.7. Deferred Treatment
  - 7.7.1. Localized Prostate Cancer: AS vs. WW
  - 7.7.2. Locally Advanced
  - 7.7.3. Metastatic

- 7.8. Localized Prostate Cancer
  - 7.8.1. RT: General Information
    - 7.8.1.1. IMRT/IGRT
    - 7.8.1.2. Dose Escalation
    - 7.8.1.3. Hormone Therapy
    - 7.8.1.4. RxT + CT
    - 7.8.1.5. Dose Escalation + Hormone Therapy
  - 7.8.2. PR: General Information
    - 7.8.2.1. Surgical Technique: Open-Laparoscopic-Robotic
    - 7.8.2.2. Conservation of Neurovascular Bundles
  - 7.8.3. Focal Therapy
- 7.9. Radical Prostatectomy
  - 7.9.1. Low-Risk
  - 7.9.2. Medium-Risk
  - 7.9.3. High-Risk and Locally Advanced
  - 7.9.4. Lymphadenectomy and Lymph Node Involvement
  - 7.9.5. Adjuvant and Neoadjuvant Hormone Therapy
  - 7.9.6. Conservation of Neurovascular Bundles: Indications and Results
- 7.10. Radiotherapy
  - 7.10.1. Low-Risk
  - 7.10.2. Medium-Risk
  - 7.10.3. High-Risk
  - 7.10.4. Locally Advanced: MRC P23/PR07; TAP 32; SPCG-7/SFU0-3
  - 7.10.5. Ganglion Chains: RTOG 85-31; UK-STAMPEDE
  - 7.10.6. Proton Therapy
  - 7.10.7. Low-Dose-Rate Brachytherapy
  - 7.10.8. High-Dose-Rate Brachytherapy
  - 7.10.9. RxT after RP: EORTC 22911; ARO; SWOG 8794
  - 7.10.10. Nodes
- 7.11. Cryosurgery
- 7.12. HIFU

### tech 20 | Syllabus

7.13.	Focal Therapy
	7.13.1. Negative Biopsy + Elevated PSA
	7.13. 2. mpMRI
	7.13.3. Biomarkers
	7.13.4. Future
	7.13.5. PI-RADS Scientific Evidence
	7.13.6. Ultrasound-Guided Prostate Biopsy +MRNR
	7.13.6.1. Advances in Ultrasound-Guided Prostate Biopsy
	7.13.6.2. Material
	7.13.6.3. Technique: Transrectal/Transperineal
	7.13.7. Fusion Biopsy
	7.13.8. Cognitive Biopsy
	7.13.9. Scientific Evidence
	7.13.10. Cost-Effectiveness of MRI in the Detection of Prostate Cancer
	7.13.11. Focal Therapy: Index Lesion; Clonal Theory
	7.13.12. Selection Criteria. Risk Stratification
	7.13.13. Energy Sources: HIFU, Cryotherapy, Brachytherapy, Electroporation, Photodynamic Therapy, Cyberknife
	7.13.14. Monitoring and Recurrence
7.14.	
	7.14.1. Standard Treatment: Hormone Therapy
	7.14.2. SWOG: Risk Groups
	7.14.3. Intermittent Blocking
7.15.	Castration Resistance: Etiology
7.16.	CRPC Definition New Criteria
7.17.	Clinicopathological Prognostic Factors in CRPC. Androgen Deprivation in mCPRC. Response Markers
7.18.	Non-Metastatic CRPC (CRPC-M0). Clinical Management. Monitoring Criteria
7.19.	Hormonal Maneuvers in CRPC. Scientific Evidence
7.20.	1st Line Chemotherapy Treatment: Docetaxel
	7.20.1. mCRPC
	7.20.2. CRPC
7.21.	Non-1st Line Chemotherapy Treatment: Cabazitaxel. Other Drugs

7.22.	Hormone Treatment in CRPC: Abiraterone			
	7.22.1. mCRPC			
	7.22.2. CRPC			
7.23.	Hormone Treatment in CRPC: Enzalutamide			
	7.23.1. mCRPC			
	7.23.2. CRPC			
7.24.	Treatment with Bone-Targeted Agents			
	7.24.1. Bisphosphonates			
	7.24.2. Denosumab			
	7.24.3. Radium-223			
7.25.	Immunotherapy in mCRPC			
7.26.	Symptomatic Treatment of Patients with CRPC			
7.27.	Treatment Algorithm in CRPC: Positioning and Sequencing			
7.28.	Mechanisms of Resistance to Hormonal Treatment in CRPC: AR-V7 and Other Related Factors			
7.29.	Molecular Biology of CRPC: BRCA and Related Genes			
7.30.	Molecular Biology of CRPC: Epigenetic. Angiogenesis			
7.31.	Molecular Biology of CRPC: Other Molecular Pathways Involved			
7.32.	Main Ongoing Clinical Trials in CRPC			
7.33.	Future Outlook of CRPC			

#### Module 8. Latest Advances in Surgical Anatomy Laparoscopic Anatomy

- 8.1. Upper Surgical Anatomy
- 8.2. Lower Surgical Anatomy
- 8.3. Surgical Anatomy of the Pelvic Floor

#### Module 9. Basic Aspects of Urologic Surgery

- 9.1. Basic Periopertaive Aspects
- 9.2. Instrumentation and Drainage of the Urinary Tract
- 9.3. Basic Principles of Endourology.
- 9.4. Basic Principles in a Laparoscopy, Minilaparoscopy and 3D
- 9.5. Basic Principles in Robot Assisted Laparoscopic Surgery
- 9.6. Basic Principles in Single Port Laparoscopic Surgery
- 9.7. Basic Principles in Surgery Notes/e-Notes

#### Module 10. Latest Advances in Diagnosis and Treatment Techniques in Urology

- 10.1. Flexible Cystoscopy
- 10.2. Prostate Ultrasound
- 10.3. Testicular Ultrasound / Testicular Doppler
- 10.4. Penile Ultrasound / Penile Doppler
- 10.5. Intravesical Instillation of Drugs
- 10.6. Pyelography
- 10.7. Adult Urodynamic Study
- 10.8. Pediatric Urodynamic Study
- 10.9. Prostate Biopsy
- 10.10. Multiparametric MRI
- 10.11. Bone Scanning
- 10.12. PET-CAT
- 10.13. Isotopic Renogram

#### Module 11. Latest Trends in Suprarenal and Retroperitoneal Surgical Pathology

- 11.1. Right Adrenalectomy
- 11.2. Left Adrenalectomy
- 11.3. Partial Adrenalectomy
- 11.4. Surgery for Adrenal Carcinoma
- 11.5. Excision of Retroperitoneal Tumors

#### Module 12. Latest Trends in Renal Surgical Pathology

- 12.1. Open Radical Nephrectomy with Cava Thrombus
- 12.2. Laparoscopic Intra/Retro Peritoneal Nephrectomy
- 12.3. Partial Nephrectomy / Off Clamp Lumpectomy
- 12.4. Partial Nephrectomy / Selective Lumpectomy or Supraselective Clamping
- 12.5. Living Donor Nephrectomy
- 12.6. Focal Treatment of Renal Tumors

#### Module 13. New Advances in the Field of Kidney Transplant

- 13.1. Renal Extraction
- 13.2. Heterotopic Renal Transplant
- 13.3. Orthotopic Renal Transplant
- 13.4. Robotic Renal Transplant
- 13.5. Renal Autotransplantation
- 13.6. Ureteroneocystostomy. Types

#### Module 14. New Advances in the Field of Vascular Kidney Transplant

- 14.1. Renal Artery Stenosis: Percutaneous Treatment
- 14.2. Renal Artery Stenosis: Surgical Treatment
- 14.3. Renal Artery Aneurysm. Percutaneous Treatment
- 14.4. Renal Artery Aneurysm. Surgical Treatment
- 14.5. Renal Embolization post NLP and NP

#### Module 15. Latest Trends in Surgical Pathology of the Upper Urinary Tract

- 15.1. Laparoscopic Nephroureterectomy and Surgical Treatment of the Distal Ureter
- 15.2. Endoscopic Treatment of the Upper Urinary Tract Tumors
- 15.3. Percutaneous Nephrostomy
- 15.4. Lithiasis Fragmentation Methods: Energy Types
- 15.5. Percutaneous Nephrolithotomy in Prone Position
- 15.6. Percutaneous Nephrolithotomy in Supine Position
- 15.7. "Mini Percutaneous" Nephrolithotomy: Types
- 15.8. Retrograde Intrarenal Surgery (CRIR or RIRS)
- 15.9. Combined Antegrade and Retrograde Surgery (ECIRS / microECIRS)
- 15.10. Ureteral Access Sheaths. Types and Compatabilities
- 15.11. Extracorporeal Shock Wave Lithotripsy (ESWL)
- 15.12. Semi-Rigid Ureteroscopy (SRU): Microureteroscopy (Micro-URS)
- 15.13. Antiretroviral Mechanisms and Techniques
- 15.14. Endourologic Treatment of Infundibular Stenosis Diverticulum

## tech 22 | Syllabus

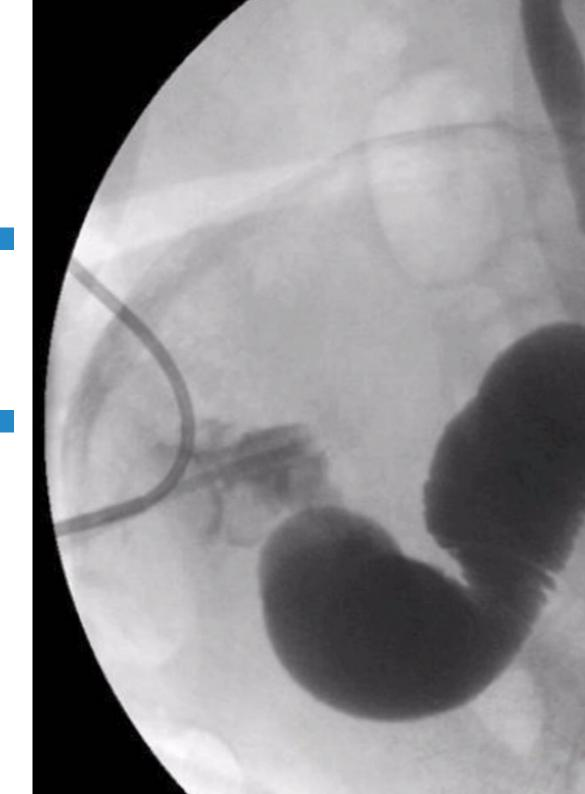
- 15.15. Pyeloplasty and Special Laparoscopic Considerations in Children
- 15.16. Treatment of Ureteral Stenosis: Prosthesis
- 15.17. Treatment of Ureteral Stenosis: Sections
- 15.18. Ureteral Replacement and Reimplantation
- 15.19. Uretero-Intestinal Stenosis: Endoscopic Treatment
- 15.20. Uretero-Intestinal Stenosis: Surgical Treatment

#### Module 16. Latest Trends in Bladder Surgical Pathology

- 16.1. Randomized Bladder Biopsy. Bladder TUR. Bloc TUR. Laser
- 16.2. Hexvix / SPIES / NBI-Assisted Bladder TUR
- 16.3. Laparoscopic Partial and Radical Cystectomy in Males with Urethrectomy: Open Bypass
- 16.4. Laparoscopic / Robotic Cystectomy in Females: Laparoscopic Bypass
- 16.5. Lymphadenectomy in Bladder Cancer
- 16.6. Open and Endoscopic Cystostomy / Cystolithotomy
- 16.7. Vesicoureteral Reflux Surgery
- 16.8. Bladder Diverticulum Surgery

#### Module 17. Latest Trends in Prostate Surgical Pathology

- 17.1. Prostate TUR: Trigonocervicoprostatotomy
- 17.2. Prostatic Vaporization
- 17.3. Prostatic Enucleation
- 17.4. Prostatic Adenomectomy
- 17.5. Urolift, I-Tind
- 17.6. Prostate Prosthesis
- 17.7. Laparoscopic / Robotic Radical Prostatectomy
- 17.8. Radical Prostatectomy with Hydrodissection
- 17.9. Prostatic Radiotherapy (IMRT) / Prostatic Brachytherapy
- 17.10. Focal Therapy: Cryotherapy
- 17.11. Focal Therapy: HIFU (High Intensity Focused Ultrasound)
- 17.12. Focal Therapy: Electroporation
- 17.13. Lymphadenectomy in Prostate Cancer





#### Module 18. Latest Trends in Urethra Surgical Pathology

- 18.1. Endoscopic Treatments of Urethral Lithiasis
- 18.2. Posterior Urethroplasty
- 18.3. Anterior Urethroplasty
- 18.4. Hypospadias Surgery in Children
- 18.5. Hypospadias Surgery in Adults
- 18.6. Urethral Fistulas
- 18.7. Female Urethra Stenosis
- 18.8. Urethral Diverticulum Surgery in Women
- 18.9. Regenerative Medicine in Urethral Pathology

#### Module 19. Latest Trends in Penile Surgical Pathology

- 19.1. Gland Decortication and Penectomy
- 19.2. Penile Incurvation Surgery
- 19.3. Penis Prothesis
- 19.4. Lymphadenectomy in Penile Cancer

#### Module 20. Latest Trends in Scrotal and Testicular Surgical Pathology

- 20.1. Vasectomy and Vasovasostomy
- 20.2. Surgical Treatment of Varicocele
- 20.3. Surgical Treatment of Hydrocele
- 20.4. Orchidopexy
- 20.5. Orchiectomy
- 20.6. Sperm Retrieval Techniques
- 20.7. Lymphadenectomy in Testicular Cancer

## **Module 21.** New Advances in the Surgical Treatment of Urinary/ Pelvic Floor Incontinence

- 21.1. Stress Urinary Incontinence
- 21.2. Emergency Urinary Incontinence
- 21.3. Treatment of Recurrent Stress Urinary Incontinence
- 21.4. Treatment of Vesico-Vaginal Fistula
- 21.5. Pelvic Prolapse Surgery
- 21.6. Urinary Incontinence in Men



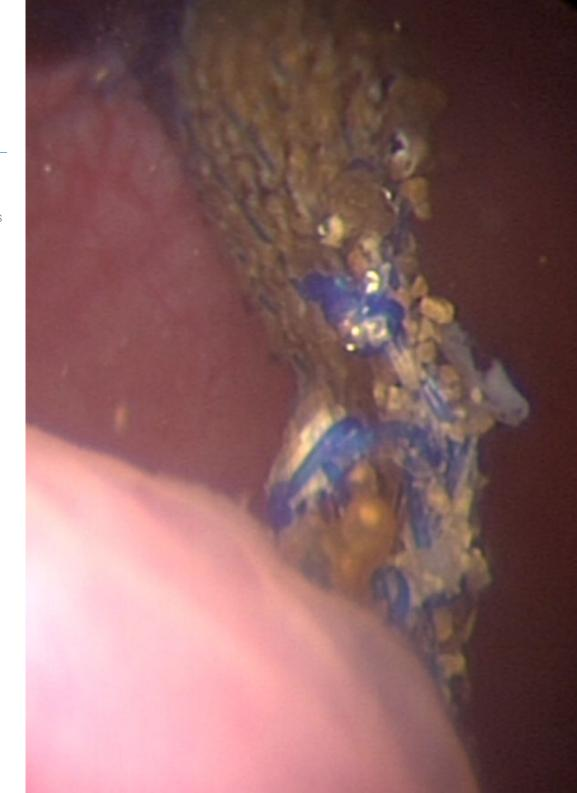


## tech 26 | Teaching Objectives



## **General Objectives**

- Implement the main changes in urological anatomy surgical treatments
- Differentiate adrenal pathologies and correctly implement the different surgical techniques
- Recognize and distinguish the most common renal surgical pathologies to be able to implement the appropriate treatment
- Classify the upper urinary tract diseases to be able to implement the correct surgical treatment
- Recognize and distinguish the bladder diseases to apply the correct treatment
- Compare and contrast the surgical treatments in prostate diseases
- Interpret and justify the best treatment choice for a urethra surgical pathology
- Interpret and justify the best treatment choice for a scrotal and testicular surgical pathology
- Compare and contrast the different surgical treatments for urinary and pelvic floor incontinence
- Implement the latest innovations and developments in kidney transplant surgery





## Module 1. Update in Oncological Principles, Functional Sequelae and Supportive Treatment of Patients with Urologic Tumors

- Delve into fundamental oncologic principles in the diagnosis and management of the most prevalent urologic tumor pathologies
- Analyze the functional sequelae derived from urological tumor pathologies and their treatments, offering strategies for their management and prevention

## Module 2. Advances in the Diagnosis, Treatment and Monitoring of Non-Muscle Invasive Bladder Carcinoma

- Master the most innovative test for the diagnosis of non-muscle invasive bladder carcinoma
- Strengthen clinical skills to address treatment-related complications, including Bladder Infection and Irritation

## Module 3. Advances in the Diagnosis, Treatment and Monitoring of Muscle Invasive Bladder Carcinoma

- Update knowledge on the pathophysiology and progression of muscle invasive bladder carcinoma, with emphasis on its molecular characteristics and risk factors
- Manage advanced diagnostic tools such as the use of imaging techniques or guided biopsies

## Module 4. Advances in the Diagnosis, Treatment and Monitoring of Testicular Cancer

- Have a solid understanding of the epidemiology and pathophysiology of testicular cancer, including risk factors, histological subtypes and patterns of dissemination
- Obtain advanced clinical skills to perform procedures such as chemotherapy or radiotherapy, maintaining a focus on personalization according to tumor stage and type

## Module 5. Advances in the Diagnosis, Treatment, and Monitoring of Penile Cancer

- Manage the most advanced instruments for the early diagnosis of penile cancer
- Acquire clinical skills to perform therapeutic interventions such as conservative surgery, inquinal lymphadenectomy or immunotherapy

## Module 6. Advances in the Diagnosis, Treatment and Monitoring of Renal, Suprarenal and Retroperitoneal Carcinoma

- Analyze the pathophysiology, epidemiology and risk factors associated with renal, adrenal and retroperitoneal carcinoma
- Accurately perform minimally invasive and advanced laparoscopic therapies for the management of different tumors

## Module 7. Advances in the Diagnosis, Treatment and Monitoring of Prostate Cancer

- Have a holistic understanding of both the pathophysiology and risk factors of prostate cancer
- Delve into the optimal use of innovative diagnostic equipment such as magnetic resonance imaging, image-guided biopsies and genetic markers

#### Module 8. Latest Advances in Surgical Anatomy. Laparoscopic Anatomy

- Have a detailed update on the surgical anatomy relevant to laparoscopic procedures, focusing on the most frequently approached anatomical regions
- Develop skills in laparoscopic dissection techniques; taking into account the preservation of nerves, vessels and surrounding organs for a better postoperative recovery

#### Module 9. Basic Aspects of Urologic Surgery

- · Identify the indications, contraindications and access routes of renal diseases
- Delve into the different techniques of nephrectomy and methods of partial excision of tumors, as well as the details of laparoscopic or percutaneous focal treatment of renal masses
- Master the basic principles of laparoscopy, mini-laparoscopy and 3D imaging
- Delve into the development of single-port laparoscopic surgery

## Module 10. Latest Advances in Diagnosis and Treatment Techniques in Urology

- Recognize the importance of the laparoscopic living donor nephrectomy procedure and hand-assisted nephrectomy.
- Distinguish the different endoscopic techniques in urological surgery
- Explain the appropriate cases to use intravesical instillation drugs and which ones
- Interpret ecographic images as a diagnosis method in urology

## Module 11. Latest Trends in Suprarenal and Retroperitoneal Surgical Pathology

- Recognize the current concepts in Adrenal Surgical Pathology
- Analyze the indications, contraindications, surgical limits and different access routes and surgical techniques on Adrenal Pathology

#### Module 12. Latest Trends in Renal Surgical Pathology

- Classify the different accesses for percutaneous surgery in Renal Lithiasis
- Review the latest scientific evidence available on the technique of renal extraction

#### Module 13. New Advances in the Field of Kidney Transplant

- Identify the different surgical techniques related to kidney transplants, including laparoscopic and robotic access
- Delve into the current evidence on vascular surgical techniques used to solve both stenosis and aneurysms of the renal vascular pedicle

#### Module 14. New Advances in the Field of Vascular Kidney Transplant

- Recognize the cutaneous orifice after micropercutaneous nephrolithotomy
- Explain the steps to follow in a radical nephrectomy
- List the steps to follow to perform a living donor nephrectomy
- Compare the different types of treatment in partial nefrectomy

#### Module 15. Latest Trends in Surgical Pathology of the Upper Urinary Tract

- Delve into the indications, contraindications and access routes, as well as the material commonly used and the technological innovations for the treatment of both tumor
- Master the technique for reimplantation and ureteral substitution
- Delve into the mechanisms and techniques of anti-retropulsion
- Distinguish the methods of lithiasic fragmentation

#### Module 16. Latest Trends in Bladder Surgical Pathology

- Review the different methods of treatment of tumor pathology of the bladder, both endoscopic, laparoscopic or robotic, as well as open surgery in cases of urinary diversions or malformations
- Distinguish the different techniques used in transurethral resection for bladder tumor pathology

#### Module 17. Latest Trends in Prostate Surgical Pathology

- Review the latest evidence on indications and the up-to-date information of techniques for treating benign prostatic hyperplasia
- Apply surgical treatment for prostate tumor pathology according to the latest recommendations

#### Module 18. Latest Trends in Urethra Surgical Pathology

- Apply the techniques indicated for the different forms of urethral strictures, the contraindications, the use of the most convenient materials or patches and how to avoid subsequent complications
- Revise the most frequently used techniques for the surgical treatment of hypospadias and the different approaches for fistula management

#### Module 19. Latest Trends in Penile Surgical Pathology

- Distinguish the different techniques to treat penile tumor pathology, penile incurvation, and those used in cases of erectile dysfunction
- Decide on the appropriate surgical treatment in penile pathology
- Typify hypospadias and decide on the correct course of action
- Gain up-to-date knowledge of the interventions in penile cancer

#### Module 20. Latest Trends in Scrotal and Testicular Surgical Pathology

- Review the scrotal surgical technique and its content
- Delve into the current evidence on partial orchiectomy
- Apply innovative surgical techniques for the treatment of varicocele
- Delve into the technique of lymphadenectomy in testicular cancer

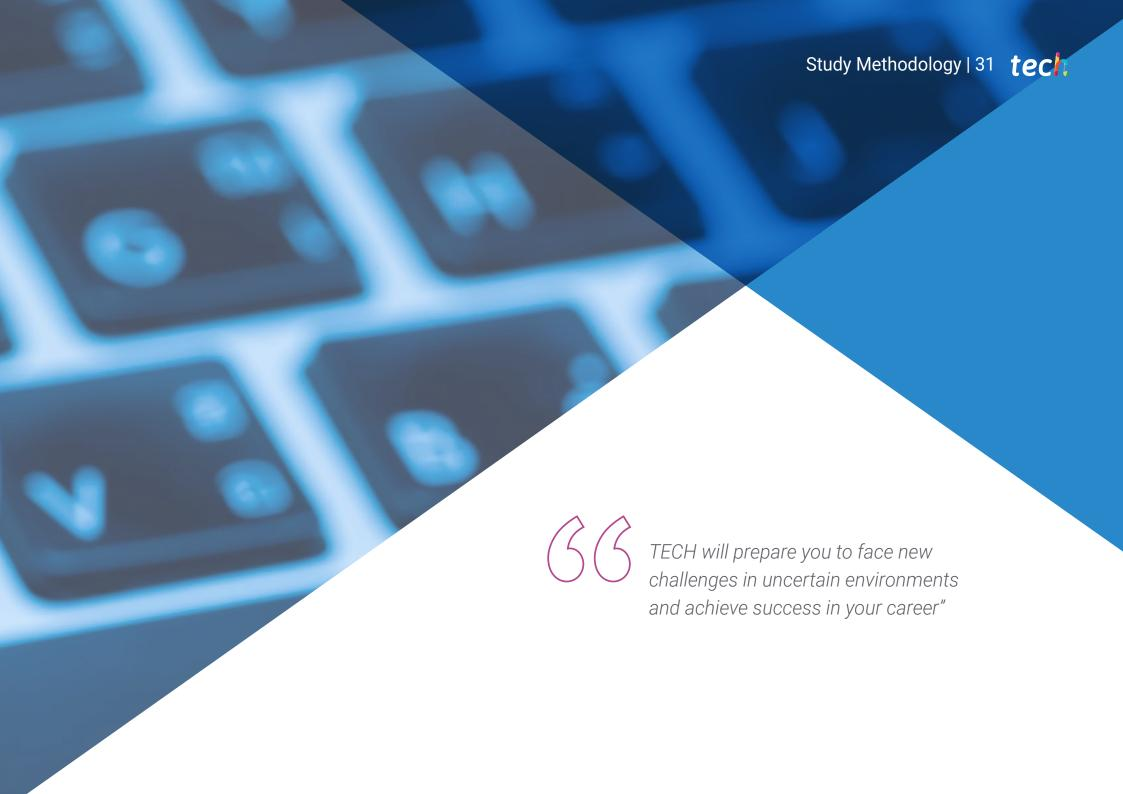
## Module 21. New Advances in the Surgical Treatment of Urinary/ Pelvic Floor Incontinence

- Gain up-to-date knowledge of the techniques in surgical treatment of prolapses
- Analyze the limitations and indications of intravesical injection of botulinum toxin for the treatment of emergency urinary incontinence



You will have state-of-the-art tools for early identification of complex conditions such as prostate cancer, which will allow you to apply effective preventive strategies"



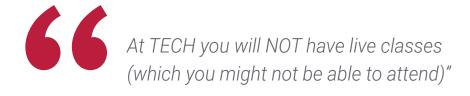



#### The student: the priority of all TECH programs

In TECH's study methodology, the student is the main protagonist.

The teaching tools of each program have been selected taking into account the demands of time, availability and academic rigor that, today, not only students demand but also the most competitive positions in the market.

With TECH's asynchronous educational model, it is students who choose the time they dedicate to study, how they decide to establish their routines, and all this from the comfort of the electronic device of their choice. The student will not have to participate in live classes, which in many cases they will not be able to attend. The learning activities will be done when it is convenient for them. They can always decide when and from where they want to study.







#### The most comprehensive study plans at the international level

TECH is distinguished by offering the most complete academic itineraries on the university scene. This comprehensiveness is achieved through the creation of syllabi that not only cover the essential knowledge, but also the most recent innovations in each area.

By being constantly up to date, these programs allow students to keep up with market changes and acquire the skills most valued by employers. In this way, those who complete their studies at TECH receive a comprehensive education that provides them with a notable competitive advantage to further their careers.

And what's more, they will be able to do so from any device, pc, tablet or smartphone.



TECH's model is asynchronous, so it allows you to study with your pc, tablet or your smartphone wherever you want, whenever you want and for as long as you want"

## tech 34 | Study Methodology

#### Case Studies and Case Method

The case method has been the learning system most used by the world's best business schools. Developed in 1912 so that law students would not only learn the law based on theoretical content, its function was also to present them with real complex situations. In this way, they could make informed decisions and value judgments about how to resolve them. In 1924, Harvard adopted it as a standard teaching method.

With this teaching model, it is students themselves who build their professional competence through strategies such as Learning by Doing or Design Thinking, used by other renowned institutions such as Yale or Stanford.

This action-oriented method will be applied throughout the entire academic itinerary that the student undertakes with TECH. Students will be confronted with multiple real-life situations and will have to integrate knowledge, research, discuss and defend their ideas and decisions. All this with the premise of answering the question of how they would act when facing specific events of complexity in their daily work.



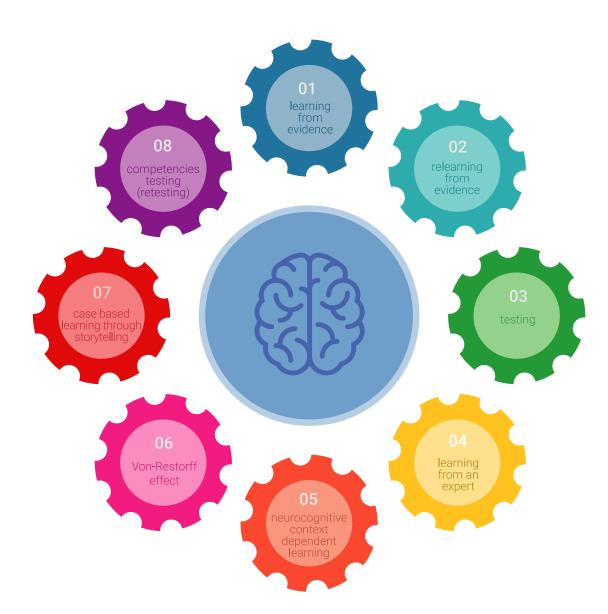
#### Relearning Methodology

At TECH, case studies are enhanced with the best 100% online teaching method: Relearning.

This method breaks with traditional teaching techniques to put the student at the center of the equation, providing the best content in different formats. In this way, it manages to review and reiterate the key concepts of each subject and learn to apply them in a real context.

In the same line, and according to multiple scientific researches, reiteration is the best way to learn. For this reason, TECH offers between 8 and 16 repetitions of each key concept within the same lesson, presented in a different way, with the objective of ensuring that the knowledge is completely consolidated during the study process.

Relearning will allow you to learn with less effort and better performance, involving you more in your specialization, developing a critical mindset, defending arguments, and contrasting opinions: a direct equation to success.





#### A 100% online Virtual Campus with the best teaching resources

In order to apply its methodology effectively, TECH focuses on providing graduates with teaching materials in different formats: texts, interactive videos, illustrations and knowledge maps, among others. All of them are designed by qualified teachers who focus their work on combining real cases with the resolution of complex situations through simulation, the study of contexts applied to each professional career and learning based on repetition, through audios, presentations, animations, images, etc.

The latest scientific evidence in the field of Neuroscience points to the importance of taking into account the place and context where the content is accessed before starting a new learning process. Being able to adjust these variables in a personalized way helps people to remember and store knowledge in the hippocampus to retain it in the long term. This is a model called Neurocognitive context-dependent e-learning that is consciously applied in this university qualification.

In order to facilitate tutor-student contact as much as possible, you will have a wide range of communication possibilities, both in real time and delayed (internal messaging, telephone answering service, email contact with the technical secretary, chat and videoconferences).

Likewise, this very complete Virtual Campus will allow TECH students to organize their study schedules according to their personal availability or work obligations. In this way, they will have global control of the academic content and teaching tools, based on their fast-paced professional update.



The online study mode of this program will allow you to organize your time and learning pace, adapting it to your schedule"

#### The effectiveness of the method is justified by four fundamental achievements:

- 1. Students who follow this method not only achieve the assimilation of concepts, but also a development of their mental capacity, through exercises that assess real situations and the application of knowledge.
- 2. Learning is solidly translated into practical skills that allow the student to better integrate into the real world.
- 3. Ideas and concepts are understood more efficiently, given that the example situations are based on real-life.
- 4. Students like to feel that the effort they put into their studies is worthwhile. This then translates into a greater interest in learning and more time dedicated to working on the course.

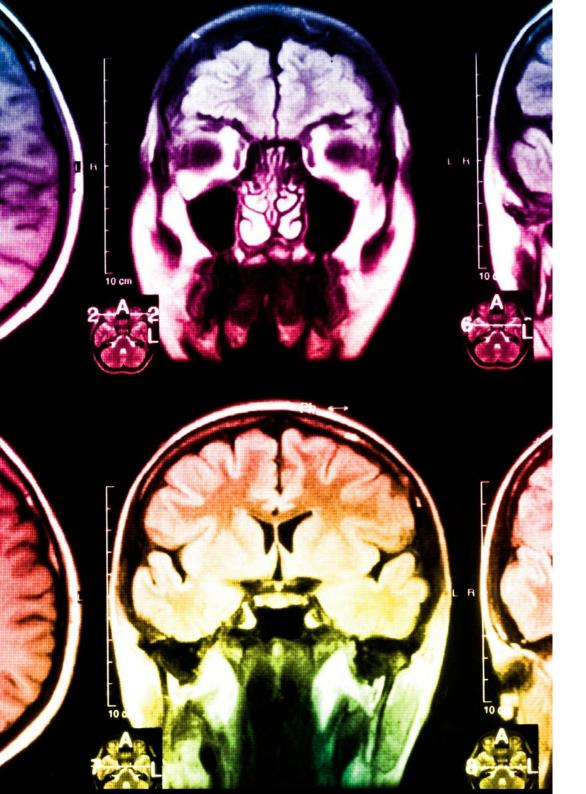


The results of this innovative teaching model can be seen in the overall satisfaction levels of TECH graduates.

The students' assessment of the teaching quality, the quality of the materials, the structure of the program and its objectives is excellent. Not surprisingly, the institution became the top-rated university by its students according to the global score index, obtaining a 4.9 out of 5.

Access the study contents from any device with an Internet connection (computer, tablet, smartphone) thanks to the fact that TECH is at the forefront of technology and teaching.

You will be able to learn with the advantages that come with having access to simulated learning environments and the learning by observation approach, that is, Learning from an expert.



As such, the best educational materials, thoroughly prepared, will be available in this program:



#### **Study Material**

All teaching material is produced by the specialists who teach the course, specifically for the course, so that the teaching content is highly specific and precise.

This content is then adapted in an audiovisual format that will create our way of working online, with the latest techniques that allow us to offer you high quality in all of the material that we provide you with.



# **Practicing Skills and Abilities**

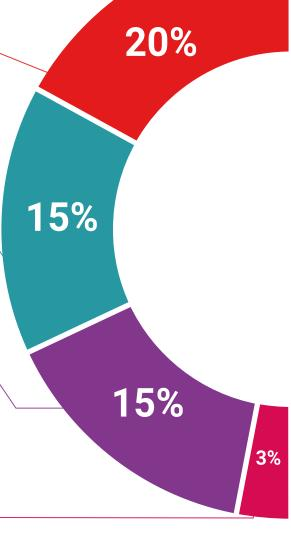
You will carry out activities to develop specific competencies and skills in each thematic field. Exercises and activities to acquire and develop the skills and abilities that a specialist needs to develop within the framework of the globalization we live in.



#### **Interactive Summaries**

We present the contents attractively and dynamically in multimedia lessons that include audio, videos, images, diagrams, and concept maps in order to reinforce knowledge.

This exclusive educational system for presenting multimedia content was awarded by Microsoft as a "European Success Story".





## **Additional Reading**

Recent articles, consensus documents, international guides... In our virtual library you will have access to everything you need to complete your education.

#### **Case Studies**

Students will complete a selection of the best case studies in the field. Cases that are presented, analyzed, and supervised by the best specialists in the world.

# **Testing & Retesting**



We periodically assess and re-assess your knowledge throughout the program. We do this on 3 of the 4 levels of Miller's Pyramid.

#### Classes



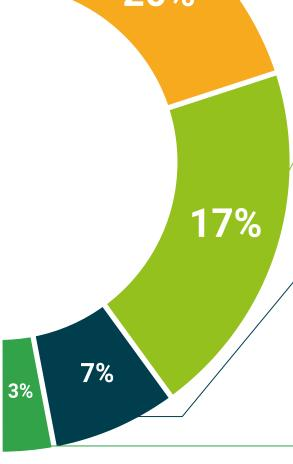
There is scientific evidence suggesting that observing third-party experts can be useful.

Learning from an expert strengthens knowledge and memory, and generates confidence for future difficult decisions.

#### **Quick Action Guides**



TECH offers the most relevant contents of the course in the form of worksheets or quick action guides. A synthetic, practical and effective way to help students progress in their learning.







# **International Guest Director**

Kai Tsao, M.D., is the **Medical Director** of the Ruttenberg Treatment Center at the Tisch Cancer Institute at The Mount Sinai Hospital. His mission in this position is to lead the multidisciplinary treatment center to provide the highest quality of patient-centered care for those affected by cancer and blood disorders.

He is an Associate Professor of Medicine, Hematology and Medical Oncology at the Icahn School of Medicine at Mount Sinai and is on staff at the Tisch Cancer Institute at Mount Sinai Hospital and the Mount Sinai Queens Infusion Center. During his training on the Hematology/Oncology Service at Mount Sinai Hospital, he held the position of Chief Fellow and was recognized with the 2012 Mount Sinai Physician of the Year award.

Dr. Tsao is board certified in Internal Medicine, Hematology and Medical Oncology. He is actively involved in research on the development of new therapies in the treatment of genitourinary cancers. He has received several merit awards from the American Society of Clinical Oncology. His main objective is to define the clinical and molecular phenotype of prostate, kidney and bladder cancers, as well as new therapies in these disease states. He is principal investigator on several ongoing clinical trials and has authored more than 40 peer-reviewed publications.



# Dr. Tsao, Kai

- Medical Director of the Ruttenberg Treatment Center at Mount Sinai Hospital, New York, USA
- Principal investigator in several clinical trials
- Participant in research on the development of new therapies for the treatment of genitourinary cancers
- Professor at the Icahn School of Medicine at Mount Sinai
- Author of more than 40 published scientific articles
- Winner of several merit awards granted by the American Society of Clinical Oncology of various merit awards from the American Society of Clinical Oncology
- Member of: American Society of Clinical Oncology, American Association of Oncology Research and American Society of Hematology





#### **International Guest Director**

Dr. Andrew Jason Cohen is a world-renowned physician in the field of Urology. He is a clinical expert with more than a decade of hands-on experience in complex genitourinary reconstruction, demonstrating comprehensive management of erectile dysfunction, urinary incontinence, stricture diseases of the urinary system, Peyronie's disease, genital skin conditions, urinary detour and other benign urologic pathologies. In addition, he has been a reference in the field of Robotic Surgery through the detailed study and application of the multiple techniques that are currently known.

He has managed to shape himself as such thanks to an extensive academic career of the highest level, which includes **two bachelor's degrees with** summa cum laude honors (in Chemical Engineering and Medicine), as well as a PhD in the latter scientific branch. In addition, his excellence earned him the Clinical Fellowship in Trauma and Reconstructive Surgery at the University of California, San Francisco School of Medicine. On the other hand, his prestige has also been recognized by the Alpha Omega Alpha Honor Society, which has included him as a member.

In addition to all this, he has an extensive and multidisciplinary career in international reference centers in the context of Urology: specialist at Mitchell-Hyde Park Hospital, director of Urologic Trauma and Reconstructive Surgery at the Brady Urologic Institute at Bayview Medical Center and as director of Traumatology and Urologic Reconstructive Surgery at the very important Johns Hopkins Medicine. In addition, he has authored dozens of research articles indexed in major scientific journals, activity that has combined, in turn, with teaching in several subjects of the Degree in Medicine and Surgery.



# Dr. Cohen, Andrew Jason

- Director of Urologic Reconstructive Surgery at Johns Hopkins Medicine, Baltimore, USA
- Director of Urologic Trauma and Reconstructive Surgery at the Brady Urologic Institute at Bayview Medical Center
- Assistant Professor of Urology
- M.D. from the University of Chicago Pritzker School of Medicine
- B.S. in Chemistry and Chemical Engineering from the University of Florida (summa cum laude honors)
- B.S. in Medicine from the University of Florida (summa cum laude honors)
- Urology Residency at Mitchell-Hyde Park Hospital, University of Chicago Medicine

- Clinical Fellowship in Trauma and Reconstructive Surgery at the University of California, San Francisco School of Medicine
- Author of more than a dozen scientific articles indexed in PubMed
- Member of: Alpha Omega Alpha Honor Society



A unique, crucial and decisive learning experience to boost your professional development"

# tech 46 | Teaching Staff

#### **Professors**

# Dr. Prera Vilaseca, Ángel

- Specialist in Urology and Minimally Invasive Techniques
- Coordinator of the Urology Service at the Parc Tauli Hospital Consortium, Tauli. Sabadell
- President of the Female Functional Urology and Urodynamics Group.
- Professor of the School of Laparoscopy
- Member of the Spanish Association of Urology

#### Dr. Pérez Ardavin, Javier

- Urology Specialist at La Fe University Hospital
- Urology specialist at Quirónsalud Hospital
- Coordinator of the Uro-Oncology Department of the Francesc de Borja Hospital.
- Author of publications specialized in Urologic Oncology, lithiasis and management.
- Degree in Medicine from the University of Santiago de Compostela
- Master's Degree in Biostatistics from the University of Miguel Hernández de Elche
- Member of: European Association of Urology

#### Dr. Sánchez González, José Vicente

- Resident Medical Intern at the Urology Department. La Fe Polytechnic and University Hospital. Valencia
- Scientific contributions from national and international congresses: Can a urine microRNA
  profile show diagnostic and prognostic value for clear cell renal disease? AUA, American
  Urological Association's, Diagnostic and prognostic value of circulating free DNA in urine
  in renal cell carcinoma. AUA, American Urological Association's, Identification of a urine
  microRNA profile with diagnostic and prognostic value for clear cell renal cell carcinoma.
  European Association of Urology

## Dr. Fernández Arjona, Manuel

- Head of the Urology Service of the Henares University Hospital
- Urologist at Fuensanta Hospital
- Urologist collaborating with the Institute of Sexual Medicine
- Author of more than 100 published in journals.
- Teacher in postgraduate studies in Medicine
- PhD in Medicine and Surgery from the Autonomous University of Madrid
- Master's Degree in Hospital Management

## Dr. Coloma Del Peso, Almudena

- Urology Specialist with expertise in Pelvic Floor and Urethral Reconstructive Surgery
- Head of the Urogynecological Pelvic Floor Unit of the University Hospital del Henares
- Urologist at the University Hospital del Henares
- Urologist specialized in Urogynecology at LYX Institute of Urology
- Co-author of scientific publications related to Urology
- Teacher in university studies of Medicine
- PhD in Medicine from the Autonomous University Madrid

## Dr. Serrano Pascual, Álvaro

- Urology Specialist Physician. San Carlos Clinical Hospital
- Urology Specialist Physician Guadalajara University Hospital
- Urology Specialist Physician Ruber Juan Bravo Hospital. Quironsalud Group.
- Degree in Medicine and Surgery from the University of Extremadura
- Doctor of Medicine from the Autonomous University of Madrid

#### Dr. Redondo González, Enrique

- Physician attached to the Urology Department at the San Carlos Clinical Hospital
- Attending Physician at the Complutense University of Madrid
- Participation in book chapters: Kidney Tumors. Medical-Surgical Nursing. Editorial Tébar, SL and Utility of PSA-Complex in the diagnosis of prostate carcinoma. Spanish Urology Archives

#### Dr. Moreno Sierra, Jesús

- Head of the Urology Department at San Carlos Clinical University Hospital
- Head of Urological Robotic Surgery at San Carlos Clinical Hospital
- President and Honorary Member of the Spanish Society of Laparoscopic and Robotic Surgery
- Investigator of the Foundation San Carlos Clinical Hospital
- Project evaluator in national agencies
- Editor of the Urology section of the SECLAEndosurgery journal
- Doctor of Medicine from the Complutense University of Madrid
- Specialization studies at the Karolinska Institute in Stockholm, the European Telesurgery Institute in Strasbourg and the Alst Hospital in Brussels
- University Expert in Clinical Units by the UNED
- Member of: Board of Directors of the Spanish Urology Association, Board of Directors of the Madrid Urology Society, Editorial Committee of the Journal Archivos Españoles de Urología and Research Council of the Bamberg Foundation

## Dr. Bachiller Burgos, Jaime

- Chief of Urology Department at San Juan de Dios de Aljarafe Hospital
- · Urologist at Quirónsalud Infanta Luisa Hospital.
- Expert in Urologic Laparoscopy
- Specialist in Urology
- Co-author of several scientific publications in specialized journals
- Teacher of specialized courses in Urological Laparoscopic Surgery
- Secretary General: of the Andalusian Urology Association

#### Ms. Cecilia Bernal, Vanesa

- Nurse specialized in Urology
- Nurse at the University Hospital of Vinalopó, Elche
- Advanced Practice Nurse in Lithotripsy
- Coordinator and author of the manual *Guía Intervenciones Enfermeras en Urostomías* (Nursing Interventions in Urostomies)
- Diploma in Nursing from the CEU Cardenal Herrera University
- Master's Degree of Nursing in Coloproctology and Stomatherapy and expert in Urolithiasis

#### Ms. Gómez Clari, Alicia

- Day Hospital Nurse
- Nurse at the University Hospital of Vinalopó. Elche

# tech 48 | Teaching Staff

#### Dr. Brime Menéndez, Ricardo

- Physician and Consultant Specialist in Urology and Robotic Surgery
- Responsible for the Robotic Surgery Program at ROC Clinic
- Consultant in Robotic Surgery in HM Hospitales
- Urology Specialist at Hospital de la Princesa University Hospital, Madrid
- Doctor of Medicine from the Autonomous University of Madrid
- Degree in Medicine from the Complutense University of Madrid
- University Master's Degree in Prostate Cancer at the University of Salamanca
- · Master's Degree in Uro-oncology at the San Pablo CEU University of Madrid
- Member of: EAU, AEU and SUM

#### Dr. Pérez-Seoane Ballester, Helena

- Urology specialist at San Juan Hospital, Alicante
- Head of the Urothelial Tumor Unit at San Juan Hospital, Alicante
- Urology specialist at Villajoyosa Hospital
- · Urology specialist at Vinalopó Hospital
- Researcher in the EURCIS project
- Doctor of Medicine
- Master's Degree in Clinical-Surgical Research from the Miguel Hernández University

# Dr. March Villalba, José Antonio

- Specialist in Pediatric Urology, La Fe University and Polytechnic Hospital
- PhD in Medicine from the University of Valencia
- Degree in Medicine and Surgery from the University of Valencia

# Dr. Ramírez Backhaus, Miguel

- Co-Director of Urosalud, Urology Unit of the Hospital Casa de Salud of Valencia
- Private activity at the Glorieta Clinic
- Assistant urologist at the IVO Foundation, subspecialized in Laparoscopic and Minimally Invasive Surgery
- Monitor and teacher of various courses and programs of Laparoscopic Surgery with Live Surgeries at national and international meetings
- Doctor "Cum Laude" from the University of Valencia
- Degree in Medicine from the University of Navarra
- Specialist in Urology La Fe University Hospital, Valencia
- Fellow in Laparoscopic Radical Prostatectomy at University Clinic Leipzig
- Master's Degree in Molecular Oncology at CNIO and CEB
- Member of the Editorial Committee of the scientific journal Spanish Archives of Urology"
- Member of the team of reviewers of the "International Journal of Urology" and "World Journal of Urology".
- Member of the Valencian, Spanish and Murcian Association of Urology
- Member of the International Association of Endourology and Laparoscopy

# Dr. López Celada, Susana

- Specialist in Radiodiagnostics, San Juan Clinical University Hospital
- Radiology and Magnetic Resonance Specialist in Inscanner (HCB)
- Specialist in Radiology at the International Hospitals Medimar, Vinalopó, Torrevieja and General Universitario de Alicante
- Radiologist in Inscanner, S.L.
- Degree in Medicine and Surgery from the University of Miguel Hernández de Elche
- Degree in Medicine and Surgery from the Complutense University of Madrid

# Dr. Casanova Ramón-Borja, Juan

- Coordinator of the Early Diagnosis of Prostate Cancer Unit of the Dr. Rubio Urology and Andrology Clinic
- Coordinator of the Informatics. Databases and Multimedia Unit.
- Coordinator of Focal Therapy
- Degree in Medicine and Surgery from the University of Valencia
- · Doctorate Courses in the Department of Surgery, Faculty of Medicine,
- University of Valencia
- Member of: AUCV and AFU

#### Dr. González Cabezas, Pedro

- Head of the Nuclear Medicine Department, Vinalopó University Hospital
- Specialist in Nuclear Medicine at Quirónsalud Torrevieja Hospital
- Degree in Medicine from the University of Valencia
- Specialist in Nuclear Medicine at La Fe University Hospital
- Master's Degree in Healthcare Management, Catholic University of Valencia

# Dr. Pascual Piedrola, Ignacio

- Specialist in Urology
- Director of the Department of Urology at the University Clinic of Navarra
- Principal investigator specialized in prostate cancer
- · Lecturer in numerous national and international Conferences
- Author of scientific publications and essays and editor of the book *Perspectivas históricas*, presente y futuro de laparoscópica Urologica cirugía

#### Dr. Gutiérrez Baños, José Luis

- Chief of the Urology Department, Marqués de Valdecilla University Hospital
- · Associate Professor of Urology, University of Cantabria
- Doctor in Medicine by the University of Cantabria
- Degree in Medicine and Surgery from the University of Valladolid

## Dr. Ballestero Diego, Roberto

- Expert researcher in Urology
- Specialist in Urology at the Marqués de Valdecilla University Hospital
- Researcher in the Research and Innovation in Surgery group of IDIVAL
- Principal investigator and collaborator in several clinical trials
- Author and co-author of several chapters in books related to Urology
- Author and co-author of dozens of scientific articles on Urology magazines
- Speaker at numerous Urology Congresses
- Teacher in university studies of Medicine and in training courses for doctors

## Dr. Hevia Suarez, Miguel Ángel

- Head of Urology Section, Hospital Universitario Central de Asturias Oviedo
- Head of the Renal Transplant Unit of HUCA
- Head of the Living Donor Renal Transplant Program at HUCA
- Head of the Urology Unit of HUCA
- Associate Professor of Urology, University of Oviedo
- President of the Asturian Urological Society
- Doctor in Medicine and Surgery, University of Oviedo
- Degree in Medicine and Surgery from the University of Oviedo
- Specialist in Urology from Nuestra Señora de Covadonga Hospital of Alicante

# tech 50 | Teaching Staff

#### Dr. Pérez-Lanzac Lorca, Alberto

- Head of the Urology Service at the Viamed Virgen de La Paloma Hospital
- Specialist of the Urology and Andrology Service at the Ruber International Hospital
- · Head of the Urology Unit at Beata Ana María Hospital
- Head of the Lithiasis, Urethral and Adrenal Unit of the Puerta del Mar University Hospital
- Author of Multiple scientific articles
- Speaker at national and international medicine congresses
- Doctor in Medicine from the University of Cadiz
- Degree in Medicine from the University of Malaga
- Postgraduate in Laparoscopic Surgery by the Medical Care Center Irvine
- Member of: Spanish Association of Urology, Andalusian Association of Urology, Spanish Society of Laparoscopy, European Association of Urology, American Urological Association

# Dr. Subirá Ríos, David

- Head of the Robotic and Laparoscopic Unit Gregorio Marañón University Hospital
- Head of the Oncological Urology Department La Zarzuela Sanitas University Hospital
- Physician at the service of Laparoscopy, renal transplantation. Gregorio Marañón University Hospital
- Bachelor's Degree in Medicine and Surgery. Navarra University
- Specialist in Urology Gregorio Marañón University Hospital
- Attending Physician Complutense University of Madrid

#### Dr. Ruibal Moldes, Manuel

- Urology Specialist at Suture Clinic
- Head of the Urology Department at Pontevedre Hospital Complex (CHOP)
- Urology specialist at Polyclinic POVISA
- Degree in Medicine and Surgery from the Faculty of Medicine from the Santiago de Compostela University
- Specialist in Urology A Coruña Hospital Complex
- · Master's Degree in Medical and Clinical Management UNED.
- Stay at Jackson Memorial Hospital. University of Miami. Endourology and Urologic Oncology
- Stay at Mayo Clinic Jacksonville. Urological Oncology
- Stay at Erasme Hospital in Brussels. Urological Laparoscopy
- Member of the Spanish Association of Urology
- Member of the Galician Society of Urology

# Dr. Moralejo Gárate, Mercedes

- Urology Specialist at Gregorio Marañón General University Hospital
- Urology Specialist at Hospital Vithas Madrid Aravaca
- Urology Specialist at Gregorio Marañón General University Hospital
- Degree in Medicine from the University of Santiago de Compostela
- Fellowship in Laparoscopic and Minimally Invasive Surgery at the Cleveland Clinic of Ohio

#### Dr. Peri Cusi. Lluís

- Head of Functional and Reconstructive Urology Department, Clinical Hospital of Barcelona
- Coordinator of the Functional and Reconstructive Urology Section of the Catalan Society of Urology
- Researcher in the project "Clinical Validation of the Surgical Robot"
- Author of several national and international books and book chapters
- Co-author of the development of the micturition diary as a mobile application eDM3D
- Doctor in Medicine from the University of Barcelona
- Degree in Medicine from the University of Barcelona
- Member of: Iberoamerican Society of Neurology and Urogynecology (SINUG), EAU
   Section of Transplantation Urology, Working Group of Renal Transplantation and Female,
   Functional and Urodynamic Urology of the Spanish Society of Urology, Catalan Society of
   Urology and European Society of Urology

# Dr. Álvarez Rodríguez, Sara

- Specialist in Urology and Oncology
- Attending Physician of Urology. Ramón y Cajal University Hospital. Madrid
- Resident Intern. Urology. Ramón y Cajal University Hospital
- Doctor of Medicine. University of Valladolid
- Degree in Medicine. University of Valladolid
- Master's Degree in Molecular Oncology. National Cancer Research Center
- Specialization Diploma in Urological Ultrasound. University of Zaragoza
- Certification of the Uro-Oncology Observatory
- University Health Network
- Member of the European Board of Urology

#### Dr. Alcaraz Asensio, Antonio

- Senior Consultant in Urology and Renal Transplantation at Barnaclínic+
- Head of the Transplant and Oncology Unit of the Urology Department of the Puigvert Foundation
- Director of the Renal Transplantation Office of the American Confederation of Urology
- President of the Transplant Section of the Spanish Urology Association
- Leader of the Urological Tumors and Genetics Research Group at the August Pi i Sunyer Biomedical Research Institute (IDIBAPS)
- Author of more than 100 international and national publications
- International speaker at many prestigious scientific meetings
- Member of the Royal Academy of Medicine of Catalonia
- Professor of Urology in the Department of Surgery at the University of Barcelona
- Member of: American Confederation of Urology, Spanish Association of Urology, Board of the European School of Urology, Scientific Committee of the European Association of Urology

### Dr. Pereira Arias, José Gregorio

- Head of the Robotic Surgery Unit at Clínica Bilbao SL Urology Clinic at IMQ Zorrotzaurre Clinic
- Medical specialist in Oncologic Surgery for the treatment of urological tumor pathology
- Clinical Head of the Galdakao Usansolo Hospital
- Head of the Urology Department of the San Eloy Hospital

# tech 52 | Teaching Staff

#### Dr. Hevia Palacios. Vital

- Head of the Kidney Unit at ROC Clinic
- Specialist in Urology at HM Sanchinarro Hospital
- Urology Specialist in the Hospitalization Unit and Cardio-Diabetes Unit at the Ramón y Cajal University Hospital
- Doctor of Medicine and Surgery from the University of Alcalá
- Degree in Medicine from the University of Oviedo
- Specialist in Urological Ultrasound from the University of Zaragoza
- Member of: Spanish Urological Association, American Urological Association, Surgical Research Group in Urology and Renal Transplantation of the Ramón y Cajal Institute for Health Research

#### Dr. Díez Nicolás, Víctor

- Urology Specialist in the Renal Surgery and Transplant Unit of the Ramón y Cajal Hospital
- Specialist Urology Physician at Quirónsalud Madrid Hospital
- Clinical Teacher in university studies
- Author and coauthor of 9 book chapters
- Author and co-author of 18 publications
- Speaker at more than 80 Urology Congresses at national and international level
- Accreditation of Robotic Surgery with Da Vinci Intuitive system

# Dr. Rostagno, Román

- Interventional Vascular Radiologist. Vinalopó University Hospital
- Interventional Radiologist at Quirónsalud Torrevieja Hospital
- Physician at the service of Diagnostic Imaging. Quirónsalud Palmaplanas Hospital.

# Dr. Fernández González, Inmaculada

- Doctor specialized in Urology
- Head of the Urology team at Complejo Hospitalario Ruber Juan Bravo
- Urologist at Quirón San Camilo Hospital
- Urology at La Princesa University Hospital
- Author of numerous scientific articles from Urology
- Teacher Associate in university studies

#### Dr. Budía Alba, Alberto

- Section Chief of the Lithotripsy and Endourology Unit at the Hospital Universitario y Politécnico La Fe de Valencia
- Coordinator of the Lithiasis Group of the Spanish Association of Urology. Vice President of AUCV
- Associate Professor at the University of Valencia
- Cum Laude PhD in Medicine and Surgery, ULV
- Degree in Medicine and in ULV Surgery
- Master's Degree in Management and Organization of Hospitals and Health Services by the Polytechnic University of Valencia
- Member of: EULIS and EAU

#### Dr. Pérez Fentes, Daniel Adolfo

- Head of the Endourology and Lithiasis Unit of the Urology Service of the University Hospital Complex of Santiago de Compostela. Founder and director of Medical Urogalia
- Urology specialist at Rosaleda HM Hospital
- Researcher in national and international research groups, and in competitive projects of the ISCIII and the European Union
- Training instructor in Endourology and Endourological surgery
- Author of numerous book chapters and articles in national and international medical journals.
- Speaker in more than 100 courses and congresses worldwide
- PhD in Medicine and Surgery from the University of Santiago de Compostela.
- Degree in Medicine and Surgery from the University of Santiago de Compostela
- Member of: Royal Academy of Medicine and Surgery of Galicia

# Dr. Bahilo Mateu, Pilar

- Specialist in Urology. Expert in Lithotripsy
- Urologist at the University Hospital and Polytechnic La Fe
- Urologist at Quirónsalud Valencia Hospital
- Author and co-author of articles published in scientific journals

## Dr. Torrecilla Ortiz, Carlos

- Specialist in Urology at Clínica Delfos, Bellvitge Hospital
- National Coordinator of Lithiasis of the Spanish Association of Urology
- Degree in Medicine and Surgery
- Specialist in Urology

# Dr. Juárez Soto, Álvaro

- Chief of the Urology Service of the Hospital de Jerez
- National Coordinator of the Urological Oncology Group of the Spanish Association of Urology
- Vicepresident of the Andalusian Association of Urology

#### Dr. Sáiz Marenco, Rocío

- Assistant physician of the Urology Service at the University Hospital of Jerez de la Frontera.
   Cádiz, Spain
- Investigator at the University of Cadiz
- Publications: Abiraterone in castration-resistant prostate cancer. Spanish Archives of Urology and Prostatectomy, Erector Nerves (EN) and Erectile Dysfunction (ED). and Erectile Dysfunction (ED) Editorial University of Seville

# Dr. Cepeda Delgado, Marcos

- · Urology Specialist Río Hortega Valladolid University Hospital
- Area Specialist Physician at SACYL
- Certified for Da Vinci Robotic Surgery by the Minimally Invasive Center IRCAD of Strasbourg
- Training Stay in Robotic Surgery and Endourology at Virginia Mason Hospital in Seattle and Wake Forest Hospital in Winston-Salem
- Associate Professor of Urology at the Faculty of Medicine of the University of Valladolid
- PhD in Surgery and Medicine from the University of Valladolid
- Graduate in Surgery and Medicine from the University of Valladolid
- Diploma of the European Board of Urology by the European Association of Urology
- Member of: EULIS and ESUT

# tech 54 | Teaching Staff

#### Dr. Amón Sesmero, José Heriberto

- Head of the Urology Department and Coordinator of Robotic Surgery
- Director of the Recoleta Urological Institute
- Head of the Urology Department. Río Hortega Hospital. Valladolid
- Former National Coordinator of the Endourology and Laparoscopy Group of the Spanish Urology Association
- Associate Professor of the Faculty of Medicine of Valladolid
- PhD from the University of Valladolid
- Bachelor's Degree in Medicine and Surgery. University of Valladolid
- Specialization in Urology. Necker Hospital Enfants Malades of Paris
- Resident at the University Clinical Hospital of Valladolid

## Dr. Cansino Alcaide, Ramón

- Head of Section of Endourology and Lithiasis at La Paz University Hospital
- Urology Specialist at La Paz University Hospital
- Urologist at the University Hospital Vithas Madrid La Milagrosa
- Lecturer in Urology training courses and postgraduate studies
- Regular speaker at European and Spanish Urologic Association Congresses
- Member of the International Urolithiasis Alliance
- Doctor in Medicine and Surgery from the Autonomous University of Madrid





## Dr. Cao Avellaneda, Enrique

- Specialist in Urology and Endourology and Lithiasis
- Head of Section of Endourology and Lithiasis at Mesa del Castillo Hospital
- Urologist at the Perpetuo Socorro Hospital
- · Urologist at the Santa Lucía Hospital.
- Author of several scientific articles on Urology published in national and international journals
- Professor in postgraduate university studies
- Doctor of Medicine from the University of Murcia
- Master's Degree in Research Methodology from the Autonomous University of Barcelona

# Dr. Caballero Romeu, Juan Pablo

- Urologist at Alicante General University Hospital
- Specialist in Urology at the General University Hospital of Elche
- Urology Specialist at Monumental Clinic
- Urology specialist at Vithas Medimar Hospital
- Collaborating researcher in several R&D projects
- Author of several scientific publications
- Doctor of Medicine from the University Miguel Hernández
- Master's Degree CAP in Advanced Prostate Cancer at the AEU University of Salamanca
- Master's Degree in Integral Medical and Surgical Management of Localized, Advanced and Metastatic Renal Cancer by the AEU University of Salamanca

# tech 56 | Teaching Staff

#### Dr. Blasco Beltrán, Benjamín

- Specialist in Urology
- Head of the Urology Department University Clinical University Hospital Lozano Blesa
- Co-author of diverse articles published in scientific journals
- Teacher in postgraduate programs

#### Dr. Palmero Martí, José Luis

- Doctor Specialist in Urology at Vithas Aguas Vivas Hospital
- Medical Specialist in the Area of Endourology
- Head of the Lithotripsy and Endourology Unit at Ribera Salud
- Medical advisor to several companies in development
- Training instructor in the field of Endoruology
- Speaker at various national and international conferences and congresses
- Author of numerous publications in scientific journals
- Author of the books Urinary recurrent infection and *Urinary reservoirs continents*
- Degree in Medicine and Surgery from the University of Valencia
- Member of: Valencian and Murcian Association of Urology, Spanish Society of Laparoscopic Surgery, Spanish Association of Urology and International Society of Endoruology

#### Dr. Ortolá Fortes, Paula

- Specialist in Pediatric Surgery
- Physician in the Pediatric Surgery Department at the Polytechnic and University Hospital La Fe
- Author and co-author of several articles published in scientific journals
- Organizer at the National Medical Students Congress

#### Dr. Buchholz, Noor

- Founding Director and Medical Educator of U-Merge in London and Dubai
- Director of Endourology and Stone Service at The Royal London Hospital
- Professor of Urology at University of Aga Khan
- Doctorate in Medicine from the Bern University of Applied Sciences
- Degree in Medicine from the University of Münster
- Master's Degree in Urology at the University of Basilea
- Postgraduate Research on Micromolecules of the urinary crystalline matrix

# Dr. Castillón Vela, Ignacio Tomás

- Urologist specializing in Laparoscopy, Robotic Surgery, Urological Oncology and Renal Transplantation at the Hospital Nuestra Señora del Rosario in Madrid
- Specialist in Urology, HU Puerta de Hierro Majadahonda
- Specialist in Urology, University Hospital Madrid Torrelodones
- Urologist Responsible for the Laparoscopic Surgery Program at the San Carlos Clinical Hospital
- Specialist in Renal and Pancreatic Transplants at the National Institute of Transplantation in Los Angeles (USA)
- Doctor in Medicine and Surgery from the Autonomous University of Madrid
- Degree in Medicine from the Autonomous University Madrid
- Master's Degree in Medical Management and Clinical Management by the UNED
- Postgraduate Diploma in e-learning 2.0, e-learning and on-line training

# Dr. Arrabal Martín, Miguel

- Director of the Urology Clinical Management Unit at UH San Cecilio
- FEA in Urology at the San Cecilio University Hospital
- FEA in Urology at the Valme University Hospital
- Professor in undergraduate and postgraduate university studies related to Medicine
- Author of hundreds of scientific articles related to his specialty
- President of the Andalusian Association of Urology
- Doctor of Medicine and Surgery

# Dr. Rosales Bordes, Antoni

- Head of the Urology Clinical Unit and Laparoscopy Coordinator of the Puigvert Foundation
- Urologist at Sagrat Cor University Hospital
- Member of the Renal transplant surgical team of the Puigvert Foundation
- Member of the Oncological Urology Unit of the Urology Service of the Puigvert Foundation
- Doctor in Medicine and Surgery from the Autonomous University of Barcelona
- Member of the Spanish Association of Urology and the European Association of Urology
- Member of the Royal Academy of Medicine and Surgery of Catalonia

# Dr. Papatsoris, Athanasios Ass

- Urological Surgery Specialist at the General Hospital Sismanoglio
- Consultant in Urology at the Royal London Hospital
- Scientific Collaborator at the European University of Cyprus
- Councilor of the Oncologic Urology Department of the European Association of Urology
- European Board of Urology National Delegate
- Secretary of the Hellenic Urological Association
- General Secretary of the Hellenic Group of Genitourinary Cancer
- Secretary General of U-Merge (Urology in Emerging Countries)
- Vice-Chairman of the EBU Review Committee
- Author of more than 300 published scientific articles
- Speaker at international congresses, workshops and courses
- Doctor of Medicine from the University of Athens
- Degree in Medicine from the University of Patras
- Master in Health Management from the Hellenic Open University
- Member of: Board uCARE SIU, SIU Academy Endourology, Board of the IUA, Board of the IMBE, Board of the Scientific Committee of the European Medical Association, Editorial Board of more than 30 medical journals

# tech 58 | Teaching Staff

#### Dr. Fernández Gómez, Jesús María

- Director of the Urology Clinical Management Unit at HU Central de Asturias
- Urology specialist at the university Central Hospital of Asturias (HUCA)
- · Author of a large number of articles published in scientific journals related to his specialty
- Teacher in university studies of Medicine
- Director of Actas Urológicas Españolas
- Doctor in Medicine by the University of Cantabria

# Dr. Domínguez Escrig, José Luis

- Researcher and Specialist in Urology
- Co-founder and co-director of Urosalud
- Urology specialist at Urosalud
- Principal investigator in the Urology Service of the Valencian Institute of Oncology
- Lecturer and researcher at international universities.
- Participation in 3 books and more than 30 scientific publications
- Speaker in more than 20 national and international congresses
- Deputy Editor-in-Chief of the Spanish Journal of Oncology Research Groups
- Doctor of Medicine from the University of Newcastle

# Dr. Cecchini Rosell, Lluís

- · Chief of Urology Service at the Hospital del Mar in Barcelona.
- Urology Specialist via MIR at the Hospital Universitari Germans Trias i Pujol of Badalona
- Member of the jury of the Pérez Castro Awards of the journal Archivos Españoles de Urología
- Associate Professor of the Faculty of Medicine UAB-UPF (Campus Mar)
- Doctor Cum Laude in Medicine and Surgery by the UAB with excellent qualification
- Degree in Medicine and Surgery from the Autonomous University of Barcelona

#### Dr. Fabuel Alcañiz, José Javier

- Specialist in Urology
- Resident Physician in Urology at Ramón y Cajal Hospital
- Author of several scientific publications related to Urology
- Specialization in Clinical Research Methodology for Residents from the University of Alcalá

## Dr. Martínez Arcos, Laura

- Urology Specialist, Vinalopó University Hospital
- Specialist in Urology at Ramón y Cajal Hospital
- Specialist in Urology SESCAM
- Degree in Medicine. from the University of Castilla La Mancha
- Specialist in Clinical Research Methodology for Residents from the University of Alcalá

#### Dr. Povo Martín, Iván

- Specialist in Pediatric Urology
- Head of the Urethral Unit at the General University Hospital Complex of Valencia
- Head of the Child Urology Unit at the General University Hospital Complex of Valencia
- Specialist of the Prostate and Lower Urinary Tract Department (STUI) at the General University Hospital Complex of Valencia
- Specialist in Pediatric Urology, La Fe University and Polytechnic Hospital
- Degree in Medicine and Surgery from the University of Valencia
- Specialist in Urology
- Diploma of Advanced Studies and Doctoral Courses by the Autonomous University of Barcelona
- Fellow of the European Board of Urology by the EBU
- Master's Degree in Quantitative and Analytical Methods for Evidence-Based Medicine by the UNED (Spanish National University of Distance Education)
- Master's Degree in Pediatric Urology from the International University of Andalusia
- Master's Degree in Prostate Cancer at the University of Salamanca

# Dr. Bourdoumis, Andreas

- Specialist in Urology
- Urologist at The Royal Oldham Hospital
- Author of dozens of scientific publications
- Co-author of the Minimally Invasive Surgery research project

# Dr. Benejam Gual, Joan

- Head of the Urology Department in Fundación Manacor Hospital
- Urologist at Juaneda Clinic
- Urologist at Fertility Center
- Urologist at Inca
- Principal investigator and collaborator in several projects on Urology
- Doctor in Health Sciences, University of Balearic Islands
- Postgraduate Certificate in Laparoscopic Urological Surgery from the University of Strasbourg.
- Winner Urology Service Foundation Hospital de Manacor to the best Patient Service

## Dr. Rioja Zuazu, Jorge

- Urology Specialist at Sagasta Polyclinic
- Physician in the Medical Oncology Service, Miguel Servet de Zaragoza University Hospital
- Urologist at the Aragonese Institute of Advanced Urology
- Urologist at the Miguel Servet's University Hospital
- Degree in Medicine from the University of Zaragoza
- · PhD in Medicine from the University of Navarra
- PhD in Molecular Biology of bladder tumors. Navarra University
- Specialization in Urology in the Department of Clinical Urology at the University of Navarra
- Scientific Director at iURO Urological Education
- Coordinator in Spain AIS Channel AIS Urology Board Member AIS Country

# tech 60 | Teaching Staff

#### Dr. Placer Santos, José

- Specialist in Urology at Dexeus University Institute
- Associate Professor at Autonomous University of Barcelona
- PhD in Surgery, Autonomous University of Barcelona
- Specialist in Urology
- Degree in Medicine and Surgery from the University of Cantabria
- Resident Urology Intern at the Hospital del Mar Hospital de l'Esperança of Barcelona
- Assistant Physician specializing in Urology at Hospital del Mar Hospital de l'Esperança of Barcelona
- Associate Physician specializing in Urology at the University Hospital Vall d'Hebron of Barcelona
- Associate Physician specialist in Urology at Hospital Quirón Dexeus of Barcelona
- Member of the Spanish Association of Urology
- Member of the European Association of Urology
- Member of the Official College of Physicians of Barcelona

## Dr. Soler Catalán, Pablo

- Head of Radiation Oncology Service. IMED Hospitals
- Assistant Physician in Oncology Radiotherapy. IMED Hospitals
- Radiation Oncology Physician. University of Valencia
- Bachelor's Degree in Medicine and Surgery. Navarra University
- Resident Intern. Valencian Institute of Oncology Foundation

# Dr. García Seguí, Alejandro José

- Coordinator of the Advanced Prostate Cancer Unit at the Hospital General Universitario de Flche
- Urology Specialist at Clínica Quirónsalud Gran Alacant
- · Specialist in Urology at Quirónsalud Torrevieja Hospital
- · Urology Specialist, Vinalopó University Hospital
- Doctorate in Biomedicine and Health Sciences, European University
- Degree in Medicine from the Central University of Venezuela
- Specialty in Urology at the General Hospital of the West Dr. José Gregorio Hernández

#### Dr. López Alcina, Emilio

- Head of the prostatic pathology Unit at UROMED
- Specialist in Urology at INUVA Centers
- Chief of the Urology Department, at Valencia University Hospital
- Member of the Scientific Committee of the CHGUV Foundation
- Doctor in Medicine and Surgery by the University of Valencia
- Degree in Medicine and Surgery from the University of Valencia
- Specialist in Urology at La Fe University Hospital
- Postgraduate in Urodynamics from the University of Valencia
- Master's Degree in- Urology and Urodynamics from the University of Valencia
- Master's Degree in Medical Management and Clinical Management by the Carlos III Health Institute
- Practical Stay in the Interventional and Minimally Invasive Prostate Urology Service at the University College of London Hospital

#### Dr. Miñana López, Bernardino

- Director of the Department of Urology Clinic, University of Navarra
- Director of the Prostate Center of the Clinic University of Navarra
- · Head of Urology, Morales Meseguer University Hospital
- Director of the Mediterranean Urological Corporation
- Director of the Urology Research Group of the Medicine Degree at the San Antonio Catholic University of Murcia
- Doctor of Medicine from the Complutense University of Madrid
- Degree in Medicine and Surgery from the Literacy University of Valencia

## Dr. Campos Juanatey, Félix

- Researcher and Specialist in Urology
- Assistant Urology Physician at the Marqués de Valdecilla University Hospital
- Honorary Clinical Fellow in Reconstructive Urology at University College London Hospitals NHS Foundation Trust
- Author of hundreds of scientific articles related to his specialty
- Diploma in Research Capacity by the Department of Medicine and Surgery of the Faculty of Medicine of the University of Cantabria
- FEBU Diploma
- Master's Degree in Design and Statistics in Health Sciences from the Autonomous University of Barcelona
- Best Urological Communication presented at the X National Congress of the Spanish Society of Laparoscopic Surgery

# Dr. Serrano Durbá, Agustín

- Medical Specialist in Pediatric Urology at Hospital La Salud
- Doctor in Medicine and Surgery by the University of Valencia
- Specialist in Pediatric Urology by the University of Valencia
- Fellow of the European Academy of Pediatric Urology at Hospital La Salud
- Chief of the Pediatric Urology Section at the University and Polytechnic Hospital La Fe
- National Coordinator of Pediatric Urology of the Spanish Association of Urology and the Spanish Group of Pediatric Urology
- •
- Member of: Editorial Committee of the Journals Actas Urologicas Españolas, Spanish Association of Urology of the Community of Valencia and European Association of Pediatric Urology

#### Dr. Rodríguez Caraballo, Lucía

- Pediatric Urology Department. La Fe Polytechnic and University Hospital. Valencia
- Resident Medical Intern in Pediatric Surgery. La Fe Hospital, Valencia
- Collaborator for the Journal Pediatría Atención Primaria. Spanish Association of Primary Care Pediatrics
- Author and co-author of several published in scientific journals

#### Dr. Romero Maroto, Jesús

- Chief of Urology Service. San Juan University Hospital
- Professor of Urology at the University Miguel Hernández
- Member of the Association of Urology of the Valencian Community

# tech 62 | Teaching Staff

#### Dr. Gómez Pérez. Luis

- Specialist in Urology, San Juan University Hospital
- Urology Specialist at Hospital Vithas Perpetuo Socorro
- PhD in Medicine from the University of Valencia
- Degree in Medicine from the University of Miguel Hernández de Elche

#### Dr. Morán Pascual, Eduardo

- Specialist in the Department of Reconstructive and Functional Urology at the Polytechnic and University Hospital La Fe
- Specialist in Urology at MyMedica
- PhD in Medicine from the University of Valencia
- Degree in Medicine and Surgery from the University of Valencia

# Dr. Martínez-Salamanca, Juan Ignacio

- Founder and Medical Director of Lyx Institute of Urology
- Chief of the Urology Department, Virgen del Mar Hospital
- Specialist in Urology at the Puerta De Hierro University Hospital
- PhD in Medicine and Surgery from the Autonomous University of Madrid
- Degree in Medicine and Surgery from the Complutense University of Madrid
- Urology Specialist at Gregorio Marañón University Hospital
- Master's Degree in Health Services Administration and Management from Pompeu Fabra University
- Surgical Leadership Program at Harvard Medical School
- Fellow in Urology, Robotics and Sexual Medicine at Cornell University

#### Dr. Portillo Martín, José Antonio

- Urology Specialist, Marqués de Valdecilla University Hospital
- Author of hundreds of scientific articles related to his specialty
- Doctor in Medicine by the University of Cantabria

#### Dr. Fernández Pascual, Esaú

- Specialist in Urology at La Paz University Hospital
- Assistant Urology Physician at Lyx Urology Institute
- Author of diverse articles published in scientific journals
- Member of: AEU, SUM and EAU

# Dr. Moncada Iribarren, Ignacio

- Chief of the Urology Department, Sanitas La Zarzuela University Hospital
- Director of the Institute of Robotic Surgery of La Zarzuela University Hospital
- Director of the Andrology Unit of the Gregorio Marañón General University Hospital
- President of the Spanish Association of Andrology and Sexual Medicine (ASESA)
- Degree in Medicine and Surgery from the University of Zaragoza
- Urology Specialist at Gregorio Marañón General University Hospital
- Fellowship in Transexual Surgery in London
- Fellowship in Erectile Dysfunction at Boston University Clinical Center
- Member of: Committee of the European Society of Genito-urinary Reconstructive Surgery (ESGURS) and Expert Panel of the Clinical Guidelines on Male Sexual Dysfunction

## Dr. Gómez Ferrer Lozano. Álvaro

- Urology specialist at the Valencian Institute of Oncology
- Specialist in Urology at Lluís Alcanyís Hospital
- Specialist in Urology at La Fe University Hospital
- PhD in Medicine from the University of Valencia

#### Dr. Luján Marcos, Saturnino

- Specialist in Urology, La Fe University and Polytechnic Hospital
- Urology specialist at the Valencian Institute of Infertility
- PhD in Medicine from the University of Valencia
- Degree in Medicine and Surgery from the University of Valencia
- Fellowship in Men's Reproductive Health at the University of Illinois

## Dr. Duarte Ojeda, José

- Physician specialized in Urology at the 12 de Octubre University Hospital
- Urologist at La Luz Clinic
- Urologist at Nuestra Señora de Covadonga del Rosario Hospital
- Practical teaching collaborator with undergraduate medical students
- Collaborative investigator in more than 15 clinical trials
- Author or co-author of more than 200 communications to congresses of Urology
- Author and co-author of more than 75 journal articles and book chapters related to the specialty
- Speaker at more than 65 Urology congresses and seminars
- Doctor in Medicine and Surgery from the Complutense University of Madrid
- Graduate in Urological Oncology CEU from the Universidad Cardenal Herrera

# Dr. Escribano Patiño, Gregorio

- Specialist in Urology
- Specialist in the Neurology Department of the Gregorio Marañón General University Hospital
- Urology Specialist at the Urology and Lithiasis Service of the Ruber International Hospital
- Researcher in several clinical trials related to Urology
- Author or co-author of more than 100 communications to congresses of Urology
- Author of 450 scientific talks at national and international congresses
- Teacher in postgraduate studies in Medicine
- Doctor in Medicine and Surgery from the Complutense University of Madrid
- Internships in numerous international centers

## Dr. Esteban Fuertes, Manuel

- Head of the Urology department at Paraplegics National Hospital Toledo
- Assistant Physician in the Urology Department at Principe de Asturias Hospital
- President of the Spanish Association of Urology
- President of the Foundation for Urology Research
- Coordinator of the Female Functional Urology Group
- Author of more than 45 articles published in scientific journals
- Doctor in Medicine and Surgery from the Complutense University of Madrid
- Expert in Management of Clinical Units by Carlos III University

# tech 64 | Teaching Staff

#### Dr. Arlandis Guzmán, Salvador

- Scientific Coordinator of the Clinical Area of Nephrology and Urology of the Hospital Universitario y Politécnico La Fe
- Assistant physician of the Reconstructive and Functional Urology Service of the Hospital Universitario y Politécnico La Fe
- Principal investigator and collaborator in clinical trials
- Author of hundreds of scientific articles at national and international congresses
- Author of hundreds of articles in scientific publications
- Author of dozens of book chapters and several full-length books
- Teacher in university studies related to Medicine
- President of Iberoamerican Society of Neurourology and Urogynecology
- Member of the Board of Directors of Spanish Association of Urology
- Regular participant in seminars, lectures and round tables

## Dr. Valle González, Francisco

- Attending physician and head of the Urology Department of the Valle del Nalón Hospital
- Resident physician in the emergency department San Agustín de Avilés
- · Member of the associations:
- Spanish Urology Association
- European Association of Urology
- SEGO, Spanish Society of Gynecology and Obstetrics
- Asturian Urology Association
- National Award from the National Association of Urology

#### Dr. Fernández Montarroso, Lorena

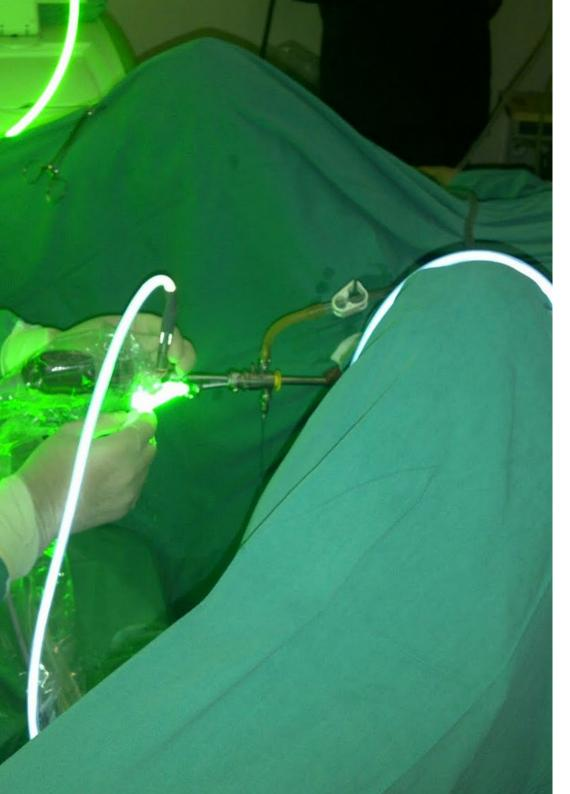
- Urology Specialist expert in Laparoscopic Surgery
- Assistant physician in Urology at the University Hospital of Henares
- · Urologist in the General Hospital of Segovia
- Urologist at Boadilla Medicentro
- Author of several articles published in scientific journals
- Internship teacher for undergraduate medical students
- PhD in Medicine and Surgery from the Complutense University of Madrid
- Master's Degree in Research Methodology: Design and Statistics in Health Sciences from Autonomous University of Barcelona
- University Expert in Minimally Invasive Surgery from the Complutense University of Madrid

## Dr. Collado Serra, Argimiro

- Specialist in Urology
- Director of the Functional Urology Unit at the Valencian Institute of Oncology Foundation (IVO)
- Author of dozens of scientific articles published in specialized journals
- Member of the Editorial Board of Spanish Archives of Urology

# Dr. Polo Rodrigo, Alba

- Specialist in Pediatric and Adult Urology
- Specialist in Urology, La Fe University and Polytechnic Hospital
- Author of dozens of scientific publications on his medical specialty



## Dr. Galante Romo, María Isabel

- Urology Specialist expert in Robotics Surgery
- Doctor Specialist in Urology at San Carlos Clinical Hospital
- Urology Specialist at the Urology and Lithiasis Service of the Ruber Internacional Hospital
- Researcher in the Urology, Oncology and New Technologies Research Group of the Institute of Biomedical Research
- Author in more than 20 published scientific articles on Urology
- Teacher in university studies of Medicine
- Master's Degree in Urologic Oncology by CEU Cardenal Herrera Oria

# Dr. Ponce Blasco, Paula

- Specialist in Urology at the General University Hospital of Castellón
- Author of several scientific publications on Urology
- Teacher in medical training courses about Oncology



A unique, crucial and decisive learning experience to boost your professional development"





# tech 68 | Certificate

This private qualification will allow you to obtain a **Advanced Master's Degree in Update on Urology** endorsed by **TECH Global University**, the world's largest online university.

**TECH Global University** is an official European University publicly recognized by the Government of Andorra (*official bulletin*). Andorra is part of the European Higher Education Area (EHEA) since 2003. The EHEA is an initiative promoted by the European Union that aims to organize the international training framework and harmonize the higher education systems of the member countries of this space. The project promotes common values, the implementation of collaborative tools and strengthening its quality assurance mechanisms to enhance collaboration and mobility among students, researchers and academics.

This **TECH Global University** private qualification is a European program of continuing education and professional updating that guarantees the acquisition of competencies in its area of knowledge, providing a high curricular value to the student who completes the program.

Title: Advanced Master's Degree in Update on Urology

Modality: online

Duration: 2 years

Accreditation: 120 ECTS





<sup>\*</sup>Apostille Convention. In the event that the student wishes to have their paper diploma issued with an apostille, TECH Global University will make the necessary arrangements to obtain it, at an additional cost.



# Advanced Master's Degree Update on Urology

» Modality: online

» Duration: 2 years

» Certificate: TECH Global University

» Accreditation: 120 ECTS

» Schedule: at your own pace

» Exams: online

