



# Postgraduate Diploma DevOps and Software Quality

» Modality: online» Duration: 6 months

» Certificate: TECH Technological University

» Dedication: 16h/week

» Schedule: at your own pace

» Exams: online

Website: www.techtitute.com/pk/information-technology/postgraduate-diploma/postgraduate-diploma-devops-software-quality

# Index

> 06 Certificate

> > p. 30





## tech 06 Introduction

Isolated teams, manual approaches and increasingly complex tools slow down innovation. Scaling DevOps practices is critical to accelerate the launch of high-quality digital services. The combination of approaches, practices and tools that help companies greatly accelerate the process of creating and implementing software could have a decisive impact on digital transformation.

That is why TECH has dedicated an entire program for specialization in DevOps and Software Quality, aimed at professionals seeking to optimize their results and achieve success in their processes. Developing a global and comprehensive view of the entire ecosystem, which allows us to identify the existing failure points during the development evaluation; as well as the importance of process automation to reduce human errors.

Therefore, graduates will be able to create and adapt the complete software delivery cycle according to specific needs, taking into account economic and security considerations. Developing the latest practices and tools in continuous integration and deployment, to selectively apply them in your future projects.

In the meantime, this program also contemplates the development of specialized knowledge on the design, elaboration and maintenance of a database in terms of standards and performance measures. To address data integrity protection and minimize data redundancy.

To make this possible, TECH Technological University has gathered a group of experts in the area, who will transmit the most up-to-date knowledge and experience. Designed under the relearning methodology, which facilitates the memorization and learning of concepts in an agile and efficient way. Available for study from any device with an Internet connection. Obtaining the qualification in a maximum of 6 months.

This **Postgraduate Diploma in DevOps and Software Quality** contains the most complete and up-to-date program on the market. The most important features include:

- The development of case studies presented by experts in software development
- The graphic, schematic, and practical contents with which they are created, provide scientific and practical information on the disciplines that are essential for professional practice
- Practical exercises where self-assessment can be used to improve learning
- Its special emphasis on innovative methodologies
- Theoretical lessons, questions for experts and individual reflection work
- Content that is accessible from any fixed or portable device with an Internet connection



The Postgraduate Diploma analyzes the criteria underlying software quality. Broaden your expertise. Enroll now"



After this program, you will be able to implement DevOps correctly.

Preparing for a successful software delivery cycle"

The program's teaching staff includes professionals from the sector who contribute their work experience to this training program, as well as renowned specialists from leading societies and prestigious universities.

The multimedia content, developed with the latest educational technology, will provide the professional with situated and contextual learning, i.e., a simulated environment that will provide immersive training programmed to train in real situations.

This program is designed around Problem-Based Learning, whereby the professional must try to solve the different professional practice situations that arise during the academic year. For this purpose, the student will be assisted by an innovative interactive video system created by renowned and experienced experts.

Develop the latest practices and tools in continuous integration and deployment. Apply them selectively in your future projects.

Become an expert in 6 months, 100% online and with the most efficient methodology.







## tech 10 | Objectives




## **General Objectives**

- Develop the criteria, tasks and advanced methodologies to understand the relevance of quality-oriented work
- Develop the relevant regulatory aspects
- Reduce the technical debt of projects with a quality approach rather than an approach based on economics and short deadlines
- Implement DevOps and systems processes for Quality Assurance
- Develop Database Standardization
- Provide the student with specialized knowledge to be able to measure and quantify the quality of a software project



A quality-focused IT professional is an asset on the rise. Enroll now on this Postgraduate
Diploma and open yourself to new business opportunities"





## Module 1. DevOps and Continuous Integration. Advanced Practical Solutions in Software Development

- Identify the stages of the software development and delivery cycle adapted to particular cases
- Design a software delivery process using continuous integration
- Build and implement continuous integration and deployment based on your previous design
- Establish automatic quality checkpoints on each Software delivery
- Maintain an automatic and robust software delivery process
- Adapt future needs to the continuous integration and deployment process
- Analyze and anticipate security vulnerabilities during and after the software delivery process

#### Module 2. Database (DB) Design. Standardization and performance. Software Quality

- Assess the use of the Entity-Relationship Model for the preliminary design of a database
- Apply an entity, attribute, key, etc. for the best data integrity
- Assess the dependencies, forms and rules of database normalization
- Specialize in the operation of an OLAP data warehouse system, developing and using both fact and dimension tables
- Determine the key points for database performance
- Complete proposed real-world simulation cases as ongoing learning of database design, normalization, and performance
- Establish in the simulation cases, the options to resolve in the creation of the database from a constructive point of view

#### Module 3. Scalable Architecture Design Architecture in the Software Life Cycle

- Develop the concept of Software architecture and its characteristics
- Determine the different types of scalability in Software architecture
- Analyze the different levels that can occur in a web scalability
- Acquire specialized knowledge of the software life cycle concept, stages and models
- Determine the impact of an architecture on the Software life cycle, with its advantages, limitations and support tools
- Complete proposed real simulation cases, as a continuous learning of the architecture and life cycle of the Software
- Evaluate, in the simulation cases, to what extent it may be feasible or unnecessary to use the software





## tech 14 | Course Management

### Management



### Mr. Molina Molina, Jerónimo

- Al Engineer & Software Architect. NASSAT Internet Satellite in Motion
- Senior Consultant at Hexa Ingenieros. Introducer of Artificial Intelligence (ML and CV
- Expert in artificial intelligence based solutions in the fields of Computer Vision, ML/DL and NLP. Currently investigating application possibilities of Transformers and Reinforcement Learning in a personal research project
- University Expert in Business Creation and Development. Bancaixa FUNDEUN Alicante
- · Computer Engineer. University of Alicante
- · Master in Artificial Intelligence. Catholic University of Avila
- Executive MBA. European Business Campus Forum



## Course Management | 15 tech

#### **Professors**

#### Mr. Tenrero Morán, Marcos

- DevOps Engineer Allot Communications
- Application Lifecycle Management & DevOps- Meta4 Spain. Cegid
- QA Automation Engineer Meta4 Spain. Cegid
- Graduated in Computer Engineering from Rey Juan Carlos University
- Development of professional applications for Android Galileo University (Guatemala)
- Cloud Services Development (nodeJs, JavaScript, HTML5) UPM
- Continuous Integration with Jenkins Meta4. Cegid
- Web Development with Angular-CLI (4), Ionic and nodeJS. Meta4 Rey Juan Carlos University

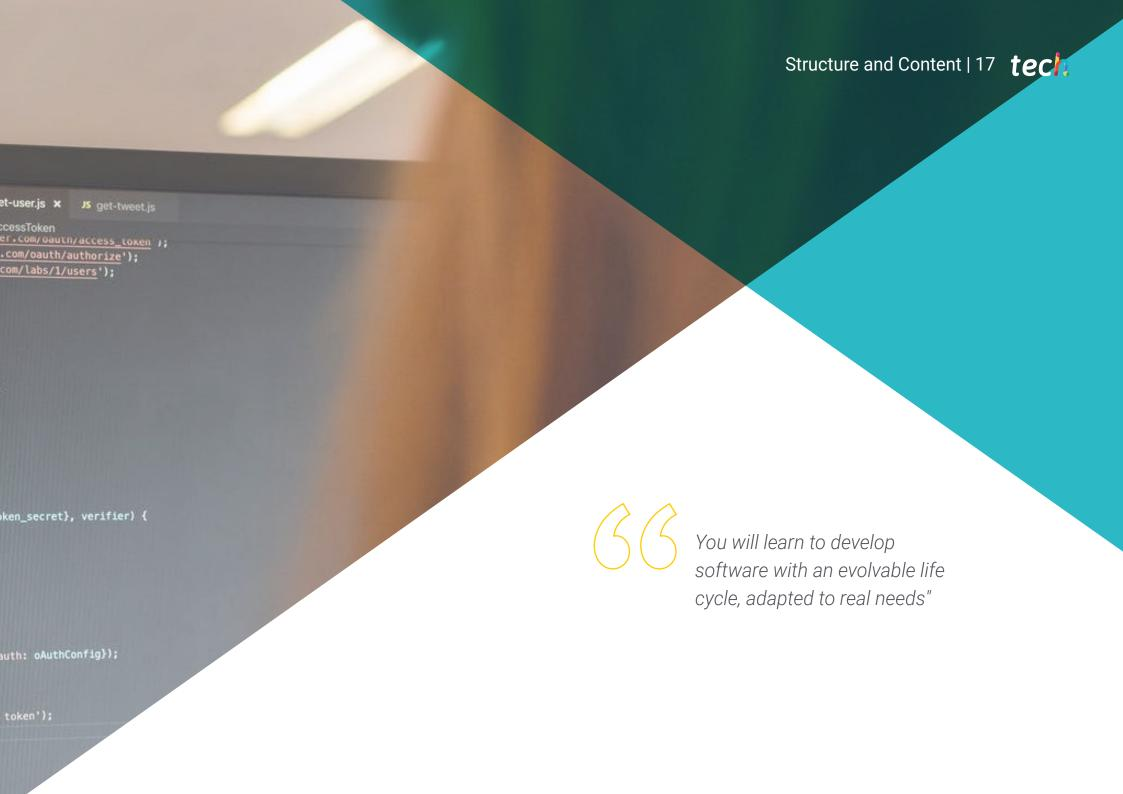
## 04

# **Structure and Content**

The contents of this Postgraduate Diploma in DevOps and Software Quality are distinguished by their deep and specific development. Based on current events and with practical cases of real problems that allow students to go from unit to unit understanding the process of implementation of advanced solutions in software development, within the framework of the application of DevOps practices and continuous integration. Taking into account in the same sense the standardization and performance of the databases. For this purpose, different content formats are deployed through TECH Technological University's modern virtual campus.



```
aspecker > Desktop > scripts:cURL > JS get-user.js > @ a
                         CONST accessiokenukL = new ukLt nttps://api.twitt
                         const authorizeURL = new URL('https://api.twitter
                         const endpointURL = new URL('https://api.twitter.
20 ∃ const params = {
                                 format: 'detailed'
25 ∃ async function input(prompt) {
 26 ☐ return new Promise(async (resolve, reject) => +
                                            readline.question(prompt, (out) => {
                                                   readline.close();
                                                   resolve(out);
  34 = async function accessToken({oauth_token, oauth_token, oauth_token
   35 ≥ const oAuthConfig = {
                                             token: oauth_token,
                                             token_secret: oauth_token_secret,
                                              (req.body) {
                                               throw new Error('Cannot get an OAuth request
    51 ⊟ async function requestToken() {
```



## tech 18 | Structure and Content


#### Module 1. DevOps. Software Quality Management

- 1.1. DevOps. Software Quality Management
  - 1.1.1. DevOps
  - 1.1.2. DevOps and Software Quality
  - 1.1.3. DevOps. Benefits of DevOps Culture
- 1.2. DevOps. Relation to Agile
  - 1.2.1. Accelerated Delivery
  - 1.2.2. Quality
  - 1.2.3. Cost Reduction
- 1.3. DevOps Implementation
  - 1.3.1. Problem identification
  - 1.3.2. Implementation in a Company
  - 1.3.3. Implementation Metrics
- 1.4. Software Delivery Cycle
  - 1.4.1. Design Methods
  - 1.4.2. Agreements
  - 1.4.3. Roadmap
- 1.5. Error-Free Code Development
  - 151 Maintainable Code
  - 1.5.2. Development Patterns
  - 1.5.3. Code Testing
  - 1.5.4. Software Development at Code Level Good Practices
- 1.6. Automation
  - 1.6.1. Automization Types of Tests
  - 1.6.2. Cost of Automation and Maintenance
  - 1.6.3. Automization Mitigating Errors
- 1.7. Deployment
  - 1.7.1. Target Assessment
  - 1.7.2. Design of an Automatic and Adapted Process
  - 1.7.3. Feedback and Responsiveness

- 1.8. Incident Management
  - 1.8.1. Incident Management
  - 1.8.2. Incident Analysis and Resolution
  - 1.8.3. How to Avoid Future Mistakes
- 1.9. Deployment Automation
  - 1.9.1. Preparing for Automated Deployments
  - 1.9.2. Assessment of the Health of the Automated Process
  - 1.9.3. Metrics and Rollback Capability
- 1.10. Good Practices. Evolution of DevOps
  - 1.10.1. Guide to Good DevOps Practices
  - 1.10.2. DevOps. Methodology for the Team
  - 1.10.3. Avoiding Niches

## **Module 2.** DevOps and Continuous Integration. Advanced Practical Solutions in Software Development

- 2.1. Software Delivery Flow
  - 2.1.1. Identification of Actors and Artifacts
  - 2.1.2. Software Delivery Flow Design
  - 2.1.3. Software Delivery Flow Inter-Stage Requirements
- 2.2. Process Automation
  - 2.2.1. Continuous Integration
  - 2.2.2. Continuous Deployment
  - 2.2.3. Environment Configuration and Secret Management
- 2.3. Declarative Pipelines
  - 2.3.1. Differences Between Traditional, Code-Like and Declarative Pipelines
  - 2.3.2. Declarative Pipelines
  - 2.3.3. Declarative Pipelines in Jenkins
  - 2.3.4. Comparison of Continuous Integration Providers



## Structure and Content | 19 tech

- 2.4. Quality Gates and Enriched Feedback
  - 2.4.1. Quality Gates
  - 2.4.2. Quality Standards with Quality Gates. Maintenance
  - 2.4.3. Business Requirements in Integration Requests
- 2.5. Artifact Management
  - 2.5.1. Artifacts and Life Cycle
  - 2.5.2. Artifact Storage and Management Systems
  - 2.5.3. Security in Artifact Management
- 2.6. Continuous Deployment
  - 2.6.1. Continuous Deployment as Containers
  - 2.6.2. Continuous Deployment with PaaS
  - 2.6.3. Continuous Deployment of Mobile Applications
- 2.7. Improving Pipeline Runtime: Static Analysis and Git Hooks
  - 2.7.1. Static Analysis
  - 2.7.2. Code Style Rules
  - 2.7.3. Git Hooks and Unit Tests
  - 2.7.4. The Impact of Infrastructure
- 2.8. Vulnerabilities in Containers
  - 2.8.1. Vulnerabilities in Containers
  - 2.8.2. Image Scanning
  - 2.8.3. Periodic Reports and Alerts

## tech 20 | Structure and Content

## **Module 3.** Database (DB) Design. Standardization and performance. Software Quality

3.1.	Database	Design

- 3.1.1. Databases. Typology
- 3.1.2. Databases Currently Used
  - 3.1.2.1. Relationship
  - 3.1.2.2. Key-Value
  - 3.1.2.3. Based on Graphs
- 3.1.3. Data Quality
- 3.2. Entity-Relationship Model Design (I)
  - 3.2.1. Entity-Relationship Model. Quality and Documentation
  - 3.2.2. Entities
    - 3.2.2.1. Strong Entity
    - 3.2.2.2. Weak Entity
  - 3.2.3. Attributes
  - 3.2.4. Set of Relationships
    - 3.2.4.1. 1 to 1
    - 3.2.4.2. 1 to Many
    - 3.2.4.3. Many to 1
    - 3.2.4.4. Many to Many
  - 3.2.5. Keys
    - 3.2.5.1. Primary Key
    - 3.2.5.2. Foreign Key
    - 3.2.5.3. Weak Entity Primary Key
  - 3.2.6. Restrictions
  - 3.2.7. Cardinality
  - 3.2.8. Heritage
  - 3.2.9. Aggregation



## Structure and Content | 21 tech

3.3.	Entity-Relationship Model (II). Tools			
	3.3.1.	Entity-Relationship Model. Tools		
	3.3.2.	Entity-Relationship Model. Practical Example		
	3.3.3.	Feasible Entity-Relationship Model		
		3.3.3.1. Visual Sample		
		3.3.3.2. Sample in Table Representation		
3.4.	Database (DB) Standardization (I). Software Quality Considerations			
	3.4.1.	DB Standardization and Quality		
	3.4.2.	Dependency		
		3.4.2.1. Functional Dependence		
		3.4.2.2. Properties of Functional Dependence		
		3.4.2.3. Deduced Properties		
	3.4.3.	Keys		
3.5.	Databa	Database (DB) Normalization (II). Normal Forms and Codd Rules		
	3.5.1.	Normal Shapes		
		3.5.1.1. First Normal Form (1FN)		
		3.5.1.2. Second Normal Form (2FN)		
		3.5.1.3. Third Normal Form (3FN)		
		3.5.1.4. Boyce-Codd Normal Form (BCNF).		
		3.5.1.5. Fourth Normal Form (4FN)		
		3.5.1.6. Fifth Normal Form (5FN)		
	3.5.2.	Codd's Rules		
		3.5.2.1. Rule 1: Information		
		3.5.2.2. Rule 2: Guaranteed Access		

3.5.2.3. Rule 3: Systematic Treatment of Null Values

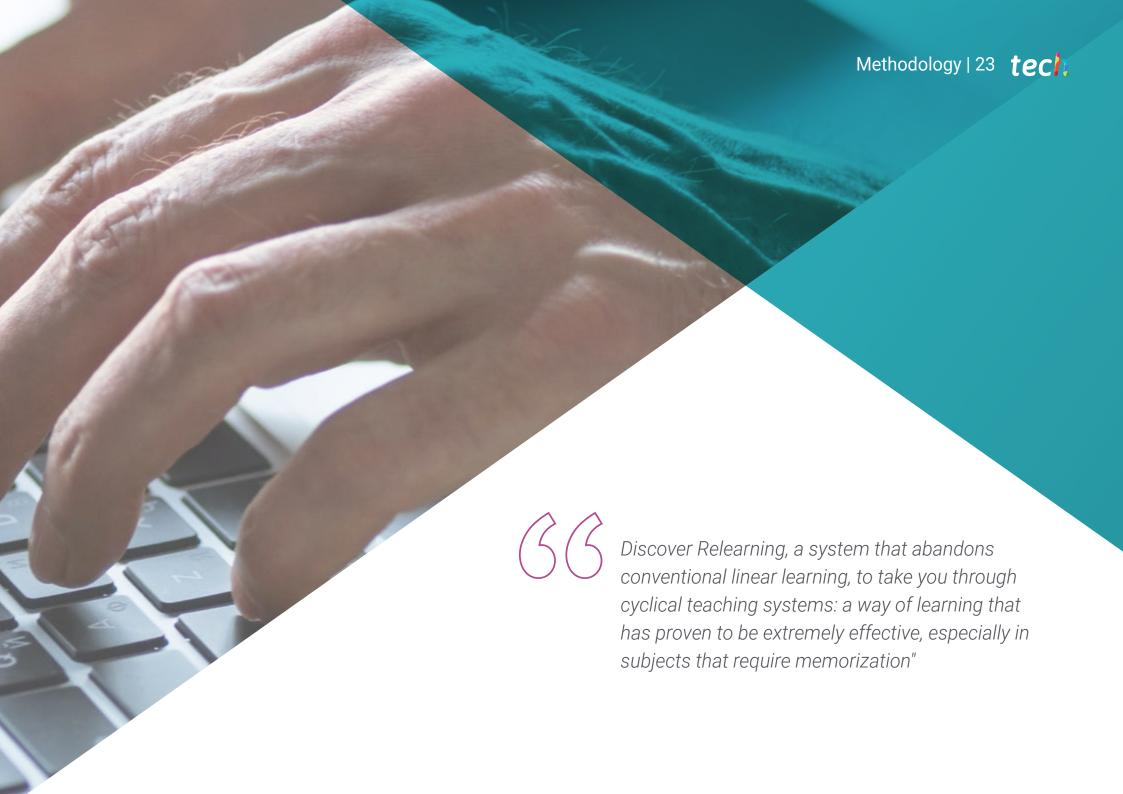
3.5.2.4. Rule 4: Description of the Database 3.5.2.5. Rule 5: Integral Sub-Language

3.5.2.6. Rule 6: View Update 3.5.2.7. Rule 7: Insert and Update

		3.5.2.9. Rule 9: Logical Independence	
		3.5.2.10. Rule 10: Integrity Independence	
		3.5.2.10.1. Integrity Rules	
		3.5.2.11. Rule 11: Distribution	
		3.5.2.12. Rule 12: Non-Subversion	
	3.5.3.	Practical Example	
3.6.	Data Warehouse/OLAP System		
	3.6.1.	Data Warehouse	
	3.6.2.	Fact Table	
	3.6.3.	Dimension Table	
	3.6.4.	Creation of the OLAP System. Tools	
3.7.	Database (DB) Performance		
	3.7.1.	Index Optimization	
	3.7.2.	Query Optimization	
	3.7.3.	Table Partitioning	
3.8.	Simulation of Real Project for DB Design (I)		
	3.8.1.	Project Overview (Company A)	
	3.8.2.	Application of Database Design	
	3.8.3.	Proposed Exercises	
	3.8.4.	Proposed Exercises Feedback	
3.9.	Simulation of Real Project for BD Design (II)		
	3.9.1.	Project Overview (Company B)	
	3.9.2.	Application of Database Design	
	3.9.3.	Proposed Exercises	
	3.9.4.	Proposed Exercises Feedback	
3.10.	Relevance of DB Optimization to Software Quality		
	3.10.1.	Design Optimization	
	3.10.2.	Query Code Optimization	
	3.10.3.	Stored Procedure Code Optimization	
	3.10.4.	Influence of Triggers on Software Quality. Reccomendations for Use	

3.5.2.8. Rule 8. Physical Independence





## tech 24 | Methodology

#### Case Study to contextualize all content

Our program offers a revolutionary approach to developing skills and knowledge. Our goal is to strengthen skills in a changing, competitive, and highly demanding environment.



At TECH, you will experience a learning methodology that is shaking the foundations of traditional universities around the world"



You will have access to a learning system based on repetition, with natural and progressive teaching throughout the entire syllabus.



The student will learn to solve complex situations in real business environments through collaborative activities and real cases.

### A learning method that is different and innovative

This TECH program is an intensive educational program, created from scratch, which presents the most demanding challenges and decisions in this field, both nationally and internationally. This methodology promotes personal and professional growth, representing a significant step towards success. The case method, a technique that lays the foundation for this content, ensures that the most current economic, social and professional reality is taken into account.



Our program prepares you to face new challenges in uncertain environments and achieve success in your career"

The case method has been the most widely used learning system among the world's leading Information Technology schools for as long as they have existed. The case method was developed in 1912 so that law students would not only learn the law based on theoretical content. It consisted of presenting students with real-life, complex situations for them to make informed decisions and value judgments on how to resolve them. In 1924, Harvard adopted it as a standard teaching method.

What should a professional do in a given situation? This is the question that you are presented with in the case method, an action-oriented learning method. Throughout the course, students will be presented with multiple real cases. They will have to combine all their knowledge and research, and argue and defend their ideas and decisions.

## Relearning Methodology

TECH effectively combines the Case Study methodology with a 100% online learning system based on repetition, which combines different teaching elements in each lesson.

We enhance the Case Study with the best 100% online teaching method: Relearning.

In 2019, we obtained the best learning results of all online universities in the world.

At TECH, you will learn using a cutting-edge methodology designed to train the executives of the future. This method, at the forefront of international teaching, is called Relearning.

Our university is the only one in the world authorized to employ this successful method. In 2019, we managed to improve our students' overall satisfaction levels (teaching quality, quality of materials, course structure, objectives...) based on the best online university indicators.



## Methodology | 27 tech

In our program, learning is not a linear process, but rather a spiral (learn, unlearn, forget, and re-learn). Therefore, we combine each of these elements concentrically. This methodology has trained more than 650,000 university graduates with unprecedented success in fields as diverse as biochemistry, genetics, surgery, international law, management skills, sports science, philosophy, law, engineering, journalism, history, and financial markets and instruments. All this in a highly demanding environment, where the students have a strong socio-economic profile and an average age of 43.5 years.

Relearning will allow you to learn with less effort and better performance, involving you more in your training, developing a critical mindset, defending arguments, and contrasting opinions: a direct equation for success.

From the latest scientific evidence in the field of neuroscience, not only do we know how to organize information, ideas, images and memories, but we know that the place and context where we have learned something is fundamental for us to be able to remember it and store it in the hippocampus, to retain it in our long-term memory.

In this way, and in what is called neurocognitive context-dependent e-learning, the different elements in our program are connected to the context where the individual carries out their professional activity.

### This program offers the best educational material, prepared with professionals in mind:



#### **Study Material**

All teaching material is produced by the specialists who teach the course, specifically for the course, so that the teaching content is highly specific and precise.

These contents are then adapted in audiovisual format, to create the TECH online working method. All this, with the latest techniques that offer high-quality pieces in each and every one of the materials that are made available to the student.



#### **Classes**

There is scientific evidence suggesting that observing third-party experts can be useful.

Learning from an Expert strengthens knowledge and memory, and generates confidence in future difficult decisions.



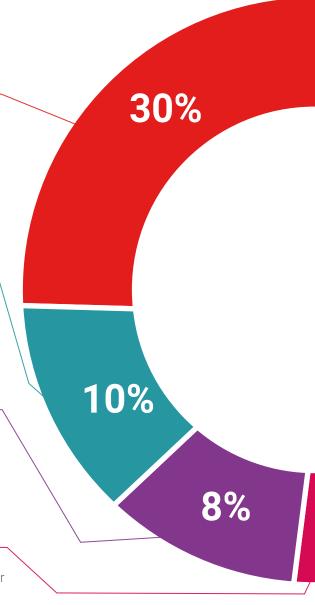
#### **Practising Skills and Abilities**

They will carry out activities to develop specific competencies and skills in each thematic area. Exercises and activities to acquire and develop the skills and abilities that a specialist needs to develop in the context of the globalization that we are experiencing.



#### **Additional Reading**

Recent articles, consensus documents and international guidelines, among others. In TECH's virtual library, students will have access to everything they need to complete their course.



**Case Studies** 

Students will complete a selection of the best case studies chosen specifically for this program. Cases that are presented, analyzed, and supervised by the best specialists in the world.



**Interactive Summaries** 

The TECH team presents the contents attractively and dynamically in multimedia lessons that include audio, videos, images, diagrams, and concept maps in order to reinforce knowledge.

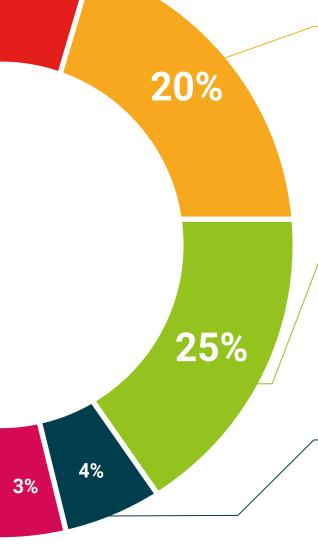


This exclusive educational system for presenting multimedia content was awarded by Microsoft as a "European Success Story".

#### **Testing & Retesting**

 $\bigcirc$ 

We periodically evaluate and re-evaluate students' knowledge throughout the program, through assessment and self-assessment activities and exercises, so that they can see how they are achieving their goals.







## tech 32 | Certificate

This **Postgraduate Diploma in DevOps and Software Quality** contains the most complete and up-to-date program on the market.

After the student has passed the assessments, they will receive their corresponding **Postgraduate Diploma** issued by **TECH Technological University** via tracked delivery\*.

The certificate issued by **TECH Technological University** will reflect the qualification obtained in the Postgraduate Diploma, and meets the requirements commonly demanded by labor exchanges, competitive examinations, and professional career evaluation committees.

Title: Postgraduate Diploma in DevOps and Software Quality Official N° of Hours: 450 h.



<sup>\*</sup>Apostille Convention. In the event that the student wishes to have their paper certificate issued with an apostille, TECH EDUCATION will make the necessary arrangements to obtain it, at an additional cost.

health confidence people

education information tutors
guarantee accreditation teaching
institutions technology learning



# Postgraduate Diploma DevOps and Software Quality

- » Modality: online
- » Duration: 6 months
- » Certificate: TECH Technological University
- » Dedication: 16h/week
- » Schedule: at your own pace
- » Exams: online

# Postgraduate Diploma DevOps and Software Quality

```
ats; for (1=0; 14)
             ge; d.MM_p[j++].stc
        ndexOf("?"))>0@@parent.fr
      cument; n=n.substring(0,p);
     (1=0; x66i<d.forms.length;
x=MM findObj(z)
return ; return
```