



Professional Master's Degree Programming and Implementation of Educational Projects

» Modality: online

» Duration: 12 months

» Certificate: TECH Technological University

» Dedication: 16h/week

» Schedule: at your own pace

» Exams: online

Website: www.techtitute.com/us/education/professional-master-degree/master-programming-implementation-educational-projects

Index

01	02				
Introduction		Objectives			
	p. 4		p. 8		
03		04		05	
Skills		Course Management		Structure and Content	
	p. 14		p. 18		p. 22
		06		07	
		Methodology		Certificate	

p. 46

p. 54





tech 06 | Introduction

An educational center that wants to be a reference and aims to obtain quality and efficiency in its practices, must be an expert in programming and implementation of educational projects. This program promotes an overall vision that will enable the implementation, or transformation, of educational projects that are intended to constitute the essence of the center, whatever their nature. Thanks to this specialization, educational centers will be able to build the appropriate knowledge, the fundamental pillars of the educational project taking into account each and every one of the factors that must be addressed in the process of programming and implementation of educational programs. Otherwise, schools are doomed to the vagaries of fashion, to fruitless waste of time and money, and most importantly, to fail to achieve a sufficiently stable path for students to walk on and develop their full capabilities and potential.

This program is unique because it manages to offer the necessary tools to build this core of the educational center so that it can last over time, be viable and, of course, be efficient. In addition, the teaching staff has extensive personal and professional experience in all types of educational projects, which means that this program is not developed from pure theory, but from the scientific evidence of practices in all types of educational centers. On the other hand, the online modality ensures that the best experts and professionals in each of the areas of Programming and Implementation of Educational Projects can be found in the list of professors who teach this Professional Master's Degree.

Another of the reasons that make this program unique is the specialization in all the areas necessary for the Programming and Implementation of Educational Projects. While other programs focus on only a few aspects, the specialization offered by TECH allows the study of each and every field that will help to build the ideal construction of the educational project. Thus, starting with an introduction to educational projects and their most important elements, it will continue with the specification of the most innovative and significant types of projects on the international scene from which each educational center can be reflected or impelled to its implementation.

This Professional Master's Degree in Programming and Implementation of Educational Projects contains the most complete and up-to-date educational program on the market. The most important features include:

- More than 75 case studies presented by experts in Programming and Implementation of Educational Projects
- The graphic, schematic, and practical contents with which they are created provide scientific and practical information on the disciplines that are essential for professional practice
- The latest news on Programming and Implementation of Educational Projects
- It contains practical exercises where the self-assessment process can be carried out to improve learning
- With special emphasis on innovative methodologies in Programming and Implementation of Educational Projects
- All of this will be complemented by theoretical lessons, questions to the expert, debate forums on controversial topics, and individual reflection assignments
- Content that is accessible from any fixed or portable device with an Internet connection



Educational Projects"



This Professional Master's Degree is the best investment you can make when selecting a refresher program, for two reasons: in addition to updating your knowledge of Programming and Implementation of Educational Projects, you will obtain a qualification from TECH Technological University"

It includes in its teaching staff professionals belonging to the field of Programming and Implementation of Educational Projects, who bring to this program the experience of their work, as well as recognized specialists from reference societies and prestigious universities.

The multimedia content developed with the latest educational technology will provide the professional with situated and contextual learning, i.e., a simulated environment that will provide an immersive program to learn in real situations.

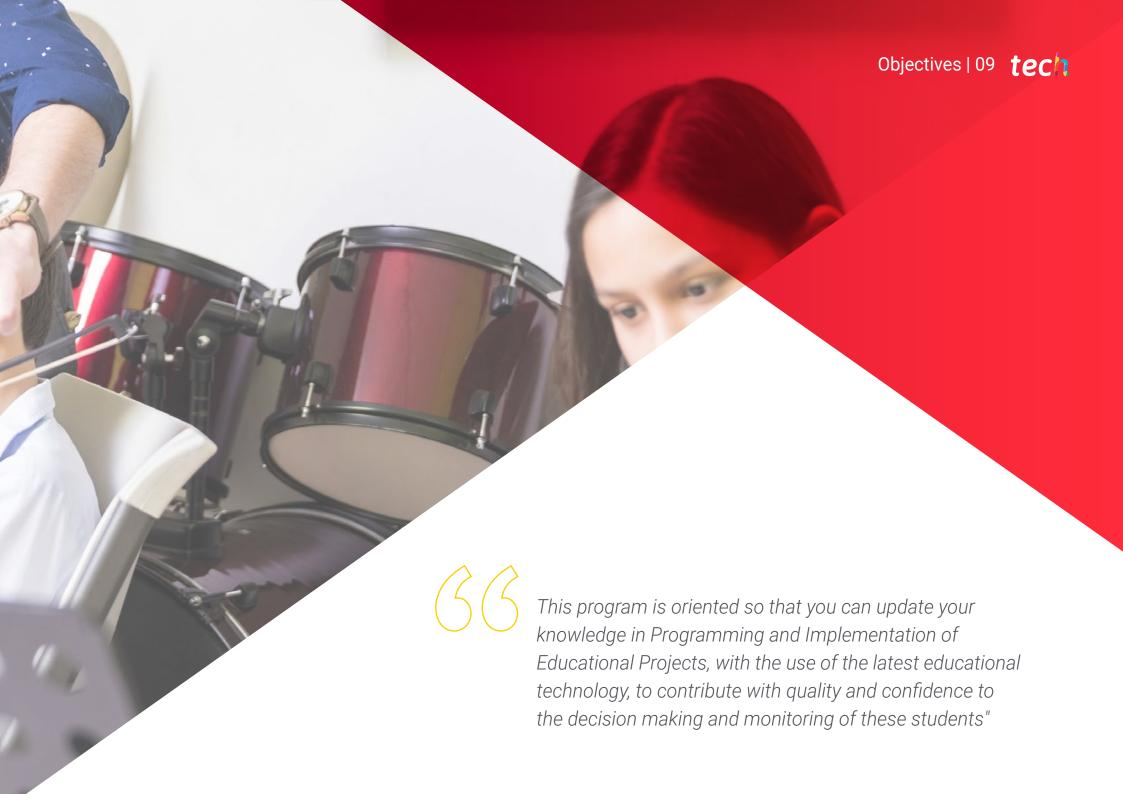
This program is designed around Problem-Based Learning, whereby the Educators must try to solve the different professional practice situations that arise throughout the program. For this purpose, the educators will be assisted by an innovative interactive video system developed by recognized experts in the field of the Programming and Implementation of Educational Projects, with extensive teaching experience.

Increase your decision-making confidence by updating your knowledge through this Professional Master's Degree.

Take the opportunity to learn about the latest advances in Programming and Implementation of Educational Projects and improve your students' education.







tech 10 | Objectives



General Objectives

- Know the most important elements of the educational project
- Specialize people in the educational field in order to improve the educational projects they use, or to develop an innovative project of their own creation or based on evidence
- Study each of the phases of programming and implementation of an educational project
- Analyze the essential factors to be taken into account in the programming and implementation of an educational project
- Get a global view of the whole process and not just a biased position
- Understand the role of each of the educational agents in each phase of the programming and implementation of the educational project
- Deepen the essential success factors of the educational project
- Become an expert to lead or participate in a quality educational project



Acquire the necessary theoretical knowledge and practical tools and be part of a Programming and Implementation of Educational Projects project"







Specific Objectives

Module 1. Introduction to the Educational Project

- Understand the concept of an educational project
- Study the most popular approaches to educational projects
- Understanding the start-up of innovative educational projects
- Analyze the purpose of educational projects
- Determine the learning objectives and the process to reach them
- Evaluate possible centers where the educational project can be implemented
- Understanding which factors are key in the programming and implementation of educational projects
- Learn which agents are involved in the process of programming and implementing educational projects

Module 2. Types of Educational Projects

- To know the most common types of educational projects in schools
- Discover the most innovative educational projects of the moment
- Understand the variety of programming and implementation possibilities with regards to educational projects
- Analyze the most common and innovative educational projects in the technological field
- Study educational projects based on the most innovative methodologies
- Understand value-centered educational projects that improve various factors of the teaching-learning process
- Determine the concept of Evidence-Based Projects

tech 12 | Objectives

Module 3. Benefits of Implementing an Educational Project

- Learn how to develop an evidence-based project in all its phases
- Learn about the most important and innovative artistic educational projects
- Discover the most necessary educational projects in the health field in an educational center
- Analyze educational sports projects that may be of interest to the centers
- Understand the types of educational language learning projects

Module 4. Circumstances that Influence the Programming and Implementation of the Educational Project

- Understand the types of educational projects to generate excellence in the center
- Analyze the most important factors and measures to be taken by the center to achieve significant excellence
- Discover other possible innovative educational projects that are on the rise internationally
- · Know the benefits of implementing an educational project
- Study the benefits generated in the center as an institution
- Analyze the improvement of the school's identity, style and presence
- Discover the benefits for students and their families

Module 5. Programming Phase of the Educational Project: Holistic Analysis of the Situation

- Understand the benefits for educators and other educational agents
- Learning the positivity of the school climate in the implementation of an educational project
- Understand the benefits of the educational project as a driving force for the center
- Highlight the improvement of the center's management style
- Investigate the process of generating leaders as a benefit of the educational project

Module 6. Integration Phase of the Educational Project in the Center

- Study the improvement of the alignment of the mission, vision and values promoted by the school
- Analyze the educational progress that promotes the implementation of a quality educational project
- Discover the benefits of adaptation to the environment in the implementation of an educational project
- Learn about the improvement of the coexistence, learning and work environment developed in the implementation of an educational project
- Expanding knowledge in the area of improving relations with the environment and with other educational centers

Module 7. Implementation Phase of the Educational Project: Key Factors for an Efficient and Effective Educational Project

- Develop a study on the benefits of deepening the ideology and style of the educational center through the implementation of an educational project
- Know all the factors and circumstances that influence the process of programming and implementation of educational projects
- Understanding the obstacles to be overcome by the educational project

Module 8. Leadership, Direction and Management of the Educational Project

- Study the scope of the educational project
- Understand the personal resources necessary for the programming and implementation of a quality educational project
- Determine the economic factors necessary for the viability of the educational project
- Consider the importance of transparency in an educational project
- Investigate the necessary involvement of each of the educational agents

Module 9. Planning and Financial Management of Educational Projects

- Understand the most important educational marketing terms
- Know the basic aspects necessary for efficient advertising of an educational project
- Discover the need for marketing in the implementation of an educational project in a center

- Analyze the commercial planning process
- Learn the necessary phases for the analysis, establishment of objectives, design of strategies and evaluation related to the marketing area of the educational project
- Research market and customer segmentation
- Identify customer needs to design an effective and realistic marketing plan
- Develop the appropriate techniques for positioning and building the personal brand

Module 10. Marketing and Advertising of an Educational Project

- Delve into advertising creativity in educational projects
- Learn how to create advertisements in the digital environment
- Analyze all necessary areas in the field of marketing and advertising as they relate to educational offerings
- Discover the most important social networks to be used in the marketing and advertising of the educational project
- Know the process of using each one of them to reach optimum efficiency
- Investigate the phases of development of advertising campaigns of the educational project
- Learn how to create and manage marketing strategies for service companies
- Understand all the necessary areas related to marketing strategies
- Analyze the process of evaluating the profitability of campaigns







tech 16 | Skills



General Skills

- Know the most important elements of the educational project
- Be able to Improve the educational projects in use, or develop an innovative project of your own creation or based on evidence
- know all the phases of programming and implementation of an educational project
- Analyze the essential factors to be taken into account in the programming and implementation of an educational project
- Acquire a global view of the whole process and not just a biased position
- Be able to understand the role of each of the educational agents in each phase of the programming and implementation of the educational project
- Delve into the essential success factors of the educational project
- Become an expert to lead or participate in a quality educational project





- Study the most efficient way to face possible obstacles in the field of leadership and management of an educational project
- Learn the risk factors to take into account throughout the process
- Develop a process for evaluating the leadership and management of the educational project
- Know all the necessary aspects of planning and economic-financial management required for the programming and implementation of educational projects
- Study the process of situational analysis of the center
- Inquire about the economic aspect depending on the type of project
- Learn the terms and processes necessary to conduct an efficient and realistic educational market study
- Develop a commercial strategy in line with the project's programming objectives
- Research on the most appropriate project projection and cost estimation techniques
- Discover the importance of the economic background of the technical study
- Know the steps for determining and optimizing project size

- Learning the localization decision making process
- Understand the organizational economic effects that influence the programming and implementation of educational projects
- Analyze the benefits of the project and the need for cash flow construction
- Inquire about the most important evaluation criteria for an educational project
- Assimilate the process of risk and sensitivity analysis in the programming and implementation of educational projects



This program will allow you to learn in a theoretical and practical way, through virtual learning systems, to develop your work with total guarantees of success"





Management



Mr. Pattier Bocos, Daniel

- Specialist in educational innovation
- Researcher and university lecturer at the Faculty of Education at Complutense University of Madrid
- Finalist for Best Teacher in Spain at the Educa Abanca Awards

Professors

Mr. Boulind, Andrew

- Digital Learning Coordinator in the United Kingdom
- Specialist in new technologies
- Teaching collaborator at CEU Cardenal Herrera University

Dr. Elvira-Valdés, María Antonieta

- D. in Social Sciences and Humanities
- University professor
- Specialist in social dynamics
- Psychologist and educational consultant

Ms. Hidalgo Pérez, Miriam

- Specialist in management of educational centers
- Teacher with expertise in special educational needs and guidance counselor
- Member of the management team of an educational center in the Community of Madrid

Ms. Lozano Morote, María

- Diploma in Consulting Project Management
- Lawyer, MBA, mediator and expert in educational project management.
- She currently works as an educational project manager for a Spanish educational foundation



Course Management | 21 tech

Ms. Martin Arteaga, Andrea Carolina

- Community Manager specialized in Market Research
- Curricular Doctorate in Pedagogical Sciences. Latin American and Caribbean Pedagogical Institute (IPLAC). "UBEVISTA Identity"
- Degree in Advertising and Public Relations. University of Zulia
- Diploma in University Education. Latin American and Caribbean Pedagogical Institute.
- Cuba-Venezuela Agreement (IPLAC)
- Specialty in Photography, Julio Arraga National School of Plastic Arts

Dr. Muñoz Hevia, Juan Carlos

- Doctor in Marketing, MBA
- Specialist in economics and business
- Expert in Commercial Management
- University Lecturer

Dr. Paredes Giménez, Jorge

- Specialist professor in management and management of educational centers
- PhD in Education
- Teacher and director of an educational center in the Valencian Community

Mr. Ortiz Gómez, Juan Saunier

- Specialist professor in educational leadership in centers undergoing change and innovation
- Expert in management and direction of educational centers
- Secondary and high school teacher, with experience as general director of an educational center

Mr. Sánchez García, Fernando

- Project manager and coordinator
- Social Media Marketing Expert
- Organizer and manager of socio-educational programs with experience in Marketing and Human Resources
- Primary Education Teache





tech 24 | Structure and Content

Module 1. Introduction to the Educational Project

- 1.1. What Is an Educational Project?
 - 1.1.1. Description
 - 1.1.1.1. Plan the Process to Achieve the Goal
 - 1.1.1.2. Implications of the Process
 - 1.1.1.3. Presentation of Results
 - 1.1.2. Identify the Problem
 - 1.1.3. Address their Cause and Consequences
 - 1.1.3.1. DAFO Analysis
 - 1.1.3.2. Formulation of Actions
 - 1.1.4. Diagnosis of the Problematic Situation
 - 1.1.4.1. Project Location and Situation
 - 1.1.4.2. Time Management
 - 1.1.4.3. Pre-Established Objectives and Goals
 - 1.1.5. Innovative Educational Projects: Where to Start
 - 1.1.5.1. The Best Alternative
 - 1.1.5.2. Study or Diagnosis of the Problematic Situation
- 1.2. What Is It For?
 - 1.2.1. Generate Changes in the Environments
 - 1.2.1.1. Change Management
 - 1.2.1.2. Verification of the Problem and Its Solution
 - 1.2.1.3. Institutional Support
 - 1.2.1.4. Verification of Progress
 - 1.2.1.5. What Specific Student Population Is Addressed?
 - 1.2.2. Transform and Enable
 - 1.2.2.1. Social Dynamics
 - 1.2.2.2. Delimiting the Problem
 - 1.2.2.3. Topics of Common Interest
 - 1.2.3. Modifying Reality
 - 1.2.3.1. The Operating Unit

- 1.2.4. Collective Action
 - 1.2.4.1. Implementation of Collective Actions and Activities
 - 1.2.4.2. Spontaneous Activities
 - 1.2.4.3. Structured Activities
 - 1.2.4.4. Collective Action and Socialization
 - 1.2.4.5. Collective Action and Stigmatization
 - 1.2.4.6. Collective Action, Transition and Trust
- 1.3. Origin
 - 1.3.1. Planning the Process to Achieve an Educational Goal
 - 1.3.1.1. Definition of Objectives
 - 1.3.1.2. Project Justification
 - 1.3.1.3. Relevance of the Project
 - 1.3.1.4. Contribution to the Educational Community
 - 1.3.1.5. Feasibility of Implementation
 - 1.3.1.6. Limitations
 - 1.3.2. Learning Objectives
 - 1.3.2.1. Viable and Measurable
 - 1.3.2.2. Relationship between the Objectives and the Problem Posed.
- 1.4. Recipients
 - 1.4.1. Educational Projects Implemented in a Specific Center or Institution
 - 1.4.1.1. Student Body
 - 1.4.1.2. Center Needs
 - 1.4.1.3. Teachers Involved
 - 1.4.1.4. Managers
 - 1.4.2. Educational Projects Related to an Educational System
 - 1.4.2.1. Vision
 - 1.4.2.2. Strategic Objectives
 - 1.4.2.3. Political Resources
 - 1.4.2.4. Social Resources
 - 1.4.2.5. Educational Resources
 - 1.4.2.6. Regulatory Resources
 - 1.4.2.7. Financial Resources



Structure and Content | 25 tech

- 1.4.3. Educational Projects that Take Place outside the Educational System
 - 1.4.3.1. Examples:
 - 1.4.3.2. Complementary Approaches
 - 1.4.3.3. Reactive/Proactive
 - 1.4.3.4. Agents of Change
 - 1.4.3.5. Public/Private
- 1.4.4. Specialized Learning Educational Projects
 - 1.4.4.1. Particular Special Educational Needs
 - 1.4.4.2. Learning as a Motivation
 - 1.4.4.3. Self-Assessment and Motivation
 - 1.4.4.4. They Learn from Research
 - 1.4.4.5. Examples: Improving Daily Life
- 1.5. Factors
 - 1.5.1. Analysis of the Educational Situation
 - 1.5.1.1. Stages
 - 1.5.1.2. Review
 - 1.5.1.3. Compiling Information
 - 1.5.2. Problem Selection and Definition
 - 1.5.2.1. Progress Check
 - 1.5.2.2. Institutional Support
 - 1.5.2.3. Delimitation
 - 1.5.3. Definition of Project Objectives
 - 1.5.3.1. Related Objectives
 - 1.5.3.2. Work Guides
 - 1.5.3.3. Analysis of Objectives
 - 1.5.4. Project Justification
 - 1.5.4.1. Relevance of the Project
 - 1.5.4.2. Utility for the Educational Community
 - 1.5.4.3. Viability

tech 26 | Structure and Content

155	Solution Analysis
1.0.0.	1.5.5.1. Foundation
	1.5.5.2. Motive or Purpose
	1.5.5.3. Goals or Scope
	1.5.5.4. Context
	1.5.5.5. Activities
	1.5.5.6. Schedule
	1.5.5.7. Resources and Responsibilities
	1.5.5.8. Assumptions
1.5.6.	Action Planning
	1.5.6.1. Corrective Action Planning
	1.5.6.2. Work Proposal
	1.5.6.3. Sequence of Activities
	1.5.6.4. Delimitations of Deadlines
1.5.7.	Work Schedule
	1.5.7.1. Work Breakdown
	1.5.7.2. Communication Tool
	1.5.7.3. Identify Project Milestones
	1.5.7.4. Blocks of the Set of Activities
	1.5.7.5. Identify Activities
	1.5.7.6. Development of a Business Plan
1.5.8.	Specification of Human, Material and Economic Resources
	1.5.8.1. Human
	1.5.8.1.1. Project Participants
	1.5.8.1.2. Roles and Functions
	1.5.8.2. Materials
	1.5.8.2.1. Resources
	1.5.8.2.2. Project Implementation
	1.5.8.3. Technologies
	1.5.8.3.1. Necessary Equipment.
1.5.9.	Assessment
	1.5.9.1. Process Evaluation
	1.5.9.2. Results Evaluation

	1.5.10.	Final Report
		1.5.10.1. Guide
		1.5.10.2. Limitations
1.6.	Agents	Involved
	1.6.1.	Students
	1.6.2.	Parents
		1.6.2.1. Families
	1.6.3.	Professors
		1.6.3.1. Educational Guidance Teams
		1.6.3.2. Faculty of the Center
	1.6.4.	Managers
		1.6.4.1. Centers
	1.6.5.	Society
		1.6.5.1.Social Services
		1.6.5.2. Associations
		1.6.5.3. Service-Learning Volunteering
1.7.	Conten	ts
	1.7.1.	Identity Marks
		1.7.1.1. Micro to Macro
		1.7.1.2. Contribute to the Educational Community
	1.7.2.	Features
		1.7.2.1. Ideological
		1.7.2.2. Teachings
		1.7.2.3. Units.
		1.7.2.4. Schedules
		1.7.2.5. Installations
		1.7.2.6. Professors
		1.7.2.7. Managers
	1.7.3.	Objectives and Commitments
		1.7.3.1. Goals and Objectives
		1.7.3.2. Involvement of the Educational World
	1.7.4.	Specific Values
		1.7.4.1. Broad Beans

1.7.4.2. Conduits that Promote

Structure and Content | 27 tech

1	.7.5.	Methodology	
- 1	. / . U.	IVICTIOUOIOGY	

- 1.7.5.1. Attention to Diversity
- 1.7.5.2. Working on a Project A Basis
- 1.7.5.3. Thought Based Learning
- 1.7.5.4. Digital Learning

1.7.6. Organizational Structure

- 1.7.6.1. Fundamental Objective
- 1.7.6.2. The Mission
- 1.7.6.3. Theory, Principles and Values
- 1.7.6.4. Purposes and Strategies for Change
- 1.7.6.5. Pedagogical Conception
- 1.7.6.6. Community Environment

1.8. Objectives

- 1.8.1. Teachers
 - 1.8.1.1. Counselor-Coordinator
 - 1.8.1.2. Collaborate in Modernization
- 1.8.2. Pedagogical Approaches
 - 1.8.2.1. Effectives
 - 1.8.2.2. Rate
 - 1.8.2.3. Design
 - 1.8.2.4. Develop
 - 1.8.2.5. Putting Methods into Practice
- 1.8.3. Training Needs
 - 1.8.3.1. Ongoing Training
 - 1.8.3.2. Pedagogies
 - 1.8.3.3. Digital Learning
 - 1.8.3.4. Educational Collaboration
 - 1.8.3.5. Methodological Strategies
 - 1.8.3.6. Educational Resources
 - 1.8.3.7. Exchanging Experiences

1.9. Results

- 191 What Will Be Assessed?
 - 1.9.1.1. How Will the Examination Be Conducted?
 - 1.9.1.2. Who Will Be in Charge of Carrying It Out?
 - 1.9.1.3. When Will the Analysis Take Place?
 - 1.9.1.4. SMART Analysis: Relevance, By Addressing Significant Issues
- 1.9.2. Global
 - 1.9.2.1. Areas
 - 1.9.2.2. Dimensions
- 1.9.3. Reliability
 - 1.9.3.1. Reflex
 - 1.9.3.2. Measurements
 - 1.9.3.3. Supporting Objective Evidence
- 1.9.4. Accuracy
 - 1.9.4.1. Editorial Staff
 - 1.9.4.2. Introduction
- 1.9.5. Operability
 - 1.9.5.1. Measurement
 - 1.9.5.2. Feasible Results
 - 1.9.5.3. Consensus Assumed and Shared

1.10. Conclusion

- 1.10.1. Digitization
- 1.10.2. Collaboration
- 1.10.3. Transformation

tech 28 | Structure and Content

Module 2. Types of Educational Projects

- 2.1. Technological Projects
 - 2.1.1. Virtual Reality
 - 2.1.2. Augmented Reality
 - 2.1.3. Mixed Reality
 - 2.1.4. Digital Whiteboards
 - 2.1.5. iPad or Tablet Project
 - 2.1.6. Cell Phones in the Classroom
 - 2.1.7. Educational Robotics
 - 2.1.8. Artificial Intelligence
 - 2.1.9. E-learning and Online Education
 - 2.1.10. 3D Printing
- 2.2. Methodological Projects
 - 2.2.1. Gamification
 - 2.2.2. Game Based Education
 - 2.2.3. Flipped Classroom
 - 2.2.4. Project-Based Learning
 - 2.2.5. Problem-Based Learning
 - 2.2.6. Thought Based Learning
 - 2.2.7. Skill Based Learning
 - 2.2.8. Cooperative Learning
 - 2.2.9. Design Thinking
 - 2.2.10. Montessori Methodology
 - 2.2.11. Musical Pedagogy
 - 2.2.12. Educational Coaching
- 2.3. Value Projects
 - 2.3.1. Emotional Education
 - 2.3.2. Anti-Bullying Projects
 - 2.3.3 Projects to Support Associations
 - 2.3.4. Projects in Favor of Peace
 - 2.3.5. Projects in Favor of Stopping Discrimination

- 2.3.6. Solidarity Projects
- 2.3.7. Projects Against Gender Violence
- 2.3.8. Inclusion Projects
- 2.3.9. Intercultural Projects
- 2.3.10. Coexistence Projects
- 2.4. Evidence-Based Projects
 - 2.4.1. Introduction to Evidence Based Projects
 - 2.4.2. Previous Analysis
 - 2.4.3. Determining the Objective
 - 2.4.4. Scientific Research
 - 2.4.5. Choosing a Project
 - 2.4.6. Local or National Contextualization
 - 2.4.7. Viability Study
 - 2.4.8. Implementation of Evidence-Based Projects
 - 2.4.9. Monitoring of Evidence-Based Projects
 - 2.4.10. Evaluation of Evidence-Based Projects
 - 2.4.11. Publication of Results
- 2.5. Artistic Projects
 - 2.5.1. The Opera as a Learning Vehicle
 - 2.5.2. Theater
 - 2.5.3. Musical Projects
 - 2.5.4. Choirs and Orchestras
 - 2.5.5. Projects on the Infrastructure of the Center
 - 2.5.6. Visual Art Projects
 - 2.5.7. Design Technology Art Projects
 - 2.5.8. Decorative Art Projects
 - 2.5.9. Street Projects
 - 2.5.10. Projects Centered on Creativity
- 2.6. Sanitary Projects
 - 2.6.1. Nursing Services
 - 2.6.2. Healthy Eating Projects
 - 2.6.3. Dental Projects
 - 2.6.4. Ophthalmic Projects

Structure and Content | 29 tech

- 2.6.5. First Aid Plan
- 2.6.6. Emergency plan
- 2.6.7. Projects with External Health Framework Entities
- 2.6.8. Personal Grooming Projects
- 2.7. Sports Projects
 - 2.7.1. Construction or Remodeling of Playgrounds
 - 2.7.2. Construction or Remodeling of Sports Facilities
 - 2.7.3. Creation of Sports Clubs
 - 2.7.4. Extracurricular Classes
 - 2.7.5. Individual Sports Projects
 - 2.7.6. Collective Sports Projects
 - 2.7.7. Sports Competitions
 - 2.7.8. Projects with External Sports Entities
 - 2.7.9. Projects for the Generation of Healthy Habits
- 2.8. Language Projects
 - 2.8.1. On-site Language Immersion Projects
 - 2.8.2. Local Language Immersion Projects
 - 2.8.3. International Language Immersion Projects
 - 2.8.4. Phonetic Projects
 - 2.8.5. Conversation Assistants
 - 2.8.6. Native Teachers
 - 2.8.7. Preparation for Official Language Exams
 - 2.8.8. Projects to Encourage Language Learning
 - 2.8.9. Exchange Projects
- 2.9. Excellence Projects
 - 2.9.1. Reading Improvement Projects
 - 2.9.2. Calculation Improvement Projects
 - 2.9.3. Foreign Language Improvement Projects
 - 2.9.4. Collaboration with Prestigious Entities
 - 2.9.5. Competitions and Prizes
 - 2.9.6. Projects for External Evaluation
 - 2.9.7. Connection with Businesses
 - 2.9.8. Preparation for Standardized Tests of Recognition and Prestige
 - 2.9.9. Excellence Projects in Culture and Sport
 - 2.9.10. Advertising

- 2.10. Other Innovation Projects
 - 2.10.1. Outdoor Education
 - 2.10.2. Youtubers and Influencers
 - 2.10.3. Mindfulness
 - 2.10.4. Peer Tutoring
 - 2.10.5. RULER Method
 - 2.10.6. School Gardens
 - 2.10.7. Learning Community
 - 2.10.8. Democratic School
 - 2.10.9. Early Stimulation
 - 2.10.10. Learning Corners

Module 3. Benefits of Implementing an Educational Project

- 3.1. For the Center as an Institution: Identity, Style and Presence
 - 3.1.1. Groups that Make Up a School: The Institution, Students and their Families, Educators
 - 3.1.2. The Educational Project Is a Living Reality
 - 3.1.3. Defining Dimensions of the Educational Project
 - 3.1.3.1. Towards Tradition. Self-Identity/Character, Mission
 - 3.1.3.2. Towards the Future. The Style, The Vision
 - 3.1.3.3. The Future Tradition Bond: Presence, Values
 - 3.1.4. Honesty and Consistency
 - 3.1.5. Identity. The Up-to-date Development of Its Mission (own character)
 - 3.1.6. Style. From the Image of What You Want to Do (Vision) To the Way You Want to Do It
 - 3.1.7. Presence. The Practical Realization of Values
 - 3.1.8. The Three Dimensions of the Educational Project as Strategic Referents

tech 30 | Structure and Content

- 3.2. For Students and Their Families.
 - 3.2.1. The Image of the Center Says a Lot About Its Educational Project
 - 3.2.2. Relational Dimensions of the Educational Project
 - 3.2.2.1. Towards the Internal Addressees of the Educational Action: The Students
 - 3.2.2.2. Towards the External Partners of the Educational Action: The Families
 - 3.2.3. Communication and Consistency
 - 3.2.4. Essential Communicative Dimensions of an Educational Project
 - 3.2.5. Identity. A Well-Founded, Comprehensive Education, Rooted in Tradition
 - 3.2.6. Style. The Learning of Knowledge and Skills in the Field of Character Development.
 - 3.2.7. Presence. The Education of Today's Citizens with an Imprint
 - 3.2.8. The Three Dimensions of the Educational Project as the Basis of School Marketing
 - 3.2.9. Client Relationships and Membership
- 3.3. For Educators: Teachers and Other Personnel
 - 3.3.1. Educators as Stakeholders
 - 3.3.2. Educators, the Cornerstone of an Educational Project
 - 3.3.3. Human Capital, Social Capital and Decision-Making Capital
 - 3.3.4. The Indispensable Participation of Educators in Shaping the Educational Project
 - 3.3.5. Climate and Consistency
 - 3.3.6. Project, Change and People: It Is Not Possible to Regulate All Three
 - 3.3.7. Identity. Clarity of Educational Intentions and Educator Identity
 - 3.3.8. Style. Formation of a Form of Presence, Methodological Principles and Common Didactic Practices
 - 3.3.9. Presence. Establishment of Educational Priorities, Organizational Structures, Training Needs, etc.,
 - 3.3.10. The Three Dimensions of the Educational Project as the Core of Human Resources Management

- 3.4. For the Center's Driving Force I: Improvement in Managerial Style
 - 3.4.1. Main Drivers of a School: Management Style, Leaders and Collective Alignment
 - 3.4.2. Educational Project and Management of the Center
 - 3.4.3. The Leading Manager as a Moral Reference
 - 3.4.4. The Managerial Style as a Pedagogical Reference
 - 3.4.5. Is It Possible to Speak of a Management Project?
 - 3.4.6. Elements of Management Style Dependent on the Educational Project
 - 3.4.6.1. Organizational Structures
 - 3.4.6.2. Management Style
 - 3.4.6.3. The Possibility of Other Leaderships
 - 3.4.6.4. Forms of Participation and Delegation
 - 3.4.7. Adaptation of Organizational Structures to the Identity, Style and Presence of the Center.
 - 3.4.8. The Gradual Development of a Local Management Culture
- 3.5. For the Motor Impulse of the Center II: Generation of Leaders
 - 3.5.1. Managers as Leaders
 - 3.5.2. The Three Capitals of the Leader -Human, Social and Decisional- And the Educational Project
 - 3.5.3. Bringing Talent to the Surface
 - 3.5.4. Capability, Commitment and Service
 - 3.5.5. Educational Project, Organizational Flexibility and Leadership
 - 3.5.6. Educational Project, Innovation Processes and Leadership
 - 3.5.7. Educational Project, Creativity and Leadership
 - 3.5.8. Towards a Teaching Function in the Key of Leadership
 - 3.5.9 Educating Leaders

Structure and Content | 31 tech

- 3.6. For the Driving Force of the Center III: Alignment with the Mission-Vision-Values
 - 3.6.1. The Need for Alignment
 - 3.6.2. Main Obstacles for Alignment
 - 3.6.3. The Leader as an Aligner
 - 3.6.4. Lifelong Learning as an Educator: The Development of Own Lines of Competences
 - 3.6.5. From the Teaching Backpack to Shared Teaching Habits
 - 3.6.6. Educational Project and Development of a Professional Teaching Culture
 - 3.6.7. Having Resources for Authentic Assessment
 - 3.6.8. Assessment of the Quality of the Educational Service
 - 3.6.8.1. Local Reality
 - 3.6.8.2. Systemic Nature
 - 3.6.8.3. Absolute Priority of Teaching-Learning Activities
- 3.7. For Educational Advancement I: Adaptation to Students, to Active Methodologies and to the Demand of the Environment
 - 3.7.1. The Importance of Educational Goals
 - 3.7.2. The Importance of Scientific Knowledge on How We Learn
 - 3.7.3. How Does the Evolution of a Center Manifest Itself?
 - 3.7.4. Concentration on Growth Processes
 - 3.7.5. Focus on Systematic Learning Processes
 - 3.7.6. Prioritization of Active Methodologies: What Matters Is Learning
 - 3.7.7. Prioritization of Situated Learning
 - 3.7.8. Adequacy to the Demand of the Environment
 - 3.7.9. Beyond Current Needs: An Educational Project With a "Vision for the Future"
 - 3.7.10. Educational Project and Operational Research
- 3.8. For Educational Advancement II: Improvement of the Living, Learning and Working Environment. Sustainability
 - 3.8.1. The Educational Project as the Basis for an Adequate School Climate
 - 3.8.2. Educational Project and Coexistence
 - 3.8.3. Educational Project and Learning Style
 - 3.8.4. Educational Project and Work Organization
 - 3.8.5. Management Support

- 3.8.6. The Sustainability of Work in an Educational Center
- 3.8.7. Elements of Sustainability
 - 3.8.7.1. The Center's Strategic Plan
 - 3.8.7.2. Practical Quality Indicators
 - 3.8.7.3. The Global Assessment System
 - 3.8.7.4. The Educational Tradition of the Company
- 3.9. For Educational Advancement III: Relationship with the Environment, Other Centers in the Area or in the Same Network.
 - 3.9.1. Have your Own Profile and a Recognizable Voice in the Environment.
 - 3.9.2. Opening up to the Surrounding Reality
 - 3.9.2.1. Knowing the Environment
 - 3.9.2.2. Interacting with It
 - 3.9.3. Identification With Other Centers in the Same Institution or Area.
 - 3.9.4. From Peer-To-Peer Classroom Learning to Center-To-Center Learning
 - 3.9.5. Shared Experiences
 - 3.9.6. Institutional Framework Project and Own Educational Project
 - 3.9.6.1. The Common Framework
 - 3.9.6.2. Different Needs and Sensitivities
 - 3.9.6.3. What Does the Global-Local Dialectic Bring to Our Own Educational Project?
- 3.10. For Educational Advancement IV: Deepening the Ideology and Style
 - 3.10.1. Ideology, mission, character. Three Complementary Terms
 - 3.10.2. The Mission Statement Underlies the Basic Lines of the Educational Project.
 - 3.10.3. The Educational Project Develops the Specific Character
 - 3.10.4. Alignment Between the Educational Project and the Ideology
 - 3.10.5. Shaping a Style of Doing and Reflecting in Education
 - 3.10.6. Updates to the Educational Project Update the Perspective From Which New Realities Are Addressed
 - 3.10.7. It Is Necessary to Return Periodically to Reflect on the Fundamentals
 - 3.10.8. Ideology, Educational Project and Transmission of an Educational Tradition

tech 32 | Structure and Content

Module 4. Circumstances that Influence the Programming and Implementation of the Educational Project

- 4.1. Scope of the Project
 - 4.1.1. Ownership of the Center
 - 4.1.2. Physical and Sociocultural Situation Where It Is Located
- 4.2. Personal Resources
 - 4.2.1. Center Organization Chart in the Educational Project
 - 4.2.2. Management Team
 - 4.2.3. Professors
 - 4.2.4. PAS
 - 4.2.5. Non-Teaching Staff
 - 4.2.6. Training
 - 4.2.7. Hiring
- 4.3. Transparency of the Educational Project
 - 4.3.1. Project Information
 - 4.3.2. Results of Educational Practice
- 4.4. Involvement of Educational Agents
 - 4.4.1. Personal Identification with the Project
 - 4.4.2. Center Staff
 - 4.4.3. Families
- 4.5. Quality Factors for the Creation of an Educational Project
 - 4.5.1. Inclusive vs. Exclusionary Center Projects
 - 4.5.1.1. At Student Body Level
 - 4.5.1.2. At Faculty Level
 - 4.5.1.3. Methodologies
- 4.6. Difficulty with Change and Accommodation to Reality
 - 4.6.1. Comfort Zone
 - 4.6.2. Fears and Weaknesses
- 4.7. Analysis of Results and New Proposals
 - 4.7.1. At External Testing Level
 - 4.7.2. At Internal Testing Level
 - 4.7.3. Satisfaction of Families with the Different Elements (curricular, personnel, etc.)
 - 4.7.4. Teacher satisfaction



Module 5. Programming Phase of the Educational Project: Holistic Analysis of the Situation

5.1. Social Analysis

- 5.1.1. Globalization
- 5.1.2. State and Society
- 5.1.3. Contemporary Politics and Ideologies
- 5.1.4. Social Changes
- 5.1.5. Information and Knowledge Society
- 5.1.6. The Welfare Society, Realities and Myths
- 5.1.7. Work and Employability
- 5.1.8. Citizen Participation
- 5.1.9. Diagnosis of the Social Context
- 5.1.10. Challenges of Contemporary Society

5.2. Psychological Analysis

- 5.2.1. Notes on Learning Theories
- 5.2.2. Dimensions of Learning
- 5.2.3 Psychological Processes
- 5.2.4. Multiple Intelligences
- 5.2.5. Cognitive and Metacognitive Processes
- 5.2.6. Teaching Strategies
- 5.2.7. Teaching Styles
- 5.2.8. Educational Needs and Learning Difficulties
- 5.2.9. Thinking Skills
- 5.2.10. Counseling and Guidance

5.3. Cultural Analysis

- 5.3.1. Theories on Culture
- 5.3.2. Culture and Cultural Evolution
- 5.3.3. Culture Components
- 5.3.4. Cultural Identity
- 5.3.5. Culture and Society
- 5.3.6. Traditions and Customs in Culture
- 5.3.7. Culture and Communication
- 5.3.8. Culture and Cultural Educational
- 5.3.9. Interculturality and Integration
- 5.3.10. Crisis and Challenges in Culture

5.4. Technological Analysis

- 5.4.1. ICTs and New Technologies
- 5.4.2. Innovation and Development
- 5.4.3. Advantages and Disadvantages of New Technologies
- 5.4.4. Impact of ICT in the Educational Field
- 5.4.5. Internet Access and New Technologies
- 5.4.6. Digital Environment and Education
- 5.4.7. E-learning and B-learning
- 5.4.8. Collaborative Learning
- 5.4.9. Video Games and Education
- 5.4.10. ICT and Teacher Training

5.5. Ethical Analysis

- 5.5.1. Approach to Ethics
- 5.5.2. Ethics and Morals
- 5.5.3. Moral Development
- 5.5.4. Principles and Values Today
- 5.5.5. Ethics, Morals and Beliefs
- 5.5.6. Ethics and Education
- 5.5.7 Educational Ethics
- 5.5.8. Ethics and Critical Thinking
- 5.5.9. Training in Values
- 5.5.10. Ethics and Project Management

5.6. Business Analysis

- 5.6.1. Business Planning and Strategy
- 5.6.2. Mission and Vision of the Organization
- 5.6.3. Organizational Structure
- 5.6.4. Administrative Management
- 5.6.5. Management
- 5.6.6. Coordination
- 5.6.7. Control
- 5.6.8. Resources
 - 5681 Human
 - 5.6.8.2. Technologies
- 5.6.9. Supply, Demand and Economic Environment
- 5.6.10. Innovation and Competition

tech 34 | Structure and Content

5.7.	Analysi	s of the Center's Goals and Objectives
	5.7.1.	Definition of Goals and Objectives
	5.7.2.	The Center's Goals
	5.7.3.	General Objectives
	5.7.4.	Specific Objectives
	5.7.5.	Plans and Strategies
	5.7.6.	Actions and Campaigns
	5.7.7.	Expected Results
	5.7.8.	Indicators of Achievement
5.8.	Analysi	s of Students and Family Context
	5.8.1.	Characteristics of the Student's Environment
	5.8.2.	The Socialization Process
	5.8.3.	Family Structure and Dynamics
	5.8.4.	Educational Involvement of the Family
	5.8.5.	The Student and Their Reference Groups
	5.8.6.	Educational Inclusion and Family
	5.8.7.	Attention to Diversity
	5.8.8.	Coexistence Plan
	5.8.9.	Self-Regulation and Independence
	5.8.10.	Performance Factors
5.9.	Analysi	s of Educational Agents
	5.9.1.	Definition of Educational Intervention Agents
	5.9.2.	The Role of the Educational Mediator
	5.9.3.	Civil Society and Organizations
	5.9.4.	The Educational Community
	5.9.5.	The Teaching Staff
	5.9.6.	The Managers
	5.9.7.	Responsibility of the Mass Media
	5.9.8.	Leadership and Education
	5.9.9.	Learning Environments
	5.9.10.	Integration and Participation Strategies

5.10.	SWOTA	Analysis
	5.10.1.	The SWOT Matrix
	5.10.2.	Weaknesses
	5.10.3.	Threats
	5.10.4.	Strengths
	5.10.5.	Opportunities
	5.10.6.	Successful Pairs
	5.10.7.	Matching Pairs
	5.10.8.	Reaction Pairs
	5.10.9.	Risk Pairs
	5.10.10	. Lines of Action and Strategy
Mod	ule 6. Ir	ntegration Phase of the Education
5.1.	Applicat	ole regulatory framework. General Consid

nal Project in the Center

- derations and Contents of the Educational Project
 - 6.1.1. General Considerations
 - 6.1.2. School Organization
 - 6.1.4.1. General Considerations
 - 6.1.4.2. Theoretical Approaches to School Organization
 - 6.1.4.3. Organizational Components in Schools
 - 6.1.5. Definition and Characteristics
 - Values, Objectives and Priorities for Action Based on the Center's Identity.
 - Common Basic Aspects for the Implementation of the Curriculum
 - Pedagogical Lines 6.1.8.
 - 6.1.9. Content of an Educational Project
 - 6.1.10. Aspects to Take into Account
- 6.2. Tutorial Action Plan
 - 6.2.1. General Considerations
 - 6.2.2. Objectives
 - 6.2.3. Tutor
 - 6.2.3.1. Tutorial Functions
 - 6.2.3.2. Tutoring Assignments
 - 6.2.3.3. Organization of Tutorials

Structure and Content | 35 tech

6.2.4.	Cycle Coordination 6.2.4.1. Election of the Coordinator
	6.2.4.2. Cycle Functions
	6.2.4.3. Duties of the Coordinator
6.2.5.	Reinforcements
6.2.6.	Events and Activities
	6.2.6.1. In Relation to Students
	6.2.6.2. In Relation to Family
	6.2.6.3. In Relation to the Teaching Staff and Organization of the Center
	6.2.6.4. In Relation to Other Educational Agents
6.2.7.	Student Evaluation
	6.2.7.1. Instruments
	6.2.7.2. Phases
	6.2.7.3. Qualification Criteria
	6.2.7.4. Promotion of the Student Body
6.2.8.	Teacher evaluation Assessment of Other Educational Agents
6.2.9.	Assessment of the Tutorial Action Plan
	Aspects to Take into Account
Truancy	
6.3.1.	
	Definition of Absenteeism
	Absenteeism Typology
	Program Objectives
6.3.5.	Procedures for Action
	6.3.5.1. Preparation Phase
	6.3.5.2. Intervention Phase
606	6.3.5.3. Evaluation Phase
	Punctuality Record
6.3.7.	Justification for Absences and Punctuality Summons and Minutes
6.3.8. 6.3.9.	
	Referral Letter and Report Aspects to Take into Account
0.3.10.	Aspects to Take into Account

6.3.

6.4.	Plan of Attention to Educational Inclusion					
	6.4.1.	General Considerations				
	6.4.2.	Organizational Measures				
	6.4.3.	Access Adaptations				
	6.4.4.	Significant Adaptations				
	6.4.5.	Personal Resources				
	6.4.6.	Material Resources				
	6.4.7.	Agents Involved				
	6.4.8.	Protocols to Be Followed by the Tutor/School With Students				
	6.4.9.	Follow-up of the Action Plan				
	6.4.10.	Aspects to Take into Account				
6.5.	Coexistence and Equality Plan					
	6.5.1.	General Considerations				
	6.5.2.	Diagnosis of the State of Coexistence in the Center				
	6.5.3.	Objectives				
	6.5.4.	Organizational and Operational Criteria				
	6.5.5.	Performance models				
		6.5.5.1. Model of Action Oriented to Prevention and to Achieving a Climat of Equality and Equal Opportunities				
		6.5.5.2. Action Plans				
		6.5.5.2.1. In the General Organization and Planning of the Center				
		6.5.5.2.2. In the Area of Tutoring				
		6.5.5.2.3. In the Field of Educational Guidance				
		6.5.5.2.4. In the Area of Common Space Activities				
		6.5.5.2.5. At Family Level				
		6.5.5.3. Model of Action With Respect to Students Who Behave in a Manner Contrary to the Rules of Coexistence				
		6.5.5.4. Model of Action With Respect to Students Who Behave in a Way That Is Seriously Detrimental to the Center's Coexistence				
	6.5.6.	Follow-up of the Action Plan				
	6.5.7.	Action Protocol for Situations of Violence Among Peers				
	6.5.8.	Action Protocol for Aggressions against Teachers				
	6.5.9.	Other Action Protocols				

6.5.10. Aspects to Take into Account

tech 36 | Structure and Content

6.6.	Transiti	on Plan between Stages		6.8.4.	Newly Arrived Students
	6.6.1.	General Considerations			6.8.4.1. General Aspects
	6.6.2.	Personnel Involved			6.8.4.1.1. Before Incorporation
	6.6.3.	Promotion			6.8.4.1.1.1. Registration, Information and Preparation
	6.6.4.	Objectives			6.8.4.1.2. Incorporation
	6.6.5.	Methodological Guidelines			6.8.4.1.2.1. Welcome
	6.6.6.	Assessment			6.8.4.1.2.2. Incorporation into the Classroom
	6.6.7.	Follow-up Meetings			6.8.4.1.3. Subsequent to Incorporation
	6.6.8 .	Aspects to Take into Account			6.8.4.1.3.1. Initial Assessment and Determination of Needs
6.7.	Reading	g Promotion Plan			6.8.4.1.3.2. Coordination of Educational Agents
	6.7.1.	General Considerations			6.8.4.1.3.3. Follow-up Planning
	6.7.2.	Analysis of the Needs in the Field of Reading in the Center			6.8.4.1.4. Follow-up and Possibilities
	6.7.3.	Objectives			6.8.4.1.5. Process Evaluation
	6.7.4.	Strategies to Achieve the Objectives			6.8.4.2. New Students Arriving at the Beginning of the Course Once the Course
	6.7.5.	Methodology			Has Started
	6.7.6.	Proposed Activities			6.8.4.3. Newly Arrived Students after the Start of the Course
	6.7.7.	Resources			6.8.4.4. Newly Arrived Students With No Knowledge of the Language.
	6.7.8.	Evaluation of the Reading Plan		6.8.5.	Newly Recruited Teaching Staff
	6.7.9.	Templates			6.8.5.1. General Aspects
	6.7.10.	Aspects to Take into Account			6.8.5.2. Newly Arrived Teaching Staff at the Beginning of the School Year
6.8.	School	Welcome Plan			6.8.5.3. Newly Arrived Teaching Staff After the Start of the Academic Year
	6.8.1.	General Considerations		6.8.6.	Non-Teaching Staff
	6.8.2.	General Objectives			6.8.6.1. General Aspects
	6.8.3.	Responsibilities			6.8.6.2. Non-Teaching Staff Newly Arrived at the beginning of the Academic Year
					6.8.6.3. Non-Teaching Staff Arriving at the Beginning of the Course
				6.8.7.	Model Student Welcome Plan
				6.8.8.	Template for the Teacher Welcome Plan
				6.8.9.	Model Welcome Plan for Non-Teaching Staff
				6.8.10.	Aspects to Take into Account
			6.9.	Internal	Regulations
				6.9.1.	General Considerations

6.9.2. Student Enrollment in the School6.9.3. Check-in and Check-Out Times

6.9.4.	Absence and Substitutions
	6.9.4.1. Student Absences and Substitutions
	6.9.4.2. Absence and Substitutions of Teaching and Non-Teaching Personnel
6.9.5.	Medication Administration Protocol
	6.9.5.1. General Criteria
	6.9.5.2. Health Protocol
	6.9.5.3. Foreseeable and Non-Foreseeable Emergencies
	6.9.5.4. First Aid Kit
	6.9.5.5. Medication Administration
	6.9.5.6. Annexes
6.9.6.	Accident Protocol
	6.9.6.1. General Criteria
	6.9.6.2. Mild and Severe Situations
6.9.7.	Protocol Regarding Extracurricular and Complementary Outings
6.9.8.	Protocol for the Management of the Center's Spaces and Facilities
	6.9.8.1. General Criteria
	6.9.8.2. Security and Surveillance of the Center
	6.9.8.3. Concierge
	6.9.8.4. Common Areas
	6.9.8.5. Classroom
	6.9.8.6. Use of Information Technology
	6.9.8.7. Others
6.9.9.	Mentoring Meetings
	Aspects to Take into Account
-	of Projects
	School Lunchroom Educational Project
	Emergency Plan
	Innovation Project
	Textbook Reuse, Replacement and Renewal Program
	Improvement Plan
	Curricular Project
	Linguistic Project
6.10.8.	Educational Marketing Plan

6.10.

6.10.9. Teacher Training Plan6.10.10. TIC Project6.10.11. To Learn More

Module 7. Implementation Phase of the Educational Project: Key Factors for an Efficient and Effective Educational Project

- 7.1.1. General Considerations
- 7.1.2. Theories That Bring Us Closer to the Figure of the Leader
- 7.1.3. Essential Leadership Competencies
- 7.1.4. Leadership Models
- 7.1.5. European Trends in Educational Leadership
- 7.1.6. Tools for Effective and Efficient Leadership
- 7.1.7. Phases to Become a Leader
- 7.1.8. Social Skills
- 7.1.9. Emotional skills
- 7.1.10. Aspects to Take into Account

7.2. Preparation. Who Are We?

- 7.2.1. General Considerations
- 7.2.2. Definition of the Educational Project
- 7.2.3. Relationship of the Educational Project with Other Documents
- 7.2.4. Components of the Educational Project
- 7.2.5. Implications of the Educational Project
- 7.2.6. Process Definition
- 7.2.7. Performance Planning
- 7.2.8. Proposal
- 7.2.9. Examples of Planning the Process of Elaboration of an Educational Project
- 7.2.10. Aspects to Take into Account

7.3. Situation Analysis. Where are we?

- 7.3.1. General Considerations
- 7.3.2. Process Definition
- 7.3.3. Analysis of the Center
 - 7.3.3.1. Center Analysis Sheets

tech 38 | Structure and Content

7.4.

7.5.

7.6.

7.6.2. Process Definition

7.6.4. Aspects to Take into Account

7.7.1. General Considerations

7.7.2. Process Definition

Templates

7.7.3. Validity and Revision

Monitoring and Assessment Which Way Do We Go?

Aspects to Take into Account

7.6.3. Templates

7.3.4.	Analysis of the Environment				
	7.3.4.1. Environmental Analysis Sheets				
7.3.5.	Model Report from the Management Team to the Different Educational Agents				
7.3.6.	Educational Project Survey				
7.3.7.	Aspects to Take into Account				
Sensitiz	ration. Why Do We Need Everyone?				
7.4.1.	General Considerations				
7.4.2.	Process Definition				
7.4.3.	Performance Planning				
7.4.4.	Proposal				
7.4.5.	Examples of Planning the Awareness-Raising Process of an Educational Project				
7.4.6.	Aspects to Take into Account				
Production. What Do We Want?					
7.5.1.	General Considerations				
7.5.2.	Process Definition				
7.5.3.	Principles, Values and Signs of Identity of the Center				
7.5.4.	Basic objectives. Priorities				
7.5.5.	Approval and Validation				
7.5.6.	Broadcast				
7.5.7.	Templates				
7.5.8.	Aspects to Take into Account				
Implementation. How Do We Do It?					
7.6.1.	General Considerations				

- Redesign of the Educational Project. Shall We Continue? 7.8.1. General Considerations
 - 7.8.2. Process Definition

 - 7.8.3. Aspects to Take into Account
- 7.9. Coordination of Unipersonal and Collegiate Governing Bodies. How Are We Going to Coordinate?
 - 7.9.1. General Considerations
 - 7.9.2. Process Definition
 - 7.9.3. Single-Member Bodies
 - 7.9.4. Collegiate Governing Bodies
 - 7.9.5. Aspects to Take into Account
- 7.10. Participation of the Different Educational Agents. How Are We Going to Participate?
 - 7.10.1. General Considerations
 - 7.10.2. Process Definition
 - 7.10.3. Participation and Management Model
 - 7.10.4. Family Involvement
 - 7.10.5. Teacher Participation
 - 7.10.6. Non-Teaching Staff Participation
 - 7.10.7. Student Participation
 - 7.10.8. Involvement of the Environment
 - 7.10.9. Aspects to Take into Account
- 7.11. To Learn More

Module 8. Leadership, Direction and Management of the Educational Project

- 8.1. Terms and Roles: Management, Direction, Leadership
 - 8.1.1. Manager
 - 8.1.2. Director
 - 8.1.3. Leader
 - The Role of Management in the School Management Function
 - The Role of Management in the School Leadership Role
 - The Role of Leadership in the School Management Function



Structure and Content | 39 tech

- 8.1.8. Nobody Is Perfect No One Is an Island
- 8.1.9. A Set of Counterweights
- 8.1.10. Is the Solitude of the Head Really Necessary?

8.2. Coaching and Leadership

- 8.2.1. The Management Function as Leadership of Leaders
- 8.2.2. The Leader as Coach
- 8.2.3. Leadership, Coaching and Maieutics
- 8.2.4. Elements of Team Coaching: Assisting Water Breakage
 - 8.2.4.1. Check the Equipment
 - 8.2.4.2. Making People Aware of Change
 - 8.2.4.3. Be a Speaker, a Flagbearer, Encourage, Provoke
- 8.2.5. Elements of Team Coaching: Intervening Subcutaneously
 - 8.2.5.1. Transferring Responsibility to the Team
 - 8.2.5.2. Encourage Participation
 - 8.2.5.3. Articulate What Is Already in Place
 - 8.2.5.4. Standardization
- 8.2.6. Elements of Team Coaching: Boosting the Body's Defences
 - 8.2.6.1. Revealing Signs or Symptoms
 - 8.2.6.2. Sustaining Discomfort
 - 8.2.6.3. Giving Back to the Team What Belongs to It
 - 8.2.6.4. Giving Voice to the Silenced
- 3.2.7. The Leader and Chaos Order: Transaction and Transformation
- 8.2.8. Changing the Language to Change the Facts
 - 8.2.8.1. Communication as the Key to Change
 - 8.2.8.2. Language as an Engine of Change
 - 8.2.8.3. History, Metaphors and Stories The Effectiveness of Symbolic Language
 - 8.2.8.4. From Words to Deeds
 - 8.2.8.5. Celebrate What Has Been Achieved
- 8.2.9. Words Persuade, Example Drags

tech 40 | Structure and Content

8.3.	Structu	res and Leadership: Persons of Reference in the Center, Other Leaders	8.5.	How to	Champion the Educational Project?	
	8.3.1.	The Power-Authority Binomial		8.5.1.	Know the Framework Well: Mission, Vision and Values.	
	8.3.2.	Organizational Structures and Formal Leaderships		8.5.2.	Knowing How to Transmit	
	8.3.3.	Do We Have the Necessary and Sufficient Structures?		8.5.3.	Times and Forms of Transmission	
	8.3.4.	Types of Leadership (Without Last Names)			8.5.3.1. The Important vs. The Urgent	
		8.3.4.1. Master Leaders 8.3.4.2. Organizing Leaders			8.5.3.2. Be Aware That 92% Of What Is Communicated Is Non-Verbal Language	
		8.3.4.3. Leading Builders		8.5.4.	Anchoring in the Real Context	
	8.3.5.	Paraformal Leadership and Adaptive Structures		8.5.5.	Every Project Requires Strategy and Tactics	
	8.3.6.	The Delegated Power			8.5.5.1. The Strategic Plan. Actors	
	8.3.7.	There Is No Manager Without Direction and No Leader Without a Project			8.5.5.2. Tactics. Actors	
	8.3.8.	You Can Learn to Be a Leader, but You Have to Dedicate Time and		8.5.6.	Trial and Error	
	0.0.0.	Attention to It		8.5.7.	The Educational Project and Leaders as Coolhunters	
	8.3.9.	Leading From Values: Commitment, Exemplarity, Greatness and Resilience		8.5.8.	Erarre humanum est, etc. The School as a Laboratory: Possibilities and	
8.4.	Election	n, Training and Accompaniment of Leaders in the Center.			Limits	
	8.4.1.	Why Do We Need This Leader? Work Teams and Leadership		8.5.9.	Perseverare Autem Diabolicum. What Does Not Work Is a Waste	
	8.4.2.	.2. Creating the Future: Delegation in Leaders		8.5.10. Et Tertia Non Datur? That 50-25-20 Advice		
		8.4.2.1. Requirements to Delegate	8.6.		tical and Practical Training on the Basics of the Project	
		8.4.2.2. The Delegation Process		8.6.1.	The Binomial Foundation-Practicality	
		8.4.2.3. Delegation Phases		8.6.2.	It Is Always Necessary to Justify What Is Going to Be Done.	
	8.4.3.	Co-Creating the Future: Empowering Leaders			8.6.2.1. The Necessary Scientific Support	
		8.4.3.1. Forms of Empowerment			8.6.2.2. As a Propaedeutic Motif	
		8.4.3.2. Communication to the Center			8.6.2.3. As a Communicative Argument	
		8.4.3.3. The Limits of Power			8.6.2.4. To Encourage Reflection, Observation and Evaluation	
	8.4.4.	The Ongoing Training of Leaders		8.6.3.	The Practical Benefits Must Also Be Substantiated	
	8.4.5.	Accompanying Those Who Care for Them		8.6.4.	Application of What Has Been Learned: Motivation and Supervision	
	8.4.6.	Personalized Follow-up for Those Who Have a Responsibility		8.6.5.	Where to Invest More Effort?	
	8.4.7.	Professional Development of Leaders		8.6.6.	Non-Complaining Reflection on What Is Not Working	
	8.4.8.	It Is Good to Be Grateful: The Day After Relinquishing a Responsibility		8.6.7.	Cross-Pollination: Co-Learning among Teachers	
				8.6.8.	Reflection on Best Practices	
				8.6.9.	When What Is Done Has Already Been Done	

Structure and Content | 41 tech

8.7.	The De	Development of a Project I: Its Phases, Possibilities of each Phase		8.8.4.	Obstacles as Tools for Improvement	
		Every Project and Group Has Phases of Change			Project Development III: Risk Factors	
	8.7.2.	Phases of a Project. Possibilities		8.9.1.	Personal	
		8.7.2.1. Analysis			8.9.1.1. Lack of Equipment	
		8.7.2.2. Design			8.9.1.2. Internal Conflicts	
		8.7.2.3. Implementation			8.9.1.3. Anti-Leadership Attitudes	
		8.7.2.4. Assessment		8.9.2.	Structural	
	8.7.3.	From Paper Project to Reality			8.9.2.1. Inconsistency with the Mission	
	8.7.4.	Microchanges and Development of the Educational Project: The Value of Work in			8.9.2.2. Lack of Alignment with the Vision	
		the Classroom			8.9.2.3. Contradiction with Values	
	8.7.5.	Making the Most of What You Do: Listening as a Driver of Change			8.9.2.4. Duplicity	
	8.7.6.	Project Development and Personal Changes: The Change Curve			8.9.2.5. Overload	
		8.7.6.1. Neutral Phases		8.9.3.	Strategic	
		8.7.6.2. New Beginnings			8.9.3.1. Decontextualization	
		8.7.6.3. Transition and Development			8.9.3.2. Unsustainability	
	8.7.7.	Overlapping Phases in Complex Projects		8.9.4.	Tactical	
		8.7.7.1. How to Deal with Permanent Change?			8.9.4.1. Lack of Knowledge of the Context	
		8.7.7.2. When It Is Not Possible to Change Equipment			8.9.4.2. Lack of planning	
	8.7.8.	What If I Doesn't Work? You Can Also Live on Mistakes			8.9.4.3. Premura	
8.8.	The De	velopment of a Project II: Possible Obstacles		8.9.5.	Communicative	
	8.8.1.	Personal Obstacles			8.9.5.2. "What Will People Say"	
		8.8.1.1. Different Types of Stakeholder Profiles			8.9.5.3. From Customers to Allies	
		8.8.1.2. Profiles by Time of Performance		8.9.6.	Project Design and Risk Factors. Courage and Prudence	
		8.8.1.3. Profiles by Socket		8.9.7.	The Need for External Advisors/Supervisors	
		8.8.1.4. From Balkanized Cultures to Professional Communities	8.10.	Evaluat	ion of the Leadership and Management of the Educational Project	
	8.8.2.	Bureaucratic Lace		8.10.1.	Evaluation as the Cornerstone of a Project	
		8.8.2.1. Continuous Evaluation. Development of Appropriate Indicators		8.10.2.	The Role of Leadership and Management Assessment in Project Evaluation	
		8.8.2.2. There Are No Universal Indicators		8.10.3.	Who Evaluates the Leader?	
		8.8.2.3. No School Fits on Paper		8.10.4.	Leadership Assessment Tools	
	8.8.3.	Laws, Rules and Regulations		8.10.5.	Developing a Professional Management Career: Learning to Manage and Lead	
		8.8.3.1. Learning to Read			8.10.5.1. Continuing Education	
		8.8.3.2. Ask			8.10.5.2. Management Support	
		8.8.3.3. Daring to Propose			8.10.5.3. Forums and Exchanges	

tech 42 | Structure and Content

- 8.10.6. The Local Management Culture and the Educational Project of the Center
- 8.10.7. The Local Management Culture Is Part of the Center's Pedagogical Teaching
- 8.10.8. Leadership Cycles, the Hallmark of Schools
- 8.10.9. The Role of Seniors in the School of Tomorrow

Module 9. Planning and Financial Management of Educational Projects

- 9.1. Situation Analysis and Educational Problems
 - 9.1.1. Diagnostic Examination
 - 9.1.2. Educational Indicators
 - 9.1.3. The Educational Problem
 - 9.1.4. Infrastructure Problems
 - 9.1.5. Socio-Economic Problems
 - 9.1.6. Administrative and Institutional Problems
 - 9.1.7. Environmental Problems
 - 9.1.8. Historical-Cultural Problems
 - 9.1.9. Cause-Effect Analysis
 - 9.1.10. SWOT Analysis
- 9.2. Introduction to the Planning and Financial Management of Educational Projects.
 - 9.2.1. Project Preparation and Assessment
 - 9.2.2. Decision-Making Associated with a Project
 - 9.2.3. Typology of Projects
 - 9.2.4. Project Assessment
 - 9.2.5. Social Assessment of Projects
 - 9.2.6. Projects in Development Planning
 - 9.2.7. Scope of the Project Study
 - 9.2.8. The Technical Study of the Project
 - 9.2.9. Market Research
 - 9.2.10. Organizational and Financial Study

- 9.3. Economic Structure and Market Research Educational
 - 9.3.1. Market Structure
 - 9.3.2. Demand for Educational Product
 - 9.3.3. Pricing
 - 9.3.4. The Offer
 - 9.3.5. The Project Market
 - 9.3.6. Objective and Stages of the Market Study
 - 9.3.7. The Consumer
 - 9.3.8. Commercial Strategy
 - 9.3.9. Analysis of the Medium
 - 9.3.10. The Demand
- 9.4. Projection and Cost Estimation Techniques
 - 9.4.1. The Projection
 - 9.4.2. Projection Methods
 - 9.4.3. Qualitative and Causal Methods
 - 9.4.4. Time Series Model
 - 9.4.5. Cost Information
 - 9.4.6. Differential and Future Costs
 - 9.4.7. Relevant Cost Elements
 - 9.4.8. Short-Term Cost Functions
 - 9.4.9. Cost-Volume-Utility Analysis
 - 9.4.10. Accounting Costs and V.A.T. (Value Added Tax) Cost. (Value Added Tax)
- 9.5. Economic Background for Technical Study and Sizing
 - 9.5.1. Scope of the Study and Production Process
 - 9.5.2. Economies of Scale
 - 9.5.3. Lange Model
 - 9.5.4. Investments in Equipment
 - 9.5.5. Personal Balance and Choice of Technological Alternatives
 - 9.5.6. Factors Influencing Project Size
 - 9.5.7. Size Economy
 - 9.5.8. Size Optimization
 - 9.5.9. Size of a Project With a Growing Market
 - 9.5.10. Size of a Project With Constant Demand

Structure and Content | 43 tech

9.6.	Locatio	n Decisions and Organizational Economic Effects					
	9.6.1.	Study and Location Factors					
	9.6.2.	Non-Quantifiable Factor Evaluation Methods					
	9.6.3.	Qualitative Point Method					
	9.6.4.	Brown and Gibson's Method					
	9.6.5.	Net Present Value Maximization					
	9.6.6.	The Study of the Project Organization					
	9.6.7.	The Economic Effects of Organizational Variables					
	9.6.8.	Investment in Organization					
	9.6.9.	Administrative Operation Costs					
	9.6.10.	Relevance of Administrative Systems in Project Preparation and Appraisal					
9.7.	Project	Project Benefits and Construction of Cash Flows					
	9.7.1.	Types of Benefits					
	9.7.2.	Scrap Values					
	9.7.3.	Pricing Policies					
	9.7.4.	Profitability Analysis for Pricing					
	9.7.5.	Elements of Cash Flow					
	9.7.6.	Structure of a Cash Flow					
	9.7.7.	Investor Cash Flow					
	9.7.8.	Cash Flows from Projects in Operating Companies					
	9.7.9.	EBITDA					
	9.7.10.	Other Considerations					
9.8.	Project Assessment Criteria and Discount Rate						
	9.8.1.	Net Present Value (NPV) Approach					
	9.8.2.	The Internal Rate of Return Criterion (IRR)					
	9.8.3.	Other Decision Criteria					
	9.8.4.	Effects of Inflation on Project Appraisal					
	9.8.5.	The Cost of Capital					
	9.8.6.	The Cost of Debt					
	9.8.7.	The Cost of Equity					
	9.8.8.	Capital Asset Pricing Model for Determining the Cost of Equity					
	9.8.9.	Average Company Rate Versus CAPM					
	9.8.10.	The Agency Problem					

9.	Risk and	d Sensitivity Analysis
	9.9.1.	Preliminary Considerations
	9.9.2.	One-Dimensional Model of NPV Sensitization
	9.9.3.	Multidimensional NPV Sensitization Model, Monte Carlo Simulation
	9.9.4.	Uses and Abuses of Sensitivity
	9.9.5.	Project Preparation and Social Assessment
	9.9.6.	Social Costs and Benefits
	9.9.7.	Incidence of Indirect Effects or Externalities
	9.9.8.	Incidence of Intangible Effects
	9.9.9.	Incidence of the Social Discount Rate
	9.9.10.	Private and Social Assessment
1odi	ılo 10	Marketing and Advertising of an Educational Project

Module 10. Marketing and Advertising of an Educational Projec

/iou	uie iu.	ivial keling and Advertising of an Educational Fro
0.1.	Introduc	ction to Marketing
	10.1.1.	Introduction to Marketing
	10.1.2.	Marketing Needs
	10.1.3.	The Evolution of the Concept of Marketing
	10.1.4.	New Trends in Marketing
	10.1.5.	From Transactional Marketing to Relationship Marketing
	10.1.6.	Corporate Social Responsibility
	10.1.7.	Marketing
		10.1.7.1. Marketing 1.0
		10.1.7.2. Marketing 2.0
		10.1.7.3. Marketing 3.0
		10.1.7.4. Marketing 4.0

10.2.1. Corporate Strategic Planning and Marketing Planning

10.1.8. Holistic Marketing

10.2.2. Marketing Plan in the Company
10.2.3. Phase 1: Situation Analysis
10.2.3.1. Market Analysis
10.2.3.2. Microenvironment
10.2.3.3. Macroenvironment
10.2.3.4. Internal Analysis

10.2. Commercial Planning

tech 44 | Structure and Content

- 10.2.4. Phase 2: Setting Objectives
- 10.2.5. Phase 3: Strategy Design
 - 10.2.5.1. The Product
 - 10.2.5.2. The Price
 - 10.2.5.3. Distribution
 - 10.2.5.4. Communication.
- 10.2.6. Phase 4: Assessment, Organization, Implementation and Control of the Strategy
 - 10.2.6.1. Assessment of the Commercial Strategy
 - 10.2.6.2. Organization of the Marketing Department and Implementation of the Commercial Strategy
- 10.2.6.3. Commercial Strategy Control (Feedback)
- 10.3. Market and Customer Segmentation
 - 10.3.1. Improve the Effectiveness of Marketing Actions by Means of Correct Customer Segmentation
 - 10.3.2. Differentiate Campaign Leads to Target Efforts to Those Who Will Buy the Products.
 - 10.3.3. Select the Markets and Audiences That Best Fit Your Company's Products/ Services and Characteristics
 - 10.3.4. Identify Your Customers' Needs and Design an Effective Marketing Mix to Meet Those Needs
 - 10.3.5. Obtain a Highly Competitive Advantage and Generate Growth Opportunities for Your Company.
 - 10.3.6. Know Which Variables Should Be Part of My Segmentation Program.
 - 10.3.7. What Are the Benefits of Implementing a Segmentation Program?
 - 10.3.8. Incorporate Segmentation Into the Company's Sales and Marketing Process.
- 10.4. Positioning and Personal Brand Building
 - 10.4.1 How Is the So-Called Brand Value Generated?
 - 10.4.2. Keys to Proper Online and Offline Brand Management
 - 10.4.3. Elements That Make up the Trademark and What Characteristics They Must Meet
 - 10.4.4. Characteristics, Advantages and Disadvantages of the Different Existing Strategies for Brand Management
 - 10.4.5. Appropriate Strategies to Improve the Positioning of the Product or Service Through the Brand and Its Communication.

- 10.5. Advertising Creativity and a New Form of Communication in the Company
 - 10.5.1. What Is Creativity and What Are the Best Conditions to Create?
 - 10.5.2. What Does It Take To Get to the Idea?
 - 10.5.3. How Does the Advertising Creative's Thinking Work?
 - 10.5.4. How Is an Advertising Message Structured?
 - 10.5.5. How to Generate Publicity?
 - 10.5.6. How to Create Ads in the Digital Sphere?
 - 10.5.7. What Are the Main Reasons Why It Is Necessary to Have a Brand?
 - 10.5.8. What Are the Differences Between the Logo and the Brand?
- 10.6. Educational Offer
 - 10.6.1. The Educational Project
 - 10.6.2. Ideology
 - 10.6.3. Extra Services
 - 10.6.4. Use of Different Materials
 - 10.6.5. Certifications
 - 10.6.6. Differences in Your Educational Offer
 - 10.6.7. Methodology
 - 10.6.8. Teaching Staff
 - 10.6.9. Installations
 - 10.6.10. Ancillary Services. (Location and access roads)
- 10.7. Social Networks
 - 10.7.1. Facebook ADS Campaign
 - 10.7.1.1. Create Persuasive, High-Impact Campaigns, Driving the Customer Through the Entire Buying Journey and Using the Right Campaign Objectives.
 - 10.7.1.2. Take 100% Advantage of the Facebook Platform, Knowing Its Structure and Operation
 - 10.7.1.3. Create Ads in Different Facebook Formats, Knowing Their Structure and Operation.
 - 10.7.1.4. Prepare a Presentation Covering All the Sales Processes.
 - 10.7.1.5. Create and Optimize Your Facebook Page for the Best Results
 - 10.7.1.6. "Spy" on Competitors and Use Them as a Reference to Improve Your Products and Services
 - 10.7.1.7. Control the ROI of Your Campaign and Thus Increase Your Results

Structure and Content | 45 tech

10.7.2. Twitter ADS Campaign

10.7.2.1. Objective

10.7.2.2. Audience

10.7.2.3. Bids

10.7.2.4. Budget

10.7.2.5. Creativity

10.7.2.6. Analysis of Your Campaign

10.7.3. Instagram Campaign

10.7.3.1. Contents

10.7.3.2. Optimize Your Profile

10.7.3.3. Use of Hashtags

10.7.3.4. Encourage Participation

10.7.3.5. Show Customer Experiences

10.7.3.6. Instagram for Events

10.7.4. E-mail Marketing Campaigns.

10.7.5. WhatsApp Campaigns

10.7.6. The Apps

10.7.7. Bloa

10.8. Creation and Management of the Marketing Strategy for Service Companies.

10.8.1. What Is Service Marketing and the Strategies, Methodologies and Tools?

10.8.2. Distinctive Aspects of Service Marketing

10.8.3. Service Marketing Plan

10.8.4. Successful Positioning in Service Markup

10.8.5. Analyze Customer Behavior in Service Companies.

10.9. Marketing Strategies

10.9.1. Introduction

10.9.2. Product Decisions

10.9.2.1. Product Dimensions

10.9.2.2. Product Portfolio Decisions

10.9.2.3. Creation of New Products

10.9.2.4. Product Life Cycle

10.9.3. Pricing Decisions

10.9.3.1. Pricing Policies and Strategies

10.9.3.2. Pricing Policy Determinants

10.9.3.3. Pricing Strategies

10.9.4. Distribution Decisions

10.9.4.1. Decisions Related to Distribution Management

10.9.5. Communication Decisions

10.9.5.1. Personal Selling

10.9.5.2. Sales Promotion

10.9.5.3. Public Relations

10.9.5.4. Advertising

10.9.5.5. Other Communication Tools

10.10. Marketing Metrics: Campaign Profitability Analysis

10.10.1. Usefulness of the Different Metrics According to the Type of Company, Its Strategy and Objectives

10.10.2. Main Indicators Used to Measure the Performance of Companies' Commercial and Marketing Activities

10.10.3. The Importance of Assessing the Marketing Actions Developed in the Company for Management and Improvement Purposes

10.10.4. Avoiding Inappropriate Use of Metrics

10.10.5. Use Marketing Metrics to Assess the Profitability, Efficiency and Effectiveness of Programs





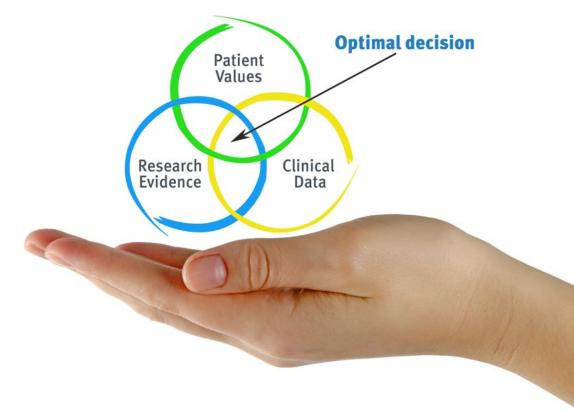


tech 48 | Methodology

At TECH Education School we use the Case Method

In a given situation, what should a professional do? Throughout the program students will be presented with multiple simulated cases based on real situations, where they will have to investigate, establish hypotheses and, finally, resolve the situation. There is an abundance of scientific evidence on the effectiveness of the method.

With TECH, educators can experience a learning methodology that is shaking the foundations of traditional universities around the world.



It is a technique that develops critical skills and prepares educators to make decisions, defend their arguments, and contrast opinions.



Did you know that this method was developed in 1912, at Harvard, for law students? The case method consisted of presenting students with real-life, complex situations for them to make decisions and justify their decisions on how to solve them. In 1924, Harvard adopted it as a standard teaching method"

The effectiveness of the method is justified by four fundamental achievements:

- Educators who follow this method not only grasp concepts, but also develop their mental capacity, by evaluating real situations and applying their knowledge.
- 2. The learning process is solidly focused on practical skills that allow educators to better integrate the knowledge into daily practice.
- **3.** Ideas and concepts are understood more efficiently, given that the example situations are based on real-life teaching.
- **4.** Students like to feel that the effort they put into their studies is worthwhile. This then translates into a greater interest in learning and more time dedicated to working on the course.



tech 50 | Methodology

Relearning Methodology

At TECH we enhance the case method with the best 100% online teaching methodology available: Relearning.

Our University is the first in the world to combine case studies with a 100% online learning system based on repetition, combining a minimum of 8 different elements in each lesson, which represent a real revolution with respect to simply studying and analyzing cases.

Educators will learn through real cases and by solving complex situations in simulated learning environments. These simulations are developed using state-of-the-art software to facilitate immersive learning.



Methodology | 51 tech

At the forefront of world teaching, the Relearning method has managed to improve the overall satisfaction levels of professionals who complete their studies, with respect to the quality indicators of the best online university (Columbia University).

With this methodology we have trained more than 85,000 educators with unprecedented success in all specialties. All this in a highly demanding environment, where the students have a strong socio-economic profile and an average age of 43.5 years.

Relearning will allow you to learn with less effort and better performance, involving you more in your specialization, developing a critical mindset, defending arguments, and contrasting opinions: a direct equation to success.

In our program, learning is not a linear process, but rather a spiral (learn, unlearn, forget, and re-learn). Therefore, we combine each of these elements concentrically.

The overall score obtained by our learning system is 8.01, according to the highest international standards.

tech 52 | Methodology

This program offers the best educational material, prepared with professionals in mind:



Study Material

All teaching material is produced by the specialist educators who teach the course, specifically for the course, so that the teaching content is really specific and precise.

These contents are then applied to the audiovisual format, to create the TECH online working method. All this, with the latest techniques that offer high quality pieces in each and every one of the materials that are made available to the student.



Educational Techniques and Procedures on Video

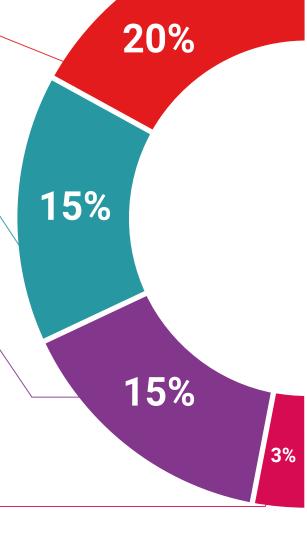
TECH introduces students to the latest techniques, with the latest educational advances, and to the forefront of Education. All this, first-hand, with the maximum rigor, explained and detailed for your assimilation and understanding. And best of all, you can watch them as many times as you want.



Interactive Summaries

The TECH team presents the contents attractively and dynamically in multimedia lessons that include audio, videos, images, diagrams, and concept maps in order to reinforce knowledge.

This exclusive multimedia content presentation training Exclusive system was awarded by Microsoft as a "European Success Story".





Additional Reading

Recent articles, consensus documents and international guidelines, among others. In TECH's virtual library, students will have access to everything they need to complete their course.

Expert-Led Case Studies and Case Analysis extual. Therefore, TECH presents real cases in acusing on and solving the different situations: achieve the highest degree of understanding.

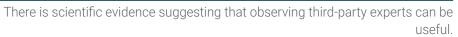
Testing & Retesting

Effective learning ought to be contextual. Therefore, TECH presents real cases in which the expert will guide students, focusing on and solving the different situations: a clear and direct way to achieve the highest degree of understanding.

\bigcirc

We periodically evaluate and re-evaluate students' knowledge throughout the program, through assessment and self-assessment activities and exercises: so that they can see how they are achieving your goals.

Classes



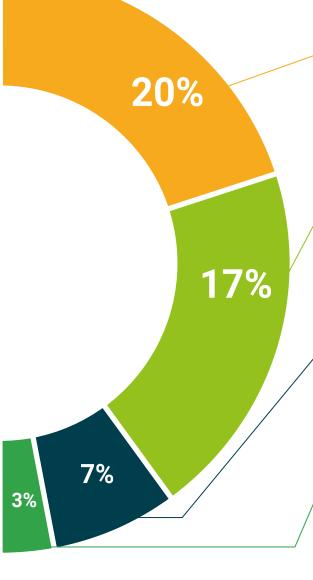
Learning from an Expert strengthens knowledge and memory, and generates confidence in future difficult decisions.



Quick Action Guides

TECH offers the most relevant contents of the course in the form of worksheets or quick action guides. A synthetic, practical, and effective way to help students progress in their learning.









tech 56 | Certificate

This Professional Master's Degree in Programming and Implementation of Educational Projects contains the most complete and up-to-date program on the market.


After the student has passed the assessments, they will receive their corresponding **Professional Master's Degree** issued by **TECH Technological University** via tracked delivery*.

The diploma issued by **TECH Technological University** will reflect the qualification obtained in the Professional Master's Degree, and meets the requirements commonly demanded by labor exchanges, competitive examinations and career evaluation committees.

Title: Professional Master's Degree in Programming and Implementation of Educational Projects

Official No of hours: 1,500 h.





^{*}Apostille Convention. In the event that the student wishes to have their paper diploma issued with an apostille, TECH EDUCATION will make the necessary arrangements to obtain it, at an additional cost.

technological university



Professional Master's Degree Programming and Implementation of Educational Projects

- » Modality: online
- » Duration: 12 months
- » Certificate: TECH Technological University
- » Dedication: 16h/week
- » Schedule: at your own pace
- » Exams: online

