



# Professional Master's Degree Bullying

» Modality: online

» Duration: 12 months

» Certificate: TECH Technological University

» Dedication: 16h/week

» Schedule: at your own pace

» Exams: online

Website: www.techtitute.com/us/education/professional-master-degree/master-bullying

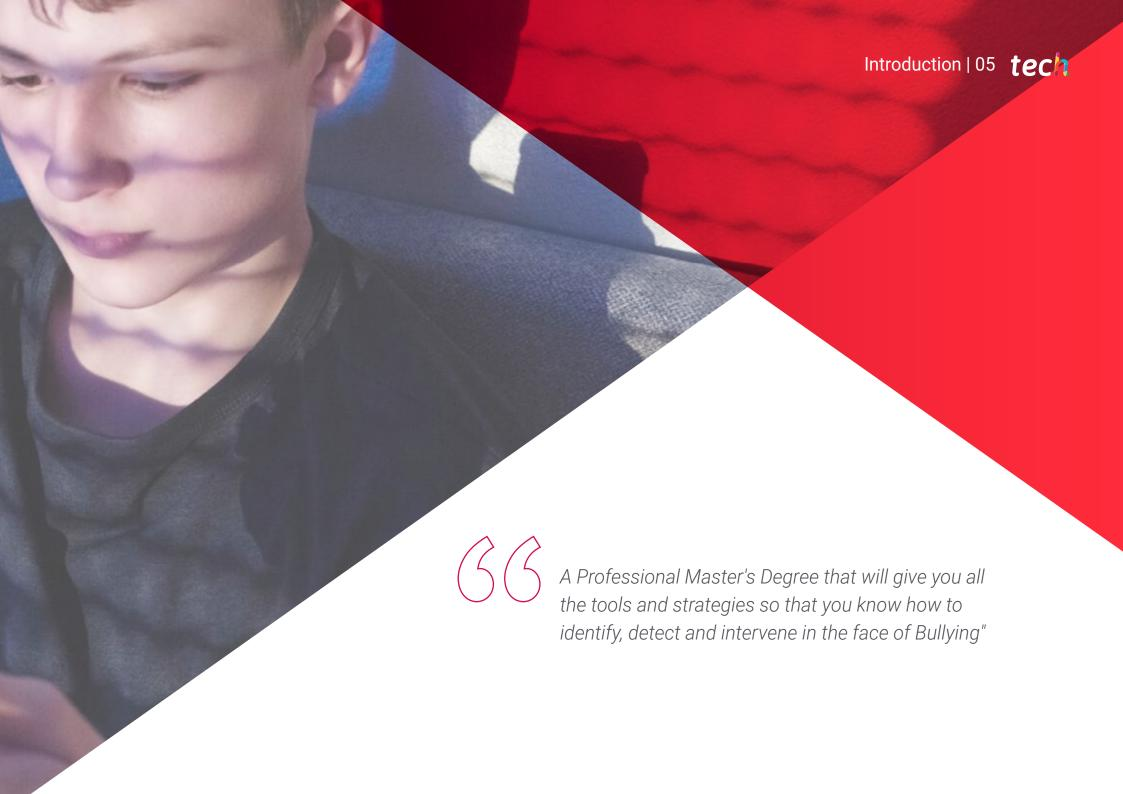
## Index

 $\begin{array}{c|c} \textbf{Introduction} & \textbf{Objectives} \\ \hline \textbf{03} & \textbf{04} & \textbf{05} \\ \textbf{Skills} & \textbf{Structure and Content} & \textbf{Methodology} \\ \hline \textbf{\textit{p. 14}} & \textbf{\textit{p. 18}} & \textbf{\textit{p. 30}} \\ \end{array}$ 

06 Certificate

p. 38





## tech 06 | Introduction

The serious consequences of any physical, verbal or psychological aggression on minors in a repeated and sustained manner over time have led schools to establish protocols and even legal regulations to adapt to this type of conflict. A situation that also goes beyond the classroom due to the new technologies, arising a harassment through the different existing communication channels.

In this situation, the role of the teacher acquires a great importance, given their ability to identify the different roles among their students, the detection of bullying problems and their communication with students, families and other teachers. For this reason, this 12-month Professional Master's Degree is born.

A program that addresses with a theoretical-practical approach the theory of attachment, the understanding of the different child-juvenile disorders, as well as the important figure of the teacher for the implementation of strategies for the prevention of bullying or cyberbullying. Likewise, students will obtain the necessary tools and resources to work them in their sessions with their students.

A complete syllabus that will be complemented by video summaries of each topic, videos in detail, simulations of case studies and specialized readings with which the graduates will be able to further extend the information provided in this academic option. Also, thanks to the Relearning system, used by TECH, you will reduce the long hours of study and focus your efforts on the most important concepts.

Undoubtedly, a high-level university proposal that adapts to the real needs of professionals. All you need is a cell phone, tablet or computer with an Internet connection to view the content hosted on the virtual platform at any time of the day. An ideal option to progress in this sector through a university program that is easy and flexible to take.

This **Professional Master's Degree in Bullying** contains the most complete and up-todate educational program on the market. The most important features include:

- The development of case studies presented by experts in Psychology, Personality Psychology and Psychopathology
- Graphic, schematic, and practical contents with which they are created, provide scientific and practical information on the disciplines that are essential for professional practice
- Practical exercises where self-assessment can be used to improve learning
- Its special emphasis on innovative methodologies
- Theoretical lessons, questions to the expert, debate forums on controversial topics, and individual reflection assignments
- Content that is accessible from any fixed or portable device with an Internet connection



A qualification that will provide you with the resources for you to use ICT in your classes to improve coexistence among your students"



You will be able to work on activities in the classroom to prevent cyberbullying and teach students how to deal with it"

The program's teaching staff includes professionals from sector who contribute their work experience to this educational program, as well as renowned specialists from leading societies and prestigious universities.

Its multimedia content, developed with the latest educational technology, will provide the professionals with situated and contextual learning, i.e., a simulated environment that will provide an immersive education programmed to learn in real situations.

The design of this program focuses on Problem-Based Learning, by means of which the professionals must try to solve the different professional practice situations that are presented throughout the academic course. This will be done with the help of an innovative system of interactive videos made by renowned experts.

With this academic option you will be aware of the international incidence of stalking and grooming.

Learn about the most successful bullying intervention programs and integrate them in your school.








## tech 10 | Objectives



## **General Objectives**

- Deepen in the prevention and intervention in school bullying
- Delve into the different areas in which bullying has an impact
- Offer a system of in-depth study for a comprehensive approach to school bullying
- Inquire into the educational, psychological, social and legal aspects of school bullying
- Acquire in-depth knowledge of the relationship between bullying and its psychological consequences
- Describe school conflict management, assertive communication and problem solving tools
- Explain the tools to know how to prevent school bullying
- Explain the tools to know how to intervene in school bullying
- Enable to work collaboratively with all the actors involved in bullying





#### **Specific Objectives**

## Module 1. Importance of attachment development and social relationships in school bullying

- Deepen in what attachment is and to take into account what produces it
- Take into account the skills necessary to develop attachment
- Delve into the types of attachment
- Describe all the aspects involved in attachment
- Explain what social relationships are
- Discover how social relationships are produced
- Understand the impact of social relationships

#### Module 2. Coexistence Facing Bullying

- Delve into what school coexistence is
- Explain common coexistence problems
- Develop the role of students in school coexistence
- Learn about the role of teachers in school coexistence
- Get to know how to achieve an adequate school coexistence

#### Module 3. Conflict as the basis of bullying

- Deepen in what is a school conflict
- Describe the main types of school conflicts
- Learn about the role of students in school conflict

- Delve into the role of teachers in school conflict
- Understand the importance of the school in dealing with school conflicts
- Get to know the situation of the family in a context of school conflict
- Learn how to approach a school conflict

#### Module 4. School violence: Bullying and Cyberbullying

- Delve deeper into what bullying is
- Identify the types of Bullying
- · Learn about the profiles involved in school bullying
- Deepen the role of the bullying action protocol
- Describe the role of parents in school bullying
- Develop the role of the center in school bullying
- Understand the role of teachers in school bullying

#### Module 5. The teacher, the school and the counseling service

- Delve into the teacher's role in prevention and intervention
- Describe the functions of the school in terms of prevention and intervention
- Point out the role of the guidance counselor in terms of prevention and intervention
- Explain different intervention programs that have been successfully implemented
- Discuss the efficacy of emotional education
- Describe different tools for bullying detection

## tech 12 | Objectives

#### Module 6. Communicative styles in bullying resolution

- Describe existing communicative styles
- Identify the most effective communicative styles
- Get to know the relationship between educational styles and communicative styles
- Learn to communicate assertively
- Understand the importance of affectivity
- Learn how to claim rights through assertive communication
- Delve into the use of assertive communication as a conflict resolution strategy

#### Module 7. The group, roles and the resolution of school conflicts

- Delve into the process of group development
- Learn what group identity is
- Identify how group identity influences individual identity and vice versa
- Delve into the roles of authority in the group
- Understand how personalities develop within the group
- Learn how to effectively identify group roles
- Delve into how leadership is developed in the group
- Describe the characteristics of the leader and the followers
- Understand the importance of the phenomenon of social pressure

#### Module 8. Law as applied to bullying

- Delve into the existing laws on child protection
- Deepen in the preventive and punitive legal measures
- Get to know responses to bullying from civil law at the international level
- Explain responses to bullying from international criminal law





- Describe the legal responsibility of the child
- Point out the legal responsibility of the parents
- Inquire into the legal responsibility of the school
- Understand the legal liability of teachers

#### Module 9. Childhood and Adolescent Psychopathology

- Know the main pathological universes of childhood and adolescence
- Learn to recognize and differentiate the different pathological universes related to the infantojuvenile stage
- Know the diagnostic criteria of the pathological universes according to the DSM-V
- Learn the characteristics of the infantojuvenile stage in each pathological universe
- Know and study the differential characteristics of each pathological universe according to the DSM-V information
- Study the existing comorbidities in each pathological universe mentioned

#### Module 10. Personality Disorders

- Know and differentiate personality disorders from the pathological universe in childhood and adolescence
- Study the differences among childhood personality disorders
- Personality disorders in childhood and adolescence
- Study the personality universe in the child and adolescence stage





## tech 16 | Skills



#### **General Skills**

- Act in the different modalities of school bullying
- Promote an adequate school coexistence
- Develop effective communication
- Apply correct conflict resolution strategies
- Maintain a correct relationship with the center, teachers and family members when intervening in cases of bullying
- · Apply protocols of action in cases of bullying at school
- Use technological tools and resources for the prevention and detection of bullying in the digital environment
- Encourage social-emotional skills and education in values that promote peaceful coexistence and conflict resolution
- Use techniques to prevent and address bullying from a multidisciplinary perspective
- Relate school bullying to other social and educational problems





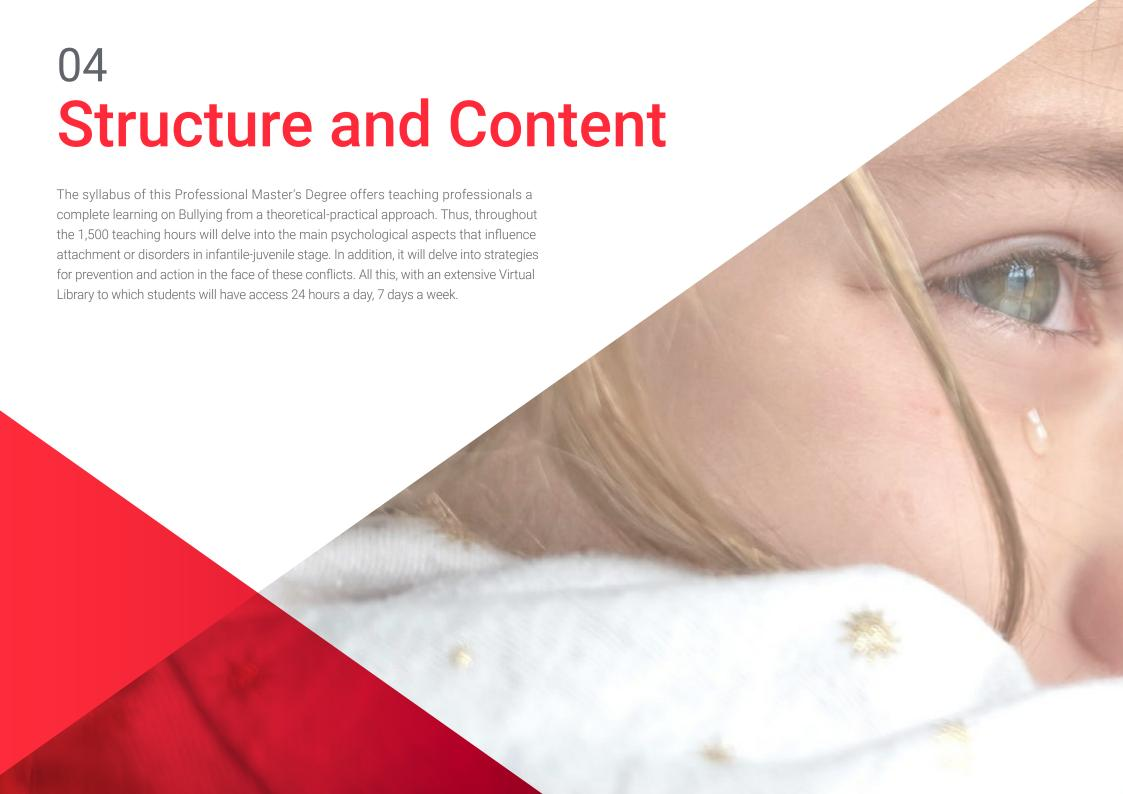


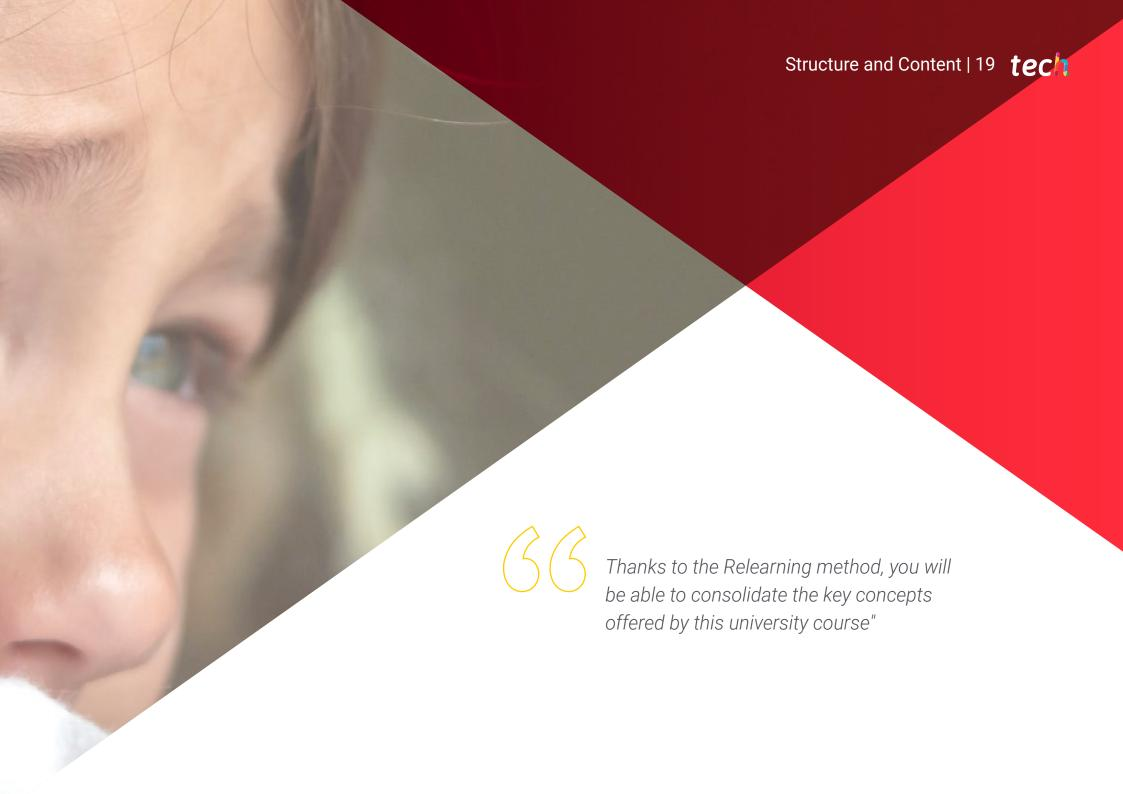
## Specific Skills

- Apply the Coexistence Plan, as well as the subsequent phases of intervention
- Develop the intervention models in situations of school bullying
- Address bullying and cyberbullying
- Develop skills for the coordination and collaboration between the different professionals and services involved in the prevention and tackling of school bullying
- Detect students with personality disorders
- Act according to current legal regulations
- Develop playful strategies for conflict resolution
- Use different techniques to identify the different roles
- Identify the dynamics and roles of the group in the appearance and perpetuation of bullying
- Enhance active listening skills



Improve your skills to carry out mediation in school conflicts with the case studies provided by this program"






## tech 20 | Structure and Content

## **Module 1.** Importance of attachment development and social relationships in school bullying

- 1.1. Introduction to the Study of Affective and Social Development
  - 1.1.1. Bowlby's attachment theory
  - 1.1.2. Later contributions to attachment theory
  - 1.1.3. Types of Attachment
- 1.2. Beginning of Affective Relationships
  - 1.2.1. Conditions Necessary for an Attachment to Form
  - 1.2.2. The Formation of the First Attachment
  - 1.2.3. Components of the Attachment Relationship
  - 1.2.4. Evolution of Attachment During Childhood
- 1.3. Development and Evolution of Attachment in Infancy
  - 1.3.1. Theories on Affective Development
  - 1.3.2. Affective Development
  - 1.3.3. Emotional development
- 1.4. Development of Attachment from Adolescence to Adulthood
  - 1.4.1. Attachment in Adolescence
  - 1.4.2. Attachment in Young Adults
  - 1.4.3. Attachment in middle-aged and elderly adults
  - 1.4.4. Differences in Attachment in Adulthood
- 1.5. Development of Personal Identity
  - 1.5.1. The Development of the Self-Concept
  - 1.5.2. Self-Esteem: the Evaluation Component of Self-Esteem
  - 1.5.3. The Development of Self-Control
  - 1.5.4. Concept of Identity
  - 1.5.5. Social Cognition

- 1.6. Peer-to-Peer Relationships
  - 1.6.1. Relationships between colleagues
  - 1.6.2. Sibling relationships
  - 1.6.3. Relationships between friends
  - 1.6.4. Social interactions in play, aggression, and prosocial behavior
  - 1.6.5. Peer power relationships
  - 1.6.6. Factors of social experience
- 1.7. Social Development in Adolescence
  - 1.7.1. Theories of development of social relationships
  - 1.7.2. Self-Concept and Self-Esteem
  - 1.7.3. Family Relationships
  - 1.7.4. Relationships with Peers
- 1.8. Moral in Childhood
  - 1.8.1. Development of Moral Concept
  - 1.8.2. Moral Thinking
  - 1.8.3. Moral Behavior
  - 1.8.4. Values
- .9. Early Promotion of Emotional Development
  - 1.9.1. Factors that Determine Parental Performance
  - 1.9.2. Intervention Models
  - 1.9.3. Parental Educational Styles
- 1.10. Intervention in Social Development
  - 1.10.1. Family Education and Social Competence
  - 1.10.2. Assessment of social competence in children
  - 1.10.3. Development of social competence in children
  - 1.10.4. Prevention of Antisocial Behavior



## Structure and Content | 21 tech

#### Module 2. Coexistence Facing Bullying

- 2.1. School Coexistence as a Main Strategy
  - 2.1.1. Definition of Coexistence
  - 2.1.2. Models on School Coexistence
  - 2.1.3. Development of Basic Skills for Good Coexistence
  - 2.1.4. School Spaces for Coexistence
- 2.2. Coexistence Plan as the main prevention strategy
  - 2.2.1. The Coexistence Plan
  - 2.2.2. Objectives of the Coexistence Plan
  - 2.2.3. Phases of the Coexistence Plan
  - 2.2.4. Actions of the Coexistence Plan
  - 2.2.5. Evaluation of the follow-up of the Coexistence Plan
- 2.3. The discrimination process in bullying
  - 2.3.1. Concept of Discrimination
  - 2.3.2. Types of Discrimination
  - 2.3.3. Causes of Discrimination and How to Detect It
  - 2.3.4. Guidelines for Detecting Situations of Discrimination
- 2.4. Peculiarities of school conflict
  - 2.4.1. The Definition of Conflict
  - 2.4.2. Causes of the Conflict
  - 2.4.3. Characteristics of the Conflict
  - 2.4.4. Types of School Conflict
  - 2.4.5. Forms of Positive Conflict Resolution
- 2.5. Prevention, intervention and search for alternatives
  - 2.5.1. School Conflict Prevention Programs
  - 2.5.2. Negotiation at School
  - 2.5.3. School Mediation
  - 2.5.4. Intervention in Cases Detected

### tech 22 | Structure and Content

- 2.6. The Importance of Families and School in the Bullying
  - 2.6.1. Family-school Relationship
  - 2.6.2. Influence of the Family on School Coexistence
  - 2.6.3. Conflict Between the Family and the Education Center
  - 2.6.4. Action Protocol for School Conflict
  - 2.6.5. Recommendations for Families
- 2.7. Media and technologies as generators of conflict
  - 2.7.1. The Technological Era and its Influence in Social Relationships
  - 2.7.2. Advantages and Disadvantages of ICTs for Coexistence
  - 2.7.3. Influence of ICTs on School Conflict
  - 2.7.4. Cyber Risks in the Student Body
  - 2.7.5. Educational Tools for the Responsible Use of ICTs
- 2.8. Programs used for teacher professional development in the area of school bullying
  - 2.8.1. Principles Guiding Effectiveness
  - 2.8.2. The Student as an Indicator
  - 2.8.3. Program Evaluation and Program Improvement
  - 2.8.4. Use of ICTs to improve coexistence
- 2.9. Adequate teacher professional development in the field of bullying
  - 2.9.1. Premises and Basic Principles of Teacher Professional Development
  - 2.9.2. Elements for achieving excellence
  - 2.9.3. Educational policies for improving teacher professional development
- 2.10. Continuing teacher education on bullying
  - 2.10.1. Continuing Education Concept
  - 2.10.2. The Teacher as an Object of Research
  - 2.10.3. Methodological Approach
  - 2.10.4. Motivations for Carrying Out Continuing Education Activities
  - 2.10.5. Level of Participation in Educational Activities

#### Module 3. Conflict as the basis of bullying

- 3.1. Analysis of the conflict produced in bullying
  - 3.1.1. Conflict in Education
  - 3.1.3. Historical journey
  - 3.1.4. Learning from conflict
- 3.2. Conflict theory applied to school bullying
  - 3.2.1. The Conflict
  - 3.2.2. Data Collection
  - 3.2.3. Perspectives of the conflict
- 3.3. Contextual approach to bullying
  - 3.3.1. What is Context?
  - 3.3.2. Personality and context interaction
- 3.4. Planning the analysis of a bullying situation
  - 3.4.1. Suitability or not of the mediator
  - 3.4.2. Conflict detection plan
- 3.5. Stages of the planning of the intervention in school bullying
  - 3.5.1. Target Population
  - 3.5.2. Use of instruments
  - 3.5.3. Design of data collection
  - 3.5.4. Commissioning
  - 3.5.5. Results and conclusions
- 3.6. Didactic models involved in school bullying
  - 3.6.1. The dyadic conflict
  - 3.6.2. Data on dyadic conflict
- 3.7. School bullying in children in Early Childhood Education
  - 3.7.1. Active Listening
  - 3.7.2. In-depth exploration of the conflict beyond the surface
  - 3.7.3. Reactions of Parties Involved
  - 3.7.4. Experience of emotions

- 3.8. Bullying in primary school children
  - 3.8.1. Active Listening
  - 3.8.2. In-depth exploration of the conflict beyond the surface
  - 3.8.3 Person-Related Flements
  - 3.8.4. Process-Related Elements
  - 3.8.5. Communication-Related Elements
- 3.9. Bullying in adolescents
  - 3.9.1. Active Listening
  - 3.9.2. In-depth exploration of the conflict beyond the surface
  - 3.9.3. Person-Related Elements
  - 3 9 4 Process-Related Flements
  - 3.9.5. Communication-Related Elements
- 3.10. Importance of monitoring and support in school bullying
  - 3.10.1. Following Up
  - 3.10.2. Different resources to support teachers

#### Module 4. School violence: Bullying and Cyberbullying

- 4.1. Definition of bullying
  - 4.1.1. Bullying
  - 4.1.2. Data on the incidence of bullying at the international level
  - 4.1.3. Characteristics of bullying
- 4.2. How to detect bullying
  - 4.2.1. Detection of bullying
  - 4.2.2. Characteristics of some of the profiles involved
  - 4.2.3. How it manifests itself
  - 4.2.4. How to approach the child in this situation
- 4.3. How to prevent bullying
  - 4.3.1. The work of prevention
  - 4.3.2. Bullying prevention activities

- 4.4. How to deal with bullying
  - 4.4.1. Responding to a case of bullying
  - 4.4.2. Responsibilities of parents and educators
  - 4.4.3. How to act in case of bullying
  - 4.4.5. Educational Centers
- 4.5. Definition of cyberbullying
  - 4.5.1. Cyberbullying
  - 4.5.2. Data on the incidence of Cyberbullying at the international level
  - 4.5.3. Characteristics of cyberbullying
- 4.6. How to detect cyberbullying
  - 4.6.1. Detection of cyberbullying
  - 4.6.2. Characteristics of some of the profiles involved
  - 463 How it manifests itself
  - 4.6.4. How to approach the child in this situation
- 4.7. How to prevent cyberbullying
  - 4.7.1. The work of prevention
  - 4.7.2. Cyberbullying prevention activities
- 4.8. How to act in cyberbullying
  - 4.8.1. Responding to a case of bullying
  - 4.8.2. Responsibilities of parents and educators
  - 4.8.3. How to act in case of bullying
  - 4.8.4. Responsibilities of the parents and educators
  - 4.8.5. Educational Centers
- 4.9. Definition of *grooming* 
  - 4.9.1. Grooming
  - 4.9.2. Data on the incidence of Grooming at the international level
  - 4.9.3. Characteristics of grooming
  - 4.9.4. Response to grooming
- 4.10. Definition of stalking
  - 4.10.1. Stalking
  - 4.10.2. Data on the incidence of stalking at the international level
  - 4.10.3. Characteristics of stalking
  - 4.10.4. Response to stalking

## tech 24 | Structure and Content

#### Module 5. The teacher, the school and the counseling service

- 5.1. Observation of behaviors that can constitute bullying
  - 5.1.1. Observation of behaviors in the aggressor
  - 5.1.2. Observation of behaviors in the victim
  - 5.1.3. Observation of behaviors in witnesses
- 5.2. Communication to the director and management team
  - 5.2.1. Coexistence plan
  - 5.2.2. Action Protocol
  - 5.2.3. Activation of the action protocol
- 5.3. Collection and analysis of information
  - 5.3.1. Information Gathering Process
  - 5.3.2. Adoption of emergency measures
  - 5.3.3. First communication to families
- 5.4. Educational Inspection
  - 5.4.1. What is Educational Inspection
  - 5.4.2. Report referred to Educational Inspection
  - 5.4.3. Action taken by the Educational Inspection
- 5.5. Diagnosis with absence of bullying
  - 5.5.1. Educational guidelines on bullying prevention
  - 5.5.2. Educational approach with the classroom
  - 5.5.3. Tools for dealing with at-risk situations

- 5.6. Bullying diagnosis
  - 5.6.1. Procedure for Action
  - 5.6.2. Intervention with the aggressor
  - 5.6.3. Intervention with the victim
  - 5.6.4. Intervention with witnesses
- 5.7. Evaluation guestionnaires
  - 5.7.1. Bullying questionnaires
  - 5.7.2. Cyberbullying questionnaires
  - 5.7.3. Questionnaires to assess peer relationships
  - 5.7.4. Questionnaires to assess mood
- 5.8. Bullying intervention programs
  - 5.8.1. Kiva program
  - 5.8.2. Zero Program
  - 5.8.3. Mybullying Program
  - 5.8.4. AVE Program
- 5.9. Emotional Education
  - 5.9.1. Emotion of sadness
  - 5.9.2. Emotion of joy
  - 5.9.3. Anger emotion
  - 5.9.4. Emotion of fear
  - 5.9.5. Empathy
  - 5.9.6. Psychological treatment in bullying
- 5.10. Consequences of bullying
  - 5.10.1. Psychological effects of bullying
  - 5.10.2. Long-term effects of bullying
  - 5.10.3. Comorbidity in bullying

#### Module 6. Communicative styles in bullying resolution

- 6.1. Communication in bullying situations
  - 6.1.1. Emitter
  - 6.1.2. Receptor
  - 6.1.3. Message
  - 6.1.4. Communication Channels
- 6.2. Styles of Verbal, Non-Verbal and Paraverbal Communication
  - 6.2.1. Verbal Communication
  - 6.2.2. Non-Verbal Communication
  - 6.2.3. Paraverbal Communication
- 6.3. Communicative styles of unequal resolution
  - 6.3.1. Communication Styles
  - 6.3.2. Win/lose
  - 6.3.3. Losing/winning
- 6.4. Adequate and empathic communication
  - 6.4.1. Win/win
  - 6.4.2. Winning and helping the other person to win
- 6.5. Assertive Communication in Bullying
  - 6.5.1. Assertive Communication in Conflicts
  - 6.5.2. Benefits of Assertive Communication
- 6.6. Making appropriate decisions to resolve a bullying situation
  - 6.6.1. Appropriate decision making process
  - 6.6.1. Variables involved in the decision making process
- 6.7. Communication agents involved in school bullying
  - 6.7.1. Communication on the part of the student
  - 6.7.2. Communication on the part of the Professor

- 6.8. Development of non-violent communication for dealing with bullying
  - 6.8.1. Non-Violent Communication
  - 6.8.2. Aggressive states
  - 6.8.3. Aggressiveness indicators
- 6.9. ICTs and preventive communication strategies
  - 6.9.1. The role of technologies in communication
  - 6.9.2. Appropriate forms of communication through ICTs
- 6.10. Active listening as a key in school bullying
  - 6.10.1. Active Listening
  - 6.10.2. Empathic Listening
  - 6.10.3. Signs of active listening

#### Module 7. The group, roles and the resolution of school conflicts

- 7.1. The group at school level
  - 7.1.1. What is a Group?
  - 7.1.2. Characteristics of a Group
  - 7.1.3. Recognition of groups
- 7.2. Group dynamics in school interactions
  - 7.2.1. Group activities
  - 7.2.2. Competencies in group activities
  - 7.2.3. Techniques used in group dynamics
- 7.3. Types of roles involved in school conflicts
  - 7.3.1. Conflict generation
  - 7.3.2 Mediation of the students
  - 7.3.3. The role of the helper of the aggressor and the victim
- 7.4. Strategies for identifying school roles
  - 7.4.1. Techniques to Identify the Different Roles
  - 7.4.2. Indicators for determining roles

## tech 26 | Structure and Content

- 7.5. Differentiation of roles at the individual and group level
  - 7.5.2. The role occupied by an individual
  - 7.5.3. The role attributed to them by peers
  - 7.5.3. The role one wishes to have
- 7.6. The role of the teacher as an agent of change
  - 7.6.1. Activities in which the teacher's role predominates
  - 7.6.2. Activities in which the teacher and students participate
  - 7.6.3. Activities according to the group objective
- 7.7. Education for solving conflicts for bullying
  - 7.7.1. Conflict Solving Strategies
  - 7.7.2. Conflict Resolution Skills
- 7.8. Playful strategies for conflict resolution in school bullying
  - 7.8.1. Use of play in conflict resolution
  - 7.8.2. Role *Playing* in Conflict Resolution
- 7.9. Strategies for dealing with conflicts using humor
  - 791 Sense of Humor
  - 7.9.2. Therapeutic use of humor
  - 7.9.3. The use of humor in bullying
- 7.10. The educating role of the role of the victim of bullying
  - 7.10.1. Meaning of victim
  - 7.10.2. Empathy with the victim
  - 7.10.3. Use of daily abuse in awareness-raising
  - 7.10.4. Use of relevant serious data to work on bullying

#### Module 8. Law as applied to bullying

- 8.1. Legal qualification of the main behaviors of school bullying
  - 8.1.1. Common elements
  - 8.1.2. Legal qualification of bullying
- 8.2. Criminal and civil liability of minors at the international level
  - 8.2.1. Minors
  - 8.2.2. Parents and legal guardians
  - 8.2.3. International legal protection of minors
- 8.3. Legal protection of minors at the international level
  - 8.3.1. Characteristics of the legal protection of minors
  - 8.3.2. Basic concepts of the legal protection of minors
  - 8.3.3. Application of the laws directed towards the protection of minors
- 8.4. Legislative framework for the protection of children at the international level
  - 8.4.1. Legislative response for child protection in educational centers, in the family environment and on the Internet in different countries
  - 8.4.2. Civil liability in school bullying across different countries
  - 8.4.3. Subsidiary liability of schools in different countries
- 8.5. Instruments for schools to deal with bullying
  - 8.5.1. Prevention tools
  - 8.5.2 Instruments for action
- 8.6. Juvenile Justice at the international level
  - 8.6.1. Legal procedure
  - 8.6.2. Legal measures
  - 8.6.3. Phases of the judicial process

## Structure and Content | 27 tech

3.	7.	The	DS\	/cho-	pedac	iodical	report

- 8.7.1. School Report
- 8.7.2. Reasons for appraisal
- 8.7.3. Writing the results
- 8.7.4. Writing the conclusions

#### 8.8. Clinical Report

- 8.8.1. Clinical Report
- 8.8.2. Reason for interview
- 8.8.3. Results and conclusions
- 8.8.4. Intervention proposal

#### 8.9. Expertise of minors

- 8.9.1. The Interview
- 8.9.2. Measuring Tools
- 8.9.3. Report Structure and Content
- 8.9.4. Characteristics in Juvenile Offenders
- 8.9.5. Observation in the Judicial Context

#### 8.10. Expertise of mistreatment

- 8.10.1. The profile of the abuser
- 8.10.2. The profile of the victim
- 8.10.3. The Dynamics of the Abusive Relationship
- 8.10.4. Types of aggression

#### Module 9. Childhood and Adolescent Psychopathology

- 9.1. Neurodevelopment Disorders
  - 9.1.1. What are Neurodevelopmental Disorders?
  - 9.1.2. Disorders Included in the Diagnostic Category of Neurodevelopmental Disorders
  - 9.1.3. Relevant Aspects of Neurodevelopmental Disorders in Childhood and Adolescence
- 9.2. Schizophrenia Spectrum Disorders and Other Psychotic Disorders
  - 9.2.1. What are Schizophrenia Spectrum Disorders and other Psychotic Disorders?
  - 9.2.2. Disorders Included in the Diagnostic Category of Schizophrenia Spectrum Disorders and Other Psychotic Disorders"
  - 9.2.3. Childhood Schizophrenia
- 9.3. Bipolar and Related Disorders
  - 9.3.1. What are Bipolar and Related Disorders?
  - 9.3.2. Disorders Included in the Diagnostic Category of Bipolar and Related Disorders"
  - 9.3.3. Bipolar Disorders in Childhood and Adolescence
- 9.4. Depressive Disorders
  - 9.4.1. Types of depressive disorders
  - 9.4.2. Disorders Included in the Diagnostic Category "Depressive Disorders"
  - 9.4.3. Childhood depressive disorders
- 9.5. Anxiety Disorders
  - 9.5.1. Anxiety Disorders
  - 9.5.2. Types of Anxiety Disorders included in the DSM-V
  - 9.5.3. Relevance of Anxiety Disorders in Childhood and Adolescence

## tech 28 | Structure and Content

- 9.6. Obsessive Compulsive Disorder and Related Disorders
  - 9.6.1. Introduction to Obsessive-Compulsive Disorder and Related Disorders
  - 9.6.2. Disorders Included in the Diagnostic Category of Obsessive-Compulsive Disorder and Related Disorders"
  - 9.6.3. Obsessive-Compulsive Disorder in Childhood and Adolescence
- 9.7. Trauma and Stress-Related Disorders
  - 9.7.1. What are Trauma-Related Disorders and Stressors?
  - 9.7.2. Disorders Included in the Diagnostic Category of "Disorders Related to Trauma and Stressors"
  - 9.7.3. Traumatic Disorders in Childhood and Adolescence
- 9.8. Dissociative Disorders
  - 9.8.1. Characteristics of Dissociative Disorders
  - 9.8.2. Disorders Included in the Diagnostic Category of "Dissociative Disorders"
  - 9.8.3. Dissociative Disorders in Childhood and Adolescence
- 9.9. Somatic Symptom Disorders and Related Disorders
  - 9.9.1. What are Somatic Symptom Disorders and Related Disorders?
  - 9.9.2. Disorders included in the Diagnostic Category of "Somatic Symptom Disorders and Related Disorders"
  - 9.9.3. Somatic symptomatology in childhood and adolescence
- 9.10. Eating and Food Ingestion Disorders
  - 9.10.1. What are Eating and Food Intake Disorders?
  - 9.10.2. Eating and Food Intake Disorders included in the DSM-V
  - 9.10.3. Relevant Data on Eating and Food Intake Disorders in Childhood and Adolescence

#### Module 10. Personality Disorders

- 10.1. Paranoid Personality Disorder
  - 10.1.1. Introduction to Paranoid Personality Disorder
  - 10.1.2. Diagnostic Criteria
  - 10.1.3. Paranoid Personality in Childhood
- 10.2. Schizoid Personality Disorder
  - 10.2.1. Introduction to Schizoid Personality Disorder
  - 10.2.2. Diagnostic Criteria
  - 10.2.3. Schizoid Personality in Childhood and Adolescence
- 10.3. Schizotypal Personality Disorder
  - 10.3.1. Introduction to Schizotypal Personality Disorder
  - 10.3.2. Diagnostic Criteria
  - 10.3.3. Schizotypal Personality in Minors How It Differs from Adult Neuropathology
- 10.4. Borderline Personality Disorder
  - 10.4.1. Introduction to Borderline Personality Disorder
  - 10.4.2. Diagnostic Criteria
  - 10.4.3. Borderline Personality in Childhood and Adolescents
- 10.5. Narcissistic Personality Disorder
  - 10.5.1. Introduction to Narcissistic Personality Disorder
  - 10.5.2. Diagnostic Criteria
  - 10.5.3. Narcissist Personality in Children
- 10.6. Antisocial Personality Disorder
  - 10.6.1. Introduction to Antisocial Personality Disorder
  - 10.6.2. Diagnostic Criteria
  - 10.6.3. Antisocial Personality in Minors
- 10.7. Histrionic Personality Disorder
  - 10.7.1. Introduction to Histrionic Personality Disorder
  - 10.7.2. Diagnostic Criteria
  - 10.7.3. Histrionic Personality in Childhood and Adolescence



## Structure and Content | 29 tech

- 10.8. Avoidant Personality Disorder
  - 10.8.1. Introduction to Avoidant Personality
  - 10.8.2. Diagnostic Criteria
  - 10.8.3. Avoidant Personality and its Relation to Childhood and Adolescence Stage
- 10.9. Dependent Personality Disorder
  - 10.9.1. Introduction to Dependent Personality
  - 10.9.2. Diagnostic Criteria
  - 10.9.3. Avoidant Personality and its Relation to Childhood and Adolescence Stage
  - 10.9.4. Implications of the Dependent Personality in Adulthood
- 10.10. Obsessive Compulsive Personality Disorder
  - 10.10.1. Introduction to the Concept of Obsessions and Compulsions
  - 10.10.2. The concept of Obsessive-Compulsive Personality Disorder and diagnostic criteria
  - 10.10.3. Obsessive-Compulsive Personality in Childhood and Adolescence



Delve into child and adolescent psychopathology with the most innovative didactic material and understand the main existing disorders"



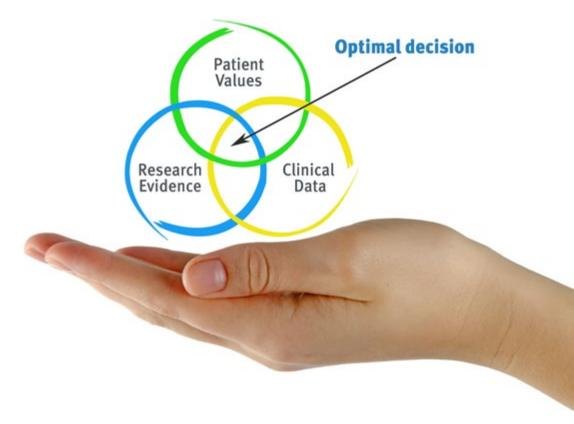


## tech 32 | Methodology

#### At TECH Education School we use the Case Method

In a given situation, what should a professional do? Throughout the program students will be presented with multiple simulated cases based on real situations, where they will have to investigate, establish hypotheses and, finally, resolve the situation. There is an abundance of scientific evidence on the effectiveness of the method.

With TECH, educators can experience a learning methodology that is shaking the foundations of traditional universities around the world.



It is a technique that develops critical skills and prepares educators to make decisions, defend their arguments, and contrast opinions.



Did you know that this method was developed in 1912, at Harvard, for law students? The case method consisted of presenting students with real-life, complex situations for them to make decisions and justify their decisions on how to solve them. In 1924, Harvard adopted it as a standard teaching method"

#### The effectiveness of the method is justified by four fundamental achievements:

- Educators who follow this method not only grasp concepts, but also develop their mental capacity, by evaluating real situations and applying their knowledge.
- 2. The learning process is solidly focused on practical skills that allow educators to better integrate the knowledge into daily practice.
- **3.** Ideas and concepts are understood more efficiently, given that the example situations are based on real-life teaching.
- 4. Students like to feel that the effort they put into their studies is worthwhile. This then translates into a greater interest in learning and more time dedicated to working on the course.



## tech 34 | Methodology

#### Relearning Methodology

At TECH we enhance the case method with the best 100% online teaching methodology available: Relearning.

Our University is the first in the world to combine case studies with a 100% online learning system based on repetition, combining a minimum of 8 different elements in each lesson, which represent a real revolution with respect to simply studying and analyzing cases.

Educators will learn through real cases and by solving complex situations in simulated learning environments. These simulations are developed using state-of-the-art software to facilitate immersive learning.



### Methodology | 35 tech

At the forefront of world teaching, the Relearning method has managed to improve the overall satisfaction levels of professionals who complete their studies, with respect to the quality indicators of the best online university (Columbia University).

With this methodology we have trained more than 85,000 educators with unprecedented success in all specialties. All this in a highly demanding environment, where the students have a strong socio-economic profile and an average age of 43.5 years.

Relearning will allow you to learn with less effort and better performance, involving you more in your specialization, developing a critical mindset, defending arguments, and contrasting opinions: a direct equation to success.

In our program, learning is not a linear process, but rather a spiral (learn, unlearn, forget, and re-learn). Therefore, we combine each of these elements concentrically.

The overall score obtained by our learning system is 8.01, according to the highest international standards.

## tech 36 | Methodology

This program offers the best educational material, prepared with professionals in mind:



#### **Study Material**

All teaching material is produced by the specialist educators who teach the course, specifically for the course, so that the teaching content is really specific and precise.

These contents are then applied to the audiovisual format, to create the TECH online working method. All this, with the latest techniques that offer high quality pieces in each and every one of the materials that are made available to the student.



#### **Educational Techniques and Procedures on Video**

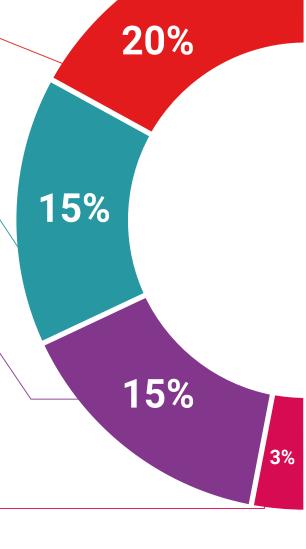
TECH introduces students to the latest techniques, with the latest educational advances, and to the forefront of Education. All this, first-hand, with the maximum rigor, explained and detailed for your assimilation and understanding. And best of all, you can watch them as many times as you want.



#### **Interactive Summaries**

The TECH team presents the contents attractively and dynamically in multimedia lessons that include audio, videos, images, diagrams, and concept maps in order to reinforce knowledge.

This exclusive multimedia content presentation training Exclusive system was awarded by Microsoft as a "European Success Story".





#### **Additional Reading**

Recent articles, consensus documents and international guidelines, among others. In TECH's virtual library, students will have access to everything they need to complete their course.



Effective learning ought to be contextual. Therefore, TECH presents real cases in which the expert will guide students, focusing on and solving the different situations: a clear and direct way to achieve the highest degree of understanding.



#### **Testing & Retesting**

We periodically evaluate and re-evaluate students' knowledge throughout the program, through assessment and self-assessment activities and exercises: so that they can see how they are achieving your goals.



#### Classes

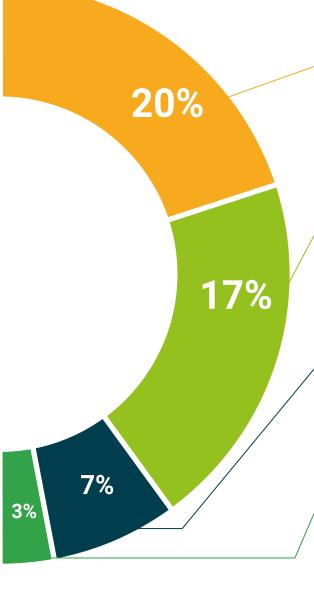
There is scientific evidence suggesting that observing third-party experts can be useful.

Learning from an Expert strengthens knowledge and memory, and generates confidence in future difficult decisions.



#### **Quick Action Guides**

TECH offers the most relevant contents of the course in the form of worksheets or quick action guides. A synthetic, practical, and effective way to help students progress in their learning.







## tech 40 | Certificate

This **Professional Master's Degree in Bullying** contains the most complete and up-todate program on the market.

After the student has passed the assessments, they will receive their corresponding **Postgraduate Certificate** issued by **TECH Technological University** via tracked delivery\*.

The diploma issued by **TECH Technological University** will reflect the qualification obtained in the Postgraduate Certificate, and meets the requirements commonly demanded by labor exchanges, competitive examinations, and professional career evaluation committees.

Title: Professional Master's Degree in Bullying

Official No of hours: 1,500 h.





<sup>\*</sup>Apostille Convention. In the event that the student wishes to have their paper diploma issued with an apostille, TECH EDUCATION will make the necessary arrangements to obtain it, at an additional cost.

technological university **Professional Master's** 

# Professional Master's Degree

## Bullying

- » Modality: online
- » Duration: 12 months
- » Certificate: TECH Technological University
- » Dedication: 16h/week
- » Schedule: at your own pace
- » Exams: online

