



## Postgraduate Diploma Orofacial and Eating Disorders in ASD and ICH

» Modality: online

» Duration: 6 weeks

» Certificate: TECH Technological University

» Dedication: 16h/week

» Schedule: at your own pace

» Exams: online

Website: www.techtitute.com/us/education/postgraduate-diploma/postgraduate-diploma-orofacial-eating-disorders-asd-ich

## Index

> 06 Certificate

> > p. 32





## tech 06 | Introduction

Dysphagia or Atypical Swallowing are some of the most common orofacial pathologies in people suffering from Autism Spectrum Disorder or Infantile Cerebral Palsy. Their condition negatively affects their nutrition, since they are unable to consume certain foods or to digest them properly. For this reason, scientific advances have focused on designing a series of nutritional guidelines to optimize their nutritional processes, which the specialist is obliged to detect in order to ensure their professional updating.

Faced with this situation. TECH has designed this program, which will enable the student to learn about the most recent advances in relation to the management of Orofacial and Feeding Disorders in patients with ASD and ICP. During 6 months of intensive learning, you will delve into the latest Speech Therapy Intervention Techniques that favor the management of orofacial diseases or identify cutting-edge feeding strategies with people suffering from Autism. Likewise, it will establish the most sophisticated texturizing mechanisms to preserve proper nutrition for young people with ICH and Dysphagia.

Because this degree is taught using a 100% online methodology, the specialist can manage his or her own time to obtain a fully effective learning experience. In the same way, didactic content will be available in formats such as readings, explanatory videos or interactive summaries. As a result, you will benefit from an education that is fully adapted to your study preferences and to your personal and professional your study preferences and your personal and professional tasks.

This **Postgraduate Diploma in Orofacial and Eating Disorders in ASD and ICH** contains the most complete and up-to-date educational program on the market. The most important features include:

- The development of practical cases presented by experts and Speech Therapy Neuropsychology
- The graphic, schematic, and practical contents with which they are created, provide scientific and practical information on the disciplines that are essential for professional practice
- Practical exercises where the self-assessment process can be carried out to improve learning
- Its special emphasis on innovative methodologies
- Theoretical lessons, questions to the expert, debate forums on controversial topics, and individual reflection assignments
- Content that is accessible from any fixed or portable device with an Internet connection



This University Expert will enable you to learn about the texturizing techniques that favor the feeding of children with CPI and Dysphagia"



It enjoys a degree whose curriculum is designed by leading specialists in neurological neuro-rehabilitation and vital functions control. and control of vital functions"

The program's teaching staff includes professionals from the field who contribute their work experience to this educational program, as well as renowned specialists from leading societies and prestigious universities.

The multimedia content, developed with the latest educational technology, will provide the professional with situated and contextual learning, i.e., a simulated environment that will provide immersive education programmed to learn in real situations.

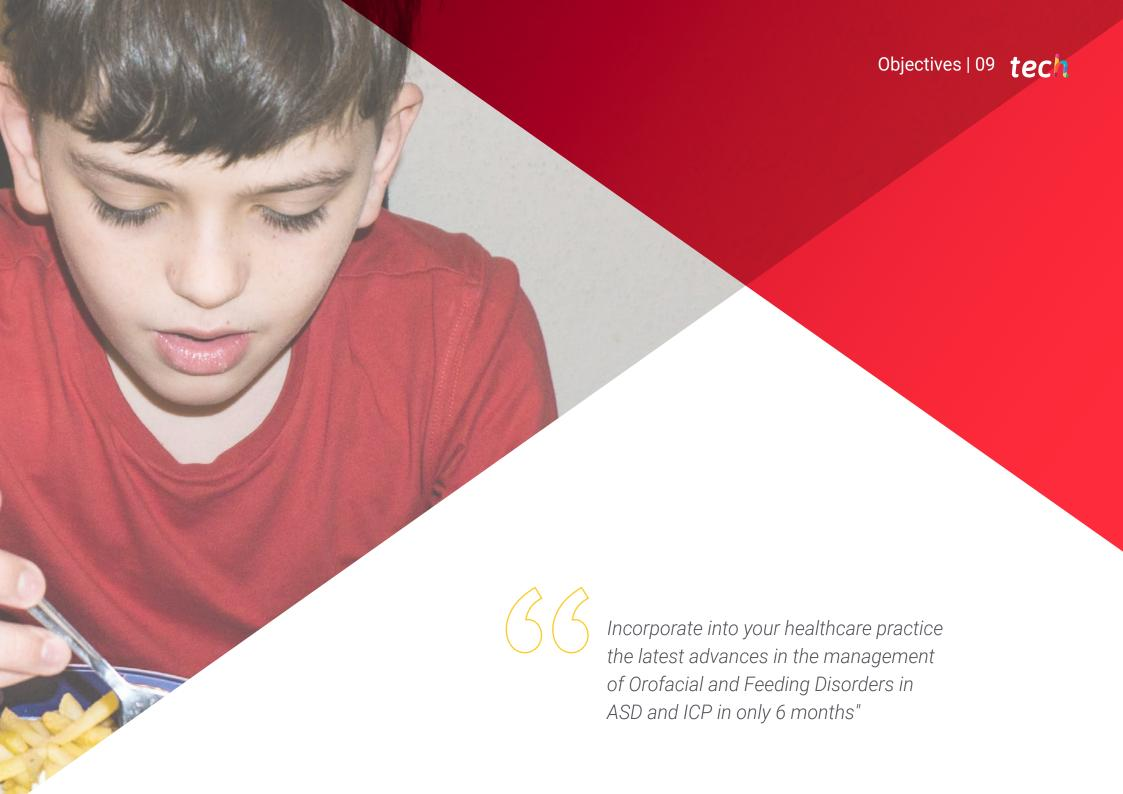
This program is designed around Problem-Based Learning, whereby the professional must try to solve the different professional practice situations that arise during the academic year For this purpose, the students will be assisted by an innovative interactive video system created by renowned and experienced experts.

Enjoy enjoyable and effective learning through the numerous textual and multimedia didactic formats offered by this University Expert.

Throughout this program, you will identify sophisticated Speech Therapy Intervention Techniques that promote the management of orofacial diseases.





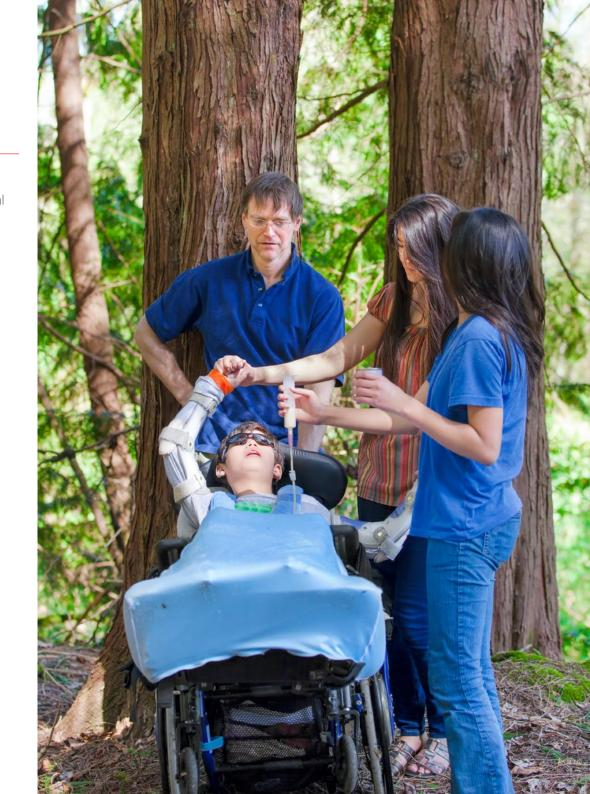


## tech 10 | Objectives



## **General Objectives**

- Develop a broad body of knowledge of the anatomical and functional basis of the central and peripheral nervous system
- Study the anatomy and function of the organs involved in basic functions such as respiration, phonation and swallowing
- Acquire knowledge in both assessment and speech therapy intervention
- Delve into rehabilitation techniques supported by clinical practice
- Develop intervention skills acquired from complementary disciplines such as neuropsychology, physiotherapy and psychology
- Become proficient in the assessment, diagnosis and treatment of neurofunctional and logopedic disorders in specific groups with neurodevelopmental or syndromic disorders
- Know various approaches and intervention programs in neurological and speech therapy neurorehabilitation





### **Specific Objectives**

#### Module 1. Dentistry and Orofacial Disorder

- Know the function of structures involved in breathing, chewing and swallowing
- Recognize dentomaxillary abnormalities
- Relate, complement and coordinate the work between dentistry and speech therapy
- Know orthodontic appliances
- Know and assess the functions of the orofacial system and their interrelationship
- Recognize when swallowing is dysfunctional
- Elaborate orofacial-myofunctional assessment protocols

#### Module 2. Differential Diagnosis of Autism Spectrum Disorder (ASD)

- Know the concept of ASD and how sensory profiles influence diet
- Study potential strategies to deal with difficulties during feeding
- Learn how to develop work programs that enhances feeding La function
- Provide support strategies in terms of understanding the context through visual, tactile and auditory support
- Generate practical tools to be implemented in natural contexts
- Promote the creation of individualized, flexible diet programs based on the interests of autistic children

#### Module 3. Dietary Alteration in Congenital Neurological Disorder

- Develop skills that favor the assessment of orofacial system alterations in congenital neurological disorders
- Favor the quality of life of neurological patients by improving their eating habits
- Broaden knowledge and consolidate the bases of infantile gold motor functioning
- Create programs for new habits and routines directly related to special needs student diets in order to improve their quality of life both at a personal and a social level
- Improve the intake quality in Parent-Child Interaction (PCI), during feeding to offer greater safety and efficiency in each intake



Deepen in the objectives that TECH has outlined for this program and place yourself at the forefront of Speech Therapy Neurorehabilitation and the management of vital functions. vital functions"





## tech 14 | Course Management

### Management



#### Dr. Borrás Sanchís, Salvador

- Psychologist, Teacher and Speech Therapist
- Educational Counselor at Generalitat Valenciana, Consejería de Educación (Valencian Regional Government)
- Abile Education Specialist
- Partner of Avance SL
- Pedagogical Advisor and External Collaborator of Aula Salud (an organization to promote health in the classroom)
- Pedagogical Director in iteNlearning
- Author of "Guía para la reeducación de la deglución atípica y trastornos asociados"
- Pedagogical Director in the Instituto DEIAP (Institute for Comprehensive Development and Psychoeducational Care)
- Degree in Psychology
- Hearing and Speech Teacher
- Diploma in Speech Therapy



#### Ms. Santacruz García, Estefanía

- Social integrator and clinical speech therapist at Uner La Clinic
- Teacher at CEFIRE
- Specialist in Orofacial and Myofunctional Therapy

#### **Professors**

#### Ms. Álvarez Valdés, Paula del Carmen

- Specialist in Diagnosis and Treatment of Early Childhood Care
- Clinical Speech Therapist Specialist in Myofunctional Therapy
- Diploma in Psychodiagnosis and Early Care Treatment
- Direct collaboration in Dental Office
- Graduate in Speech Therapy
- Master's Degree in Special Education and in Foreign Languages from the Pontifical University of Salamanca
- ISEP Master's Degree in Myofunctional Therapy

#### Dr. Carrasco de Larriva, Concha

- Expert in Cognitive Rehabilitation and Clinical Neuropsychology
- Psychologist at PEROCA
- Clinical Neuropsychologist accredited by the General Council of Psychology in Spain
- Assistant Professor of the Department of Psychology at the Catholic University San Antonio of Murcia
- Master's Degree in Clinical Neuropsychology by the Spanish Association of Clinical Cognitive Behavioral Psychology
- Expert in Child and Cognitive Rehabilitation by the Francisco de Vitoria University
- Postgraduate degree in Cognitive Rehabilitation from ISEP
- Degree in Psychology from the University of Granada
- Qualified for the assessment of Autism with the Autism Diagnostic Observation Scale ADOS

## tech 16 | Course Management

#### Ms. Gallego Díaz, Mireia

- Hospital Speech Therapist
- Occupational Therapist
- Speech Therapist Expert in Swallowing Disorders

#### Ms. García Gómez, Andrea Maria

- Speech therapist specialized in Acquired Brain Injury Neurorehabilitation
- Speech therapist at UNER Clinic
- Speech therapist at Integra Brain Injury
- Speech therapist at Ineuro
- Graduate in Speech Therapy
- Master's Degree in Speech Therapy Neurorehabilitation in Acquired Brain Injury

#### Ms. Jiménez Jiménez, Ana

- Clinical Neuropsychologist and Social Worker
- Clinical Neuropsychologist at Integra Cerebral Damage
- Neuropsychologist at UNER Clinic
- Educator of the Social Action Team Murcia in Cáritas Spain.
- Degree in Social Work at the University of Murcia
- Degree in Psychology from the National Distance Education University(UNED)
- Master's Degree in Clinical Neuropsychology from the European University Miguel de Cervantes
- Master's Degree in Management adn Administration from the National University of Distance Education (UNED)

#### Ms. Muñoz Boje, Rocío

- Occupational Therapist Specialist in Neurorehabilitation in the Uner Clinic
- Degree in Occupational Therapy

#### Ms. López Samper, Belén

- · General Health Psychology and Clinical Neuropsychologist
- Psychologist at the Alcaraz Institute
- Psychologist at IDEAT Center
- Neuropsychologist at the UNER Clinic Comprehensive Evaluation and Rehabilitation of Brain Injury
- Specialized in Child and Adult Neurorehabilitation at Centro Integral de Daño Cerebral
- Master's Degree in Special Educational Needs and Early Childhood Care, Developmental and Child Psychology from the International University of Valencia
- Master's Degree from Clinical Neuropsychology by the Spanish Association of Clinical Cognitive Behavioral Psychology(AEPCCC)
- $\bullet\,$  Master's Degree from General Health Psychology from the University of Valencia
- Bachelor in Psychology from the Miguel Hernández University of Elche

#### Ms. Martín Bielsa, Laura

- Director of Multidisciplinary Center Dime Más
- CFP Estill Voice Training
- Degree in Speech Therapy
- Graduate in Teaching
- Dean of the Professional Association of Speech Therapists of Aragon

#### Mr. Santacruz García, José Luis

• Psychologist specializing in Congenital and Acquired Brain Injury

#### Ms. Sanz Pérez, Nekane

- Clinical Speech Therapist specialized in Acquired Cerebral Palsy
- Teacher in Iberocardio for Aspace (Main Confederation and Entity for Cerebral Palsy Care in Spain)

#### Ms. Navarro Marhuenda, Laura

- Neuropsychologist at Kinemas Center
- Specialist in Child and Adult Neurorehabilitation at Centro Integral de Daño Cerebral
- Master's Degree in Speech in Neurorehabilitation and Vital Function Analysis
- Neuropsychologist at INEURO
- Neuropsychologist at Uner La Clinic
- Degree in Psychology from the Miguel Hernández University of Elche
- Master's Degree in Health Psychology from the Miguel Hernández University of Elche
- Master's Degree in Clinical Neuropsychology from the European University Miguel de Cervantes
- Master's Degree in Pediatric Neurology and Neurodevelopment by CEU Cardena Herrera University

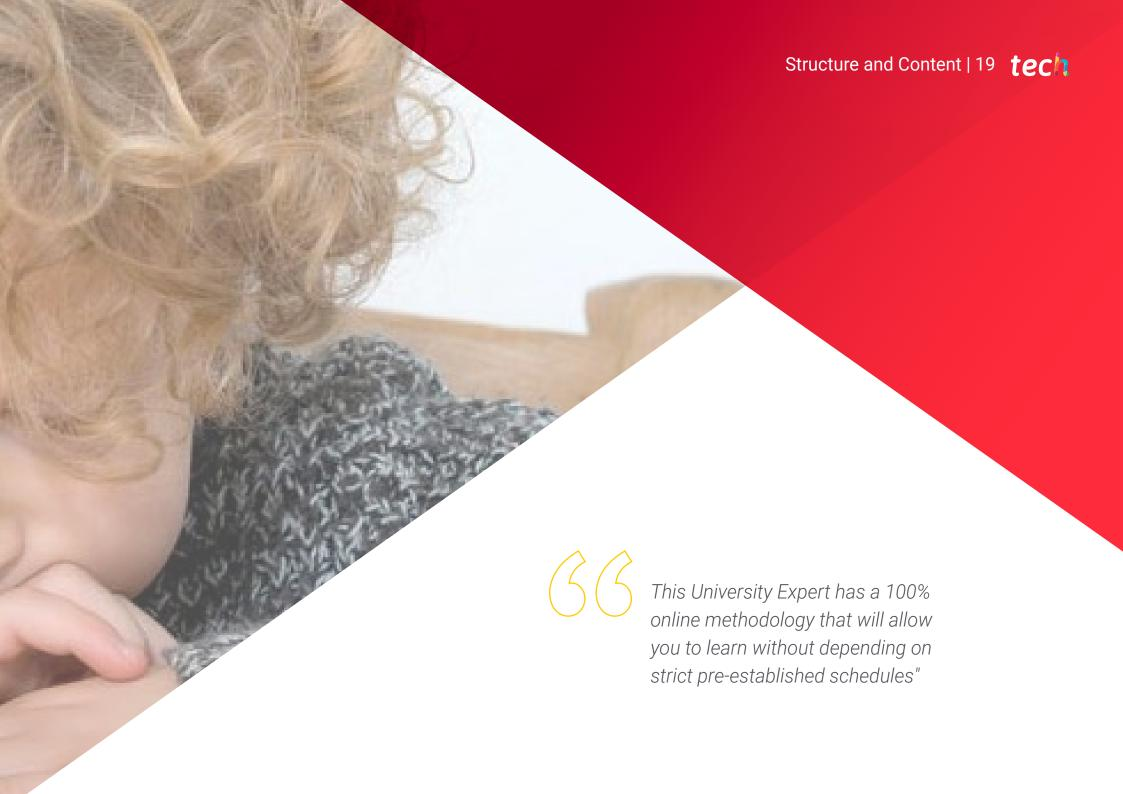
#### Ms. Santacruz García, Raquel

- Specialist in Pedagogy and Nutrition
- Dietician of the Hispanic Ballet Company
- Dancer at the Andalusian Dance Center
- Graduate in Human Nutrition and Dietetics by the Catholic University San Antonio
- Specialist in Dance Pedagogy by the Theatre Institute of Barcelona
- Intermediate Degree in Classical Dance at the Conservatory of Murcia

#### Ms. Selva Cabañero, Pilar

- Nurse Specialist in Obstetric Gynecological Nursing (Midwife)
- Obstetric Gynecological Nursing Teaching Unit, University of Murcia Santa Lucía General University Hospital
- Publication, Ankyloglossia and the Success of Breastfeeding, ISBN13: 978-84-695-5302-2. 2012





## tech 20 | Structure and Content

#### Module 1. Dentistry and Orofacial Disorder

- 1.1. Dentition
  - 1.1.1. Introduction
  - 1.1.2. Tooth Growth and Development
  - 1.1.3. Classification
  - 1.1.4. Primary Dentition
  - 1.1.5. Mixed Dentition
  - 1.1.6. Permanent Dentition
  - 1.1.7. Tooth Formation and Development
- 1.2. Normotypic and Pathological Pattern
  - 1.2.1. Introduction
  - 1.2.2. Apparatus
  - 1.2.3. Dentolabial Deformities
  - 1.2.4. Eruptive Abnormalities
  - 1.2.5. Pathologic Patterns and Congenital Disorders
  - 1.2.6. Clinical Assessment and Examination
  - 1.2.7. Clinical Intervention
  - 1.2.8. Multidisciplinary Perspective
- 1.3. Clinical Examination and Radiographic Analysis
  - 1.3.1. Introduction
  - 1.3.2. Overview
  - 1.3.3. Teleradiography
  - 1.3.4. Ricketts' Circular Analysis
  - 1.3.5. Steiner's Cephalometric Analysis
  - 1.3.6. Bone Radiography
  - 1.3.7. Bibliography
- 1.4. Assessment
  - 1.4.1. Introduction
  - 1.4.2. Orofacial System Functions
  - 1.4.3. Aesthetic/Biofacial Analysis
  - 1.4.4. Anatomical-Functional Assessment
  - 1.4.5. Orofacial System Functions Assessment
  - 1.4.6. Atypical Swallowing
  - 1.4.7. Myofunctional Assessment Protocol
  - 1.4.8. Bibliography

- 1.5. Function and Form
  - 1.5.1. Introduction
  - 1.5.2. Breathing and Swallowing Disorders
  - 1.5.3. Breathing and Swallowing
  - 1.5.4. Bruxism
  - 1.5.5. Joint and Jaw Examination I
  - 1.5.6. Joint and Jaw Examination II
  - 1.5.7. Mandibular Dynamics Study
  - 1.5.8. Bibliography
- 1.6. Speech Therapy Intervention
  - 1.6.1. Introduction
  - 1.6.2. Mouth Breathing
  - 1.6.3. Oral Dysfunction
  - 1.6.4. Speech Therapy Intervention in Oral Breathing
  - 1.6.5. Atypical Swallowing
  - 1.6.6. Speech Therapy Intervention in Atypical Swallowing
  - 1.6.7. Temporomandibular Joint (TMJ)
  - 1.6.8. Speech Therapy Intervention in TMJ
  - 1.6.9. Bibliography
- .7. Occlusion and Malocclusion
  - 1.7.1. Introduction
  - 1.7.2. Temporal Occlusion
  - 1.7.3. Temporal Occlusion Development
  - 1.7.4. Permanent Occlusion
  - 1.7.5. Permanent Occlusion Development
  - 1.7.6. Physiological and Non-Physiological Occlusion
  - 1.7.7. Static and Dynamic Occlusion
  - 1.7.8. Multidisciplinary Treatment
  - 1.7.9. Bibliography

#### 1.8. Main Occlusion Classification

- 1.8.1. Introduction
- 1.8.2. Features
- 1.8.3. Anteroposterior Classification
- 1.8.4. Transversal Syndrome I
- 1.8.5. Transversal Syndrome II
- 1.8.6. Vertical Syndromes
- 1.8.7. Etiopathogenesis of Malocclusions
- 1.8.8. Bibliography

#### 1.9. Dentistry and Speech Therapy

- 1.9.1. Introduction
- 1.9.2. Multidisciplinary Work
- 1.9.3. Extraoral Examination
- 1.9.4. Intraoral Examination
- 1.9.5. Functional Examination
- 1.9.6. Dentistry and Oral Function
- 1.9.7. Bibliography
- 1.9.8. Speech Therapy Intervention in Orofacial Disorder

#### 1.10. Case Studies

- 1.10.1. Introduction
- 1.10.2. Case Study 1
- 1.10.3. Case Study 2
- 1.10.4. Case Study 3
- 1.10.5. Case Study 4
- 1.10.6. Bibliography

## Structure and Content | 21 tech

#### Module 2. Differential Diagnosis of Autism Spectrum Disorder (ASD)

- 2.1. Definition and History of ASD
  - 2.1.1. Breathing
  - 2.1.2. Respiratory Pattern and Classification
  - 2.1.3. Airway Analysis
  - 2.1.4. Chewing
  - 2.1.5. Swallowing
  - 2.1.6. Stomatognathic System Structures Involved in Swallowing
  - 2.1.7. Neurological Structures Involved in Swallowing
  - 2.1.8. Neurological Control of Swallowing
  - 2.1.9. Neurogenic Dysphagia
  - 2.1.10 Relation between Breathing and Swallowing: Importance of Breathing-Swallowing Coordination during Swallowing
- 2.2. Detection and Early Onset Diagnosis of Autism Spectrum Disorder
  - 2.2.1. Unit objectives
  - 2.2.2. Introduction
  - 2.2.3. Features of a TEA
  - 2.2.4. Social Communication and Interaction
  - 2.2.5. Communication Skills
  - 2.2.6. Social Interaction Skills
  - 2.2.7. Behavioral and Thought Flexibility
  - 2.2.8. Sensory processing
  - 2.2.9. Scales and Instruments
  - 2.2.10. Conclusions
  - 2.2.11. BIBLIOGRAPHY
- 2.3. Methodological Principles
  - 2.3.1. Introduction
  - 2.3.2. Basic Methodological Principles
  - 2.3.3. Intervention Techniques
  - 2.3.4. Intervention Support for people with ASD
  - 2.3.5. Teacch working system.

## tech 22 | Structure and Content

- 2.4. General Diet Intervention Guidelines
  - 2.4.1. General Intervention Guidelines
  - 2.4.2. Order of Food Introduction
  - 2.4.3. Recommendations
  - 2.4.4. Conclusions
- 2.5. Dietary Problems in Children with ASD: Single Case Intervention Proposal. Part I
  - 2.5.1. Introduction to the Dietary Problems in Children with Autism
  - 2.5.2. Clinical case qualitative assessment
  - 2.5.3. Example of Structural and Functional Orofacial Assessment
  - 2.5.4. Speech Therapy Intervention Strategies
- 2.6. Dietary Problems in Children with ASD: Single Case Intervention Proposal Part II
  - 2.6.1. Speech Therapy Intervention Program
  - 2.6.2. Enhance the Awareness and Control of Respiratory Functions
  - 2.6.3. Nasal Hygiene
  - 2.6.4. Promote nasal breathing and blowing
  - 2.6.5. Enhancing Olfactory Sensory Response
  - 2.6.6. Dietary Function
  - 2.6.7. Oral Sensitivity
  - 2.6.8. Oral Hygiene
  - 2.6.9. Oral Stimulation
  - 2.6.10 Oral Motor Skills
  - 2.6.11 Oral Stereognosia
  - 2.6.12 Gag Reflex Inhibition
  - 2.6.13 Taste Stimulation
  - 2.6.14 Masticatory Muscle Relaxation
  - 2.6.15 Chewing without Food
  - 2.6.16 Chewing with Food

#### Module 3. Dietary Alteration in Congenital Neurological Disorder

- 3.1. Dietary Alteration in Congenital Neurological Disorder. Part I
  - 3.1.1. Cerebral Palsy and Oropharyngeal Dysphagia
  - 3.1.2. Major feeding-related problems associated with cerebral palsy with cerebral palsy
  - 3.1.3. Abnormalities of Neuromuscular Function
  - 3.1.4. Sensory disturbances
  - 3.1.5. Structural alterations involved in the swallowing process
  - 3.1.6. Behavioral Alterations
  - 3.1.7. Orofacial motor disturbances
- 3.2. Dietary Alteration in Congenital Neurological Disorder. Part II
  - 3.2.1. Disorders Structural of the Oral Cavity
  - 3.2.2. Ogival palate
  - 3.2.3. Malocclusions
  - 3.2.4. Disorders Temporomandibular Joint (TMJ)
  - 3.2.5. Alterations in oral health
  - 3.2.6. Respiratory Problems
  - 3.2.7. No cough reflex or ineffective coughing
  - 3.2.8. Respiratory infections associated with aspiration
  - 3.2.9. Bibliography
- 3.3. Safety and Efficacy Disorders swallowing Main signs present in people with in people with Cerebral Palsy
  - 3.3.1. Alterations in efficiency
  - 3.3.2. Security disturbances
  - 3.3.3. Signs evident at the time of ingestion
  - 3.3.4. Signs not evident at the time of ingestion
  - 3.3.5. Model of action in the presence of swallowing disturbances



## Structure and Content | 23 tech

- 3.4. Human Nutrition and Dietetics
  - 3.4.1. Symptomatology of malnutrition and dehydration
  - 3.4.2. Consequences of malnutrition and dehydration
  - 3.4.3. Diseases Caused by Heat
  - 3.4.4. Malnutrition/malnutrition Screening Scales
  - 3.4.5. Importance of the role of the nutritionist
- 3.5. Feeding in people with Cerebral Palsy and related disorders with high support needs with dysphagia
  - 3.5.1. Importance of interdisciplinary work in the feeding of the person with CP with dysphagia
  - 3.5.2. Types of feeding in people with Cerebral Palsy and disabilities with high support needs
  - 3.5.3. Aspects Adapted Oral feeding
  - 3.5.4. The evolution towards adaptations in food texture and consistency
  - 3.5.5. Texturized Foods
  - 3.5.6. Main differences with respect to Turmix diet
  - 3.5.7. What does the implementation of texturing involve?



Enroll in this degree to obtain the most updated didactic contents in Orofacial Disorders and Feeding in ASD and PD"



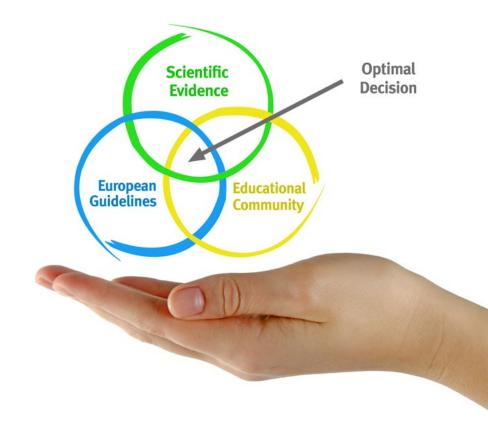


## tech 26 | Methodology

#### At TECH Education School we use the Case Method

In a given situation, what should a professional do? Throughout the program students will be presented with multiple simulated cases based on real situations, where they will have to investigate, establish hypotheses and, finally, resolve the situation. There is an abundance of scientific evidence on the effectiveness of the method.

With TECH, educators can experience a learning methodology that is shaking the foundations of traditional universities around the world.



It is a technique that develops critical skills and prepares educators to make decisions, defend their arguments, and contrast opinions.



Did you know that this method was developed in 1912, at Harvard, for law students? The case method consisted of presenting students with real-life, complex situations for them to make decisions and justify their decisions on how to solve them. In 1924, Harvard adopted it as a standard teaching method"

#### The effectiveness of the method is justified by four fundamental achievements:

- Educators who follow this method not only grasp concepts, but also develop their mental capacity, by evaluating real situations and applying their knowledge.
- 2. The learning process is solidly focused on practical skills that allow educators to better integrate the knowledge into daily practice.
- **3.** Ideas and concepts are understood more efficiently, given that the example situations are based on real-life teaching.
- **4.** Students like to feel that the effort they put into their studies is worthwhile. This then translates into a greater interest in learning and more time dedicated to working on the course.



## tech 28 | Methodology

#### Relearning Methodology

At TECH we enhance the case method with the best 100% online teaching methodology available: Relearning.

Our University is the first in the world to combine case studies with a 100% online learning system based on repetition, combining a minimum of 8 different elements in each lesson, which represent a real revolution with respect to simply studying and analyzing cases.

Educators will learn through real cases and by solving complex situations in simulated learning environments. These simulations are developed using state-of-the-art software to facilitate immersive learning.



## Methodology | 29 tech

At the forefront of world teaching, the Relearning method has managed to improve the overall satisfaction levels of professionals who complete their studies, with respect to the quality indicators of the best online university (Columbia University).

With this methodology we have trained more than 85,000 educators with unprecedented success in all specialties. All this in a highly demanding environment, where the students have a strong socio-economic profile and an average age of 43.5 years.

Relearning will allow you to learn with less effort and better performance, involving you more in your specialization, developing a critical mindset, defending arguments, and contrasting opinions: a direct equation to success.

In our program, learning is not a linear process, but rather a spiral (learn, unlearn, forget, and re-learn). Therefore, we combine each of these elements concentrically.

The overall score obtained by our learning system is 8.01, according to the highest international standards.

## tech 30 | Methodology

This program offers the best educational material, prepared with professionals in mind:



#### **Study Material**

All teaching material is produced by the specialist educators who teach the course, specifically for the course, so that the teaching content is really specific and precise.

These contents are then applied to the audiovisual format, to create the TECH online working method. All this, with the latest techniques that offer high quality pieces in each and every one of the materials that are made available to the student.



#### **Educational Techniques and Procedures on Video**

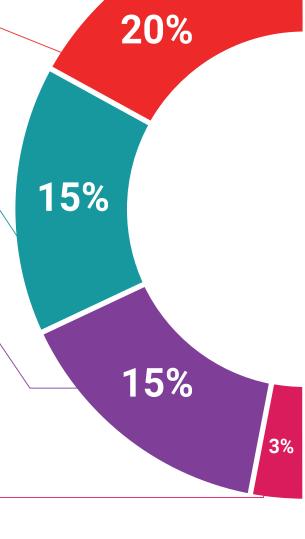
TECH introduces students to the latest techniques, with the latest educational advances, and to the forefront of Education. All this, first-hand, with the maximum rigor, explained and detailed for your assimilation and understanding. And best of all, you can watch them as many times as you want.



#### **Interactive Summaries**

The TECH team presents the contents attractively and dynamically in multimedia lessons that include audio, videos, images, diagrams, and concept maps in order to reinforce knowledge.

This exclusive multimedia content presentation training Exclusive system was awarded by Microsoft as a "European Success Story".





#### **Additional Reading**

Recent articles, consensus documents and international guidelines, among others. In TECH's virtual library, students will have access to everything they need to complete their course.

## **Expert-Led Case Studies and Case Analysis** Effective learning ought to be contextual. Therefore, TECH presents real cases in which the expert will guide students, focusing on and solving the different situations:

#### **Testing & Retesting**

We periodically evaluate and re-evaluate students' knowledge throughout the program, through assessment and self-assessment activities and exercises: so that they can see how they are achieving your goals.

a clear and direct way to achieve the highest degree of understanding.



#### Classes

There is scientific evidence suggesting that observing third-party experts can be useful.

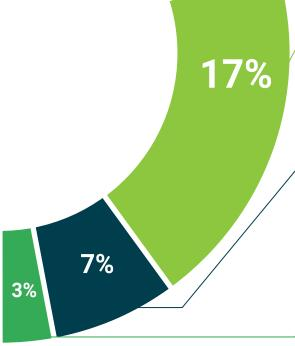
Learning from an Expert strengthens knowledge and memory, and generates confidence in future difficult decisions.



#### **Quick Action Guides**

TECH offers the most relevant contents of the course in the form of worksheets or quick action guides. A synthetic, practical, and effective way to help students progress in their learning.





20%






## tech 34 | Certificate

This **Postgraduate Diploma in Orofacial and Eating Disorders in ASD and ICH** contains the most complete and up-to-date program on the market.

After the student has passed the assessments, they will receive their corresponding **Postgraduate Diploma** issued by **TECH Technological University** via tracked delivery\*.

The diploma issued by **TECH Technological University** will reflect the qualification obtained in the Postgraduate Diploma, and meets the requirements commonly demanded by labor exchanges, competitive examinations, and professional career evaluation committees.

Title: Postgraduate Diploma in Orofacial and Eating Disorders in ASD and ICH Official N° of Hours: **500 h.** 



<sup>\*</sup>Apostille Convention. In the event that the student wishes to have their paper diploma issued with an apostille, TECH EDUCATION will make the necessary arrangements to obtain it, at an additional cost.

technological university

# Postgraduate Diploma Orofacial and Eating Disorders in ASD and ICH

- » Modality: online
- » Duration: 6 weeks
- » Certificate: TECH Technological University
- » Dedication: 16h/week
- » Schedule: at your own pace
- » Exams: online

