



Postgraduate Diploma Music Education in Pre-School Education

- » Modality: online
- » Duration: 6 months
- » Certificate: TECH Technological University
- » Schedule: at your own pace
- » Exams: online

Website: www.techtitute.com/us/education/postgraduate-diploma/postgraduate-diploma-music-education-pre-school-education

Index

 $\begin{array}{c|c} 01 & 02 \\ \hline & \\ \hline \\ 03 & 04 \\ \hline \\ \hline \\ \\ \hline \\ p.12 & \\ \hline \end{array}$





tech 06 | Introduction

This Postgraduate Diploma in Music Education in Pre-School Education aims to provide teachers with theoretical and practical knowledge on aspects related to music studies. A specialization that acquires great importance when it comes to students in the early stages of school, not only for the educational and cultural aspects, but also for the benefits it can have for the physical and psychological development of children.

In fact, in the early stages of education, it is common for children to begin their learning with musical activities, with which they learn to speak, read or write, so that music education, in this period, transcends from music classes to the rest of the lessons. In this context, it is essential that teachers acquire specific skills for the development of their classes.

This program is distinguished by the fact that it can be taken in a 100% online format, adapting to the needs and obligations of students, in an asynchronous and completely self-manageable manner. Students will be able to choose which days, at what time and how much time to dedicate to the study of the contents of the program, always in tune with the abilities and aptitudes dedicated to it.

The order and distribution of the subjects and their units is specially designed to allow each student to choose their own schedule and self-manage their time. For this purpose, you will have at your disposal theoretical materials presented through enriched texts, multimedia presentations, exercises and guided practical activities, motivational videos, master classes and case studies, where you will be able to evoke knowledge in an orderly manner and work on decision making that demonstrates your high-level education within this field of teaching.

A higher-level program aimed at those students who wish to surround themselves with the best and compete to excel in their profession, not only as a personal matter, but also with the main objective of wanting to make a difference in the education of their students.

This **Postgraduate Diploma in Music Education in Pre-School Education** contains the most complete and up-to-date educational program on the market. The most important features include:

- The development of practical cases presented in simulated scenarios by experts in the field of study, where the student will evoke in an orderly manner the knowledge learned and demonstrate the acquisition of the competencies
- The graphic, schematic, and practical contents with which they are created, provide scientific and practical information on the disciplines that are essential for professional practice
- The latest news on the educational task of the pre-school education teacher
- Practical exercises where the students undergo the self-assessment process to improve learning, as well as activities at different skill levels
- Special emphasis on innovative methodologies and teaching research
- Theoretical lessons, questions to the expert, debate forums on controversial topics, and individual reflection assignments
- Content that is accessible from any fixed or portable device with an Internet connection



TECH Technological University provides you with the main educational tools to enable you to develop your work in the field of teaching"



In this comprehensive program, you will find everything you need to acquire a higher professional level and compete with the best"

It includes in its teaching staff, professionals belonging to the field of teacher training, who bring to this education the experience of their work, as well as leading specialists from prestigious societies and universities.

Its multimedia content, developed with the latest educational technology, will allow professionals to learn in a contextual and situated learning environment, i.e., a simulated environment that will provide immersive education programmed to prepare in real situations.

The design of this program focuses on Problem-Based Learning, by means of which teachers must try to solve the different professional practice situations that are presented to them throughout the academic year. For this purpose, they will be assisted by an innovative interactive video system developed by renowned experts in the field of education and career guidance with extensive teaching experience.

The program invites us to learn and grow, to develop as teachers, to learn about educational tools and strategies in relation to the most common needs in our classrooms.

You will have access to the contents from any fixed or portable device with internet connection, even from your cell phone.







tech 10 | Objectives



General Objective

• Develop in teachers the skills necessary to teach music education lessons in the first years of schooling of children



Our goal is to achieve academic excellence and to help you achieve it too"





Module 1. Musical Knowledge and its Teaching

- Use with sufficient skill the musical language so that as a future teacher you can read without difficulty and perform scores appropriate to the school context
- Value and know how to apply the capacity of music for the intellectual and emotional development of children, in particular, and to solve different physical and psychological health problems of people, in general
- Provide culture and sensitivity and help us to better perceive life, our own and that of others, preparing us to discover and discover the beauty and aspire to high human goals
- Know and appreciate the great musical works of different historical contexts, verifying how artistic aesthetics, in general, and musical aesthetics, in particular, have been configured and transformed
- Ensure that students, future teachers, achieve the objectives set for this area by current educational legislation
- Know how to perceive and interpret music in the classroom
- Provide the teacher with teaching methods for the development of musical abilities
- Analyze motivation strategies
- Manage the techniques to use ICT in Music Education
- Grasp the various fundamentals of didactics and their application in Music Education
- Develop musical and instrumental education didactics
- Establish musical strategies in the classroom

Module 2. Music Education and Comprehensive Learning

- Enhance critical thinking through the teaching of the formative value of music
- Guide the future teacher towards the reflection and understanding of the importance of this value as an object of learning
- Study the cardinal points of musical learning and Music Education

Module 3. Instrumental and Vocal Education

- Expand the theoretical and conceptual knowledge of the future teacher on different aspects related to musical instruments and singing
- Study its educational application to provide the teacher with methodological tools with which to develop instrumental and vocal learning in the classroom

Module 4. Rhythmic and Movement Practice

- Prepare future teachers to have a theoretical and practical vision of rhythmic learning and movement
- Provide teachers with resources to enable them to teach rhythmic practice and experience it in an integrated way
- Relate movement and rhythm to the different aspects of education, understanding them as a link between verbal and body language
- Analyze the expression of ideas and feelings through movement and artistic representations, including dance





tech 14 | Structure and Content

Module 1. Musical Knowledge and its Teaching

- 1.1. The Message of Music
 - 1.1.1. How We Perceive Music
 - 1.1.2. Elements that Make Up Music: Sound
 - 1.1.3. Elements of Musical Language
 - 1.1.4. Musical Texture
 - 1.1.5. Agents Involved in the Musical Process
 - 1.1.6. Musical Sources or Supports
 - 1.1.7. Music and Cinema
- 1.2. Musical Language for Teachers: Rhythm, Melody, Harmony and Form
 - 1.2.1. Rhythm and its Writing
 - 1.2.2. Melody and its Writing
 - 1.2.3. Harmony and its Writing
 - 124 Musical Forms
- 1.3. The Voice and other Musical Instruments
 - 1.3.1. The Body as an Instrument
 - 1.3.2. The Voice as an Instrument
 - 1.3.3. Singing as an Educational-Musical Process
 - 1.3.4. Choral Singing
 - 1.3.5. Traditional and Modern Classification of Musical Instruments
 - 1.3.6. Popular and Self-Built Instruments
 - 1.3.7. Initiation to School Instruments
 - 1.3.8. Most Common Instrumental Groupings
- 1.4. Music in the Ancient Civilizations and in the Middle Ages
 - 1.4.1. Music in the Ancient Civilizations of Greece and Rome
 - 1.4.2. The Middle Ages: A Historical, Artistic and Cultural Overview
 - 1.4.3. Music in the Middle Ages
 - 1.4.4. Music in the Middle Ages in Spain
- 1.5. Humanism in Music and the Theory of the Affects
 - 1.5.1. Humanism and the Renaissance
 - 1.5.2. Barogue Period and the Theory of the Affects
- 1.6. Objective Music vs. Subjective Music
 - 1.6.1. Objective Music: Classicism
 - 1.6.2. Subjective Music: Romantic Era

- 1.7. Musical Impressionism and 20th Century
 - 1.7.1. Musical Impressionism
 - 1.7.2. The 20th Century: The Avant-Garde
- 1.8. Interculturality and Music
 - 1.8.1. Music as a Cultural Expression of the Peoples
 - 1.8.2. Folklore Music
 - 1.8.3. Ethnic Music
- 1.9. School Music Education
 - 1.9.1. Justification of School Music Education
 - 1.9.2. History and Musical Pedagogical Currents Today

Module 2. Music Education and Comprehensive Learning

- 2.1. Music Education for the Integral Development of the Person
 - 2.1.1. Introduction and Objectives
 - 2.1.2. The Formative Value of Music
 - 2.1.3. Music as the Backbone of Learning
 - 2.1.4. Music for Multicultural and Intercultural Education
 - 2.1.5. Drawing Conclusions
 - 2.1.6. Bibliographical References
- 2.2. Integral Listening
 - 2.2.1. Introduction and Objectives
 - 2.2.2. The Pedagogical-Musical Methodologies from a Listening Perspective
 - 2.2.3. Listening as a Transversal Element
 - 2.2.4. Music Listening and its Interdisciplinary Nature
 - 2.2.5. Drawing Conclusions
 - 2.2.6. Bibliographical References
- 2.3. Musical Interpretation and its Interdisciplinarity
 - 2.3.1. Introduction and Objectives
 - 2.3.2. The Pedagogical-Musical Methodologies from a Musical Interpretation Perspective
 - 2.3.3. Vocal Education and its Interdisciplinary Nature
 - 2.3.4. Instrumental Education and its Interdisciplinary Nature
 - 2.3.5. Drawing Conclusions
 - 2.3.6. Bibliographical References

Structure and Content | 15 tech

- 2.4. Movement and Dance as Interdisciplinary Elements
 - 2.4.1. Introduction and Objectives
 - 2.4.2. Pedagogical-Musical Methodologies based on Movement and Dance
 - 2.4.3. Dance in Education
 - 2.4.4. Dance and its Interdisciplinary Nature
 - 2.4.5. Drawing Conclusions
 - 2.4.6. Bibliographical References
- 2.5. Musical Creativity and its Interdisciplinarity
 - 2.5.1. Introduction and Objectives
 - 2.5.2. The Pedagogical-Musical Methodologies from a Creativity Perspective
 - 2.5.3. Musical Creation for Creativity Development
 - 2.5.4. Musical Improvisation and its Interdisciplinarity
 - 2.5.5. Drawing Conclusions
 - 2.5.6. Bibliographical References
- 2.6. Music Education and its Relationship to Competency Development
 - 2.6.1. Introduction and Objectives
 - 2.6.2. Personal and Teaching Skills in Music Education
 - 2.6.3. Musical Skills in Education
 - 2.6.4. Key Skills and their Integration in Music Education
 - 2.6.5. Drawing Conclusions
 - 2.6.6. Bibliographical References
- 2.7. Music Education and its Relationship to Human Values
 - 2.7.1. Introduction and Objectives
 - 2.7.2. Using Music for Equality and Inclusion
 - 2.7.3. Using Music for Communication and Coexistence
 - 2.7.4. Using Music for Peace, Non-Violence and Conflict Resolution
 - 2.7.5. Drawing Conclusions
 - 2.7.6. Bibliographical References
- 2.8. Music Education and its Relationship with Social Inclusion
 - 2.8.1. Introduction and Objectives
 - 2.8.2. Using Music for Social Inclusion
 - 2.8.3. Socio-Educational Music Projects: Historical Examples
 - 2.8.4. Socio-Educational Music Projects: International Overview
 - 2.8.5. Drawing Conclusions
 - 2.8.6. Bibliographical References

- 2.9. Music Education and its Relationship with Therapy
 - 2.9.1. Introduction and Objectives
 - 2.9.2. Why is Music Therapeutic?
 - 2.9.3. Music Therapy Application Frameworks
 - 2.9.4. Music Education and Children with Specific Educational Support Needs
 - 2.9.5. Drawing Conclusions
 - 2.9.6. Bibliographical References
- 2.10. Music Teachers
 - 2.10.1. Music Teacher Characteristics
 - 2.10.2. Musical Activities in the Pre-School Education Classroom

Module 3. Instrumental and Vocal Education

- 3.1. Musical Instrument Approach
 - 3.1.1. Sound Qualities
 - 3.1.2. Musical Instruments: Introduction to Organology
 - 3.1.3. Instrumental Ensembles
- 3.2. Singing Knowledge and Vocal Education Techniques
 - 3.2.1. Basic Singing Principles
 - 3.2.2. Types of Singing Voice
 - 3.2.3. Choirs
- 3.3. Instrumental Practice in Primary Education
 - 3.3.1. Educational Objectives and Methodological Aspects of Instrumental Education
 - 3.3.2. Natural or Body Instruments
 - 3.3.3. Small Percussion Instruments
 - 3.3.4. Instruments with Keys
 - 3.3.5. Recorder
 - 3.3.6. Other Instruments
- 3.4. Musical Instrument Workshops
 - 3.4.1. Educational Objectives
 - 3.4.2. Building Instruments
- 3.5. Singing in the Classroom and Choral Groups
 - 3.5.1. Educational Objectives of Singing
 - 3.5.2. Teaching Singing in Primary Education
 - 3.5.3. Choral Groups

tech 16 | Structure and Content

- 3.6. Instrumental and Vocal Ensemble (I)
 - 3.6.1. Melody Creation
 - 3.6.2. Melody Harmonization
- 3.7. Instrumental and Vocal Ensemble (II)
 - 3.7.1. Orchestration
 - 3.7.2. Orchestra Conductors
- 3.8. Instrumental and Vocal Improvisation
 - 3.8.1. Introduction to Musical Improvisation
 - 3.8.2. Educating in Improvisation Practice
 - 3.8.3. Musical Graphics
- 3.9. Sound Art in the Classroom
 - 3.9.1. Brief History of Sound as an Art
 - 3.9.2. Musical Methodologies around Sound Sensitization
- 3.10. Experiencing Sound Art in the Classroom
 - 3.10.1. Current Examples related to Education Through Sound
 - 3.10.2. Practical Examples

Module 4. Rhythmic and Movement Practice

- 4.1. Rhythm and Movement
 - 4.1.1. How to Study this Unit?
 - 4.1.2. Rhythm and Movement in Music Education
 - 4.1.3. Treatment of Rhythm and Movement in Pre-School Education
 - 4.1.4. Treatment of Rhythm and Movement in Primary Education
 - 4.1.5. Importance of Rhythmic Education for the Global Development of the Personality
 - 4.1.6. The Possibilities of Music as a Resource for Corporal Expression
- 4.2. The Musical Rhythm as an Element of the Rhythmic Formation
 - 4.2.1. How to Study this Unit?
 - 4.2.2. Notion of Musical Rhythm
 - 4.2.3. Elements of Rhythm: Pulse, Accentuation and Time Divisions
 - 4.2.4. Free, Rhythmic and Metrical Rhythm
 - 4.2.5. Practical Proposals
 - 4.2.6. The Polyrhythm and its Teaching Application



Structure and Content | 17 tech

- 4.3. Rhythm and its Relation to Language
 - 4.3.1. How to Study this Unit?
 - 4.3.2. Prosody and Music
 - 4.3.3. The Use of Language for Teaching Rhythm
 - 4.3.4. Practical Proposals
- 4.4. Rhythmic
 - 4.4.1. How to Study this Unit?
 - 4.4.2. Rhythmics: Origins, Purposes and Evolution
 - 4.4.3. Basic Principles of Rhythmic Teaching
 - 4.4.4. Fundamental Elements of Dalcrozian Rhythmics
 - 4.4.5. Practical Proposals
- 4.5. Rhythmic Elements: Space
 - 4.5.1. How to Study this Unit?
 - 4.5.2. The Body in Space
 - 4.5.3. Directions
 - 4.5.4. Levels
 - 4.5.5. Trajectories and Focus
 - 4.5.6. Formations
 - 4.5.7. Practical Proposals
- 4.6. Rhythmic Elements: Time
 - 4.6.1. How to Study this Unit?
 - 4.6.2. Principles of Rhythm: Movement and Order
 - 4.6.3. Agologic, Dynamic and Plastic
 - 4.6.4. Practical Proposals
- 4.7. Rhythmic Elements: Body
 - 4.7.1. How to Study this Unit?
 - 4.7.2. Body Scheme
 - 4.7.3. Tonic Regulation
 - 4.7.4. Postural Adjustment
 - 4.7.5. Balance and Body Alignment
 - 4.7.6. Laterality

- 4.7.7. Relaxation
- 4.7.8. Breathing
- 4.7.9. Motor Coordination
- 4.7.10. Practical Proposals
- 4.7.11. Songs and Motor Games
- 4.8. Rhythm Work at School
 - 4.8.1. How to Study this Unit?
 - 4.8.2. Teaching Applications of the Rhythm
 - 4.8.3. Methodology of Rhythm Activities
 - 4.8.4. Assessment of Rhythm Activities
- 4.9. Dance as an Expression of Movement
 - 4.9.1. How to Study this Unit?
 - 4.9.2. Definition of Dance
 - 4.9.3. Elements of Dance
 - 4.9.4. Dance Forms
 - 4.9.5. Repertoire of Dances
- 4.10. The Work of Dance in the School
 - 4.10.1. How to Study this Unit?
 - 4.10.2. Elaboration of Dances in the School Environment
 - 4.10.3. Methodology of Dance Activities
 - 4.10.4. Teaching Applications of Dance
 - 4.10.5. Assessment of Dance Activities



This program is the key to advancing your professional career, don't let this opportunity pass you by"



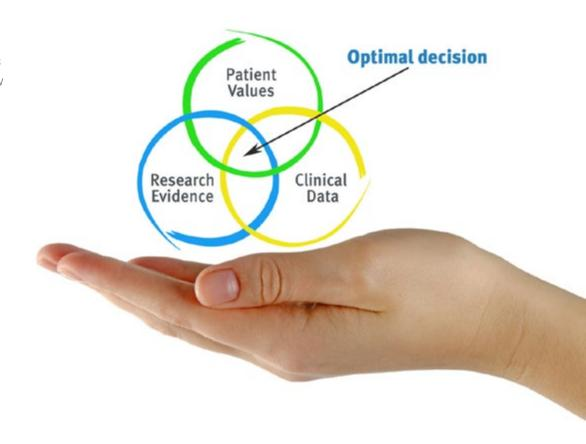


tech 20 | Methodology

At TECH Education School we use the Case Method

In a given situation, what should a professional do? Throughout the program students will be presented with multiple simulated cases based on real situations, where they w have to investigate, establish hypotheses and, finally, resolve the situation. There is an abundance of scientific evidence on the effectiveness of the method.

With TECH, educators can experience a learning methodology that is shaking the foundations of traditional universities around the world.



It is a technique that develops critical skills and prepares educators to make decisions, defend their arguments, and contrast opinions.



Did you know that this method was developed in 1912, at Harvard, for law students? The case method consisted of presenting students with real-life, complex situations for them to make decisions and justify their decisions on how to solve them. In 1924, Harvard adopted it as a standard teaching method"

The effectiveness of the method is justified by four fundamental achievements:

- Educators who follow this method not only grasp concepts, but also develop their mental capacity, by evaluating real situations and applying their knowledge.
- 2. The learning process is solidly focused on practical skills that allow educators to better integrate the knowledge into daily practice.
- **3.** Ideas and concepts are understood more efficiently, given that the example situations are based on real-life teaching.
- **4.** Students like to feel that the effort they put into their studies is worthwhile. This then translates into a greater interest in learning and more time dedicated to working on the course.



tech 22 | Methodology

Relearning Methodology

At TECH we enhance the case method with the best 100% online teaching methodology available: Relearning.

Our University is the first in the world to combine case studies with a 100% online learning system based on repetition, combining a minimum of 8 different elements in each lesson, which represent a real revolution with respect to simply studying and analyzing cases.

Educators will learn through real cases and by solving complex situations in simulated learning environments. These simulations are developed using state-of-the-art software to facilitate immersive learning.



Methodology | 23 tech

At the forefront of world teaching, the Relearning method has managed to improve the overall satisfaction levels of professionals who complete their studies, with respect to the quality indicators of the best online university (Columbia University).

With this methodology we have trained more than 85,000 educators with unprecedented success in all specialties. All this in a highly demanding environment, where the students have a strong socio-economic profile and an average age of 43.5 years.

Relearning will allow you to learn with less effort and better performance, involving you more in your specialization, developing a critical mindset, defending arguments, and contrasting opinions: a direct equation to success.

In our program, learning is not a linear process, but rather a spiral (learn, unlearn, forget, and re-learn). Therefore, we combine each of these elements concentrically.

The overall score obtained by our learning system is 8.01, according to the highest international standards.

tech 24 | Methodology

This program offers the best educational material, prepared with professionals in mind:



Study Material

All teaching material is produced by the specialist educators who teach the course, specifically for the course, so that the teaching content is really specific and precise.

These contents are then applied to the audiovisual format, to create the TECH online working method. All this, with the latest techniques that offer high quality pieces in each and every one of the materials that are made available to the student.



Educational Techniques and Procedures on Video

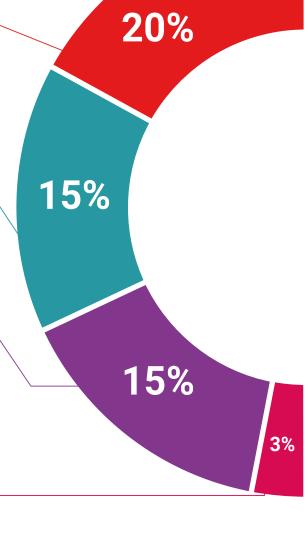
TECH introduces students to the latest techniques, with the latest educational advances, and to the forefront of Education. All this, first-hand, with the maximum rigor, explained and detailed for your assimilation and understanding. And best of all, you can watch them as many times as you want.



Interactive Summaries

The TECH team presents the contents attractively and dynamically in multimedia lessons that include audio, videos, images, diagrams, and concept maps in order to reinforce knowledge.

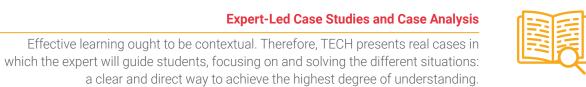
This exclusive multimedia content presentation training Exclusive system was awarded by Microsoft as a "European Success Story".





Additional Reading

Recent articles, consensus documents and international guidelines, among others. In TECH's virtual library, students will have access to everything they need to complete their course.



a cical and direct way to define the highest degree of anderstanding.

\bigcirc

Testing & Retesting

We periodically evaluate and re-evaluate students' knowledge throughout the program, through assessment and self-assessment activities and exercises: so that they can see how they are achieving your goals.



There is scientific evidence suggesting that observing third-party experts can be useful.

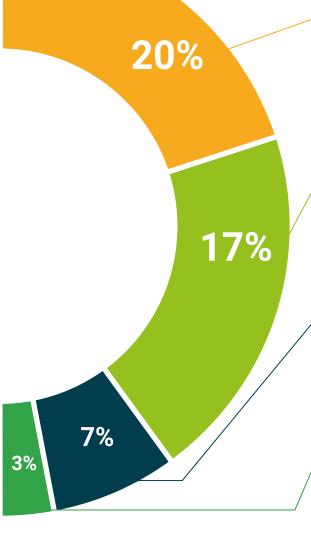
Learning from an Expert strengthens knowledge and memory, and generates confidence in future difficult decisions.



Quick Action Guides

TECH offers the most relevant contents of the course in the form of worksheets or quick action guides. A synthetic, practical, and effective way to help students progress in their learning.









tech 28 | Certificate

This **Postgraduate Diploma in Music Education in Pre-School Education** contains the most complete and up-to-date program on the market.

After the student has passed the assessments, they will receive their corresponding **Postgraduate Diploma** issued by **TECH Technological University** via tracked delivery*.

The diploma issued by **TECH Technological University** will reflect the qualification obtained in the Postgraduate Diploma, and meets the requirements commonly demanded by labor exchanges, competitive examinations, and professional career evaluation committees.

Title: Postgraduate Diploma in Music Education in Pre-School Education
Official N° of Hours: **600 h**.



^{*}Apostille Convention. In the event that the student wishes to have their paper diploma issued with an apostille, TECH EDUCATION will make the necessary arrangements to obtain it, at an additional cost.

technological university Postgraduate Diploma



Music Education in **Pre-School Education**

- » Modality: online
- » Duration: 6 months
- » Certificate: TECH Technological University
- » Schedule: at your own pace
- » Exams: online

