



# Postgraduate Certificate Dentistry and Orofacial Disorder

» Modality: online

» Duration: 6 weeks

» Certificate: TECH Technological University

» Dedication: 16h/week

» Schedule: at your own pace

» Exams: online

Website: www.techtitute.com/us/education/postgraduate-certificate/dentistry-orofacial-disorder

## Index

 $\begin{array}{c|c} \textbf{Introduction} & \textbf{Objectives} \\ \hline \textbf{03} & \textbf{04} & \textbf{05} \\ \hline \textbf{Course Management} & \textbf{Structure and Content} & \textbf{Methodology} \\ \hline \end{tabular}$ 

06 Certificate

p. 32





## tech 06 | Introduction

The difficulties presented by students with Orofacial Disorders, in some cases, transcend the intervention capacity of the professional in the educational sector and require more specialized knowledge in terms of dental intervention. In this sense, detecting the patient's needs is an important multidisciplinary task.

In order to obtain this comprehensive and complete answer, TECH has developed this academic program that brings together the most updated and relevant topics in Dentistry and Orofacial Disorders to be studied 100% online from any device with internet connection.

The course will delve into the formation and dental development of the child, the equipment to diagnose dentolabial dysfunctions or deformities. Also, more specific diagnostic imaging techniques such as panoramic, Teleradiography, Ricketts circular analysis or Steiner cephalometry, among others, will be discussed.

Occlusion and malocclusion, among other aspects, will be studied practically through multiple examples and real cases presented by the experienced teachers involved in this course. A unique educational proposal that will allow the professional to stand out in his sector, studying in a comfortable and agile way in only 6 weeks to obtain the specific degree in Dentistry and Orofacial Disorder.

This **Postgraduate Certificate in Dentistry and Orofacial Disorder** contains the most complete and up-to-date educational program on the market. Its most notable features are:

- The development of practical cases presented by experts in NSpeech Neurorehabilitation and Orofacial Therapy
- The graphic, schematic, and practical content with which they are created, provides scientific and practical information on the disciplines that are essential for professional practice
- Practical exercises where self-assessment can be used to improve learning
- Its special emphasis on innovative methodologies
- Theoretical lessons, questions to the expert, debate forums on controversial topics, and individual reflection assignments
- Content that is accessible from any fixed or portable device with an Internet connection



You will develop a multidisciplinary treatment through the knowledge of the Etiopathogenesis of malocclusions"

This 100% onling you to continue

This 100% online diploma will allow you to continue with your daily activities without any inconvenience while evolving your knowledge"

The program's teaching staff includes professionals from the sector who contribute their work experience to this educational program, as well as renowned specialists from leading societies and prestigious universities.

Its multimedia content, developed with the latest educational technology, will allow the professional a situated and contextual learning, that is, a simulated environment that will provide an immersive training programmed to train in real situations.

The design of this program focuses on Problem-Based Learning, in which the professional will have to try to solve the different professional practice situations that will arise throughout the academic course. This will be done with the help of an innovative system of interactive videos made by renowned experts.

By studying this program you will be able to perform accurate evaluations of the functions of the orofacial system and their interrelationship.

You will recognize dentomaxillary anomalies and the development of permanent occlusion.






## tech 10 | Objectives



## **General Objectives**

- Develop a broad body of knowledge of the anatomical and functional basis of the central and peripheral nervous system
- Study the anatomy and function of the organs involved in basic functions such as respiration, phonation and swallowing
- Acquire knowledge in both assessment and speech therapy intervention
- Delve into rehabilitation techniques supported by clinical practice
- Develop intervention skills acquired from complementary disciplines such as neuropsychology, physiotherapy and psychology
- Become proficient in the assessment, diagnosis and treatment of neurofunctional and logopedic disorders in specific groups with neurodevelopmental or syndromic disorders
- Know various approaches and intervention programs in neurological and speech therapy neurorehabilitation







## **Specific Objectives**

- Know the function of structures involved in breathing, chewing and swallowing
- Recognize dentomaxillary abnormalities
- Relate, complement and coordinate the work between dentistry and speech therapy
- Know orthodontic appliances
- Know and assess the functions of the orofacial system and their interrelationship
- Recognize when swallowing is dysfunctional
- Elaborate orofacial-myofunctional assessment protocols



Implement new collaborative work strategies within the educational environment, in the most complex situations of Orofacial Disorder"







## tech 14 | Course Management

## Management



## Ms. Santacruz García, Estefanía

- Social integrator and clinical speech therapist at Uner La Clinic
- Teacher at CEFIRE
- Specialist in Orofacial and Myofunctional Therapy



#### Mr. Borrás Sanchis, Salvador

- Psychologist, Teacher and Speech Therapist
- Educational Counselor at Generalitat Valenciana, Consejería de Educación (Valencian Regional Government)
- Abile Education Specialist
- Avance SL Partner
- Pedagogical Advisor and External Collaborator of Aula Salud (an organization to promote health in the classroom)
- Pedagogical Director in iteNlearning
- Author of "Guide for the Reeducation of Atypical Swallowing and Associated Disorders"
- Pedagogical Director in the Instituto DEIAP (Institute for Comprehensive Development and Psychoeducational Care)
- Degree in Psychology
- Hearing and Speech Teacher
- Diploma in Speech Therapy

## tech 16 | Course Management

#### **Professors**

#### Ms. Álvarez Valdés, Paula del Carmen

- Clinical Speech Therapist Specialist in Myofunctional Therapy
- Clinical Speech Therapist Specialist in Myofunctional Therapy
- Diploma in Psychodiagnosis and Early Care Treatment
- Direct collaboration in Dental Office
- Master's Degree in Special Education and in Foreign Languages from the Pontifical University of Salamanca
- ISEP Master's Degree in Myofunctional Therapy

#### Dr. Carrasco de Larriva, Concha

- Psychologist at PEROCA
- Clinical Neuropsychologist accredited by the General Council of Psychology in Spain
- Assistant Professor of the Department of Psychology at the Catholic University San Antonio of Murcia
- Degree in Psychology from the University of Granada
- Master's Degree in Clinical Neuropsychology by the Spanish Association of Clinical Cognitive Behavioral Psychology
- Postgraduate degree in Cognitive Rehabilitation from ISEP
- Expert in Child and Cognitive Rehabilitation by the Francisco e Vitoria University
- Qualified for the assessment of Autism with the Autism Diagnostic Observation Scale ADOS.

#### Ms. Gallego Díaz, Mireia

- Hospital Speech Therapist
- Occupational Therapist
- Speech Therapist Expert in Swallowing Disorders

#### Ms. García Gómez, Andrea Maria

- Speech therapist specialized in Acquired Brain Injury Neurorehabilitation
- Speech therapist at UNER Clinic
- Speech therapist at Integra Brain Injury
- Speech therapist at Ineuro
- Graduate in Speech Therapy
- Master's Degree in Speech Therapy Neurorehabilitation in Acquired Brain Injury

#### Ms. Jiménez Jiménez, Ana

- Clinical Neuropsychologist and Social Worker
- Clinical Neuropsychologist at Integra Cerebral Damage
- Neuropsychologist at UNER Clinic
- Educator of the Social Action Team Murcia in Cáritas Spain
- Degree in Social Work at the University of Murcia
- Degree in Psychology from UNED
- Master's Degree in Clinical Neuropsychology from the European University Miguel de Cervantes
- Master's Degree in General Health Psychology by UNED



## Course Management | 17 tech

#### Ms. López Samper, Belén

- General Health Psychology and Clinical Neuropsychologist
- Psychologist. Alcaraz Institute
- Psychologist. IDEAT Center
- Neuropsychologist Clínica UNER Assessment and Integral Rehabilitation of Brain Injury
- Specialized in Child and Adult Neurorehabilitation at the Integral Center for Brain Injury
- Master's Degree in Special Educational Needs and Early Care, Developmental and Child Psychology. International University of Valencia
- Master's Degree in Clinical Neuropsychology, Neuropsychology. AEPCCC
- Master's Degree in General Health Psychology. International University of Valencia
- Degree in Psychology. Miguel Hernández University of Elche

#### Ms. Martín Bielsa, Laura

- Speech Therapist Expert in Speech Pathology, Child Development and Early Childhood Attention
- Diploma in Teaching and Dean of the Professional Association of Speech Therapists of Aragon
- Director of the Master's Degree in Vocal Therapy, Cardenal Herrera University

## tech 18 | Course Management

#### Ms. Navarro Marhuenda, Laura

- Neuropsychologist at Kinemas
- Specialist in Child and Adult Neurorehabilitation in Integral Center of Brain Injury
- Master's Degree in Speech Neurorehabilitation and Vital Function Analysis
- Neuropsychologist at INEURO
- Neuropsychologist at UNER CLINIC
- Degree in Psychology from the Miguel Hernández University of Elche
- Master's Degree in Health Psychology from the Miguel Hernández University of Elche
- Master's Degree in Clinical Neuropsychology from the European University Miguel de Cervantes
- Master's Degree in Pediatric Neurology and Neurodevelopment by CEU Cardena Herrera University

#### Ms. Santacruz García, Raquel

- Specialist in Pedagogy and Nutrition
- Dietician of the Hispanic Ballet Company
- Dancer at the Andalusian Dance Center
- Graduate in Human Nutrition and Dietetics by the Catholic University San Antonio
- Specialist in Dance Pedagogy by the Theatre Institute of Barcelona
- Intermediate Degree in Classical Dance at the Conservatory of Murcia





## Course Management | 19 tech

#### Ms. Sanz Pérez, Nekane

- Clinical Speech Therapist specialized in Acquired Cerebral Palsy
- Teacher in Iberocardio for Aspace (Main Confederation and Entity for Cerebral Palsy Care in Spain)

#### Ms. Selva Cabañero, Pilar

- Nurse Specialist in Obstetric-Gynecological Nursing (Midwife)
- Obstetrical-Gynecological Nursing Teaching Unit of the University of Murcia at the University General Hospital Santa Lucía in Murcia
- Publication, Ankyloglossia and the Success of Breastfeeding, ISBN13: 978-84-695-5302-2. 2012

#### Ms. Muñoz Boje, Rocío

- Occupational Therapist Specialist in Neurorehabilitation at the Uner Clinic
- Degree in Occupational Therapy
- Occupational Therapist Specialist in Neurorehabilitation






## tech 22 | Structure and Content

#### Module 1. Dentistry and Orofacial Disorder

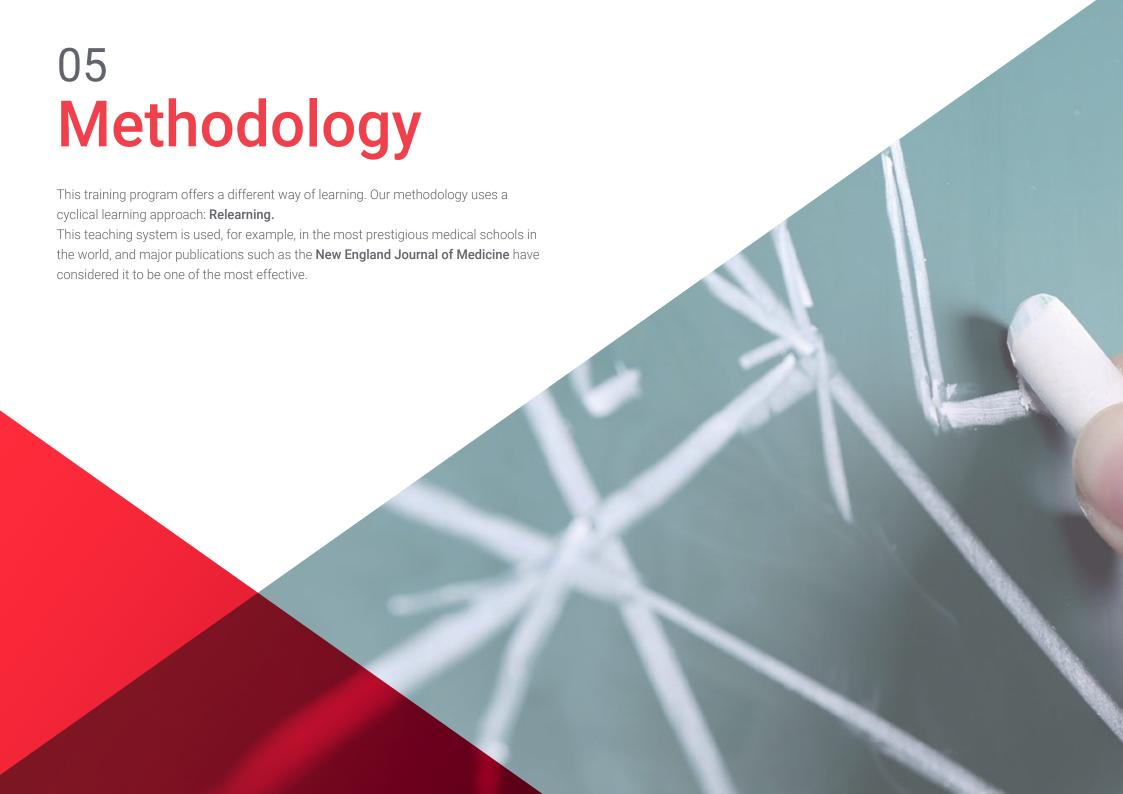
- 1.1. Dentition
  - 1.1.1. Introduction
  - 1.1.2. Tooth Growth and Development
  - 1.1.3. Classification
  - 1.1.4. Primary Dentition
  - 1.1.5. Mixed Dentition
  - 1.1.6. Permanent Dentition
  - 1.1.7. Tooth Formation and Development
- 1.2. Normal/Typical and Pathological Pattern
  - 1.2.1. Introduction
  - 1.2.2. Apparatus
  - 1.2.3. Dentolabial Deformities
  - 1.2.4. Eruptive Abnormalities
  - 1.2.5. Pathologic Patterns and Congenital Disorders
  - 1.2.6. Clinical Assessment and Examination
  - 1.2.7. Clinical Intervention
  - 1.2.8. Multidisciplinary Perspective
- 1.3. Clinical Examination and Radiographic Analysis
  - 1.3.1. Introduction
  - 1.3.2. Overview
  - 1.3.3. Teleradiography
  - 1.3.4. Ricketts' Circular Analysis
  - 1.3.5. Steiner's Cephalometric Analysis
  - 1.3.6. Bone Radiography
  - 1.3.7. Bibliography
- 1.4. Assessment
  - 1.4.1. Introduction
  - 1.4.2. Orofacial System Functions
  - 1.4.3. Aesthetic/Biofacial Analysis
  - 1.4.4. Anatomical-Functional Assessment
  - 1.4.5. Orofacial System Functions Assessment
  - 1.4.6. Atypical Swallowing
  - 1.4.7. Myofunctional Assessment Protocol
  - 1.4.8. Bibliography



## Structure and Content | 23 tech

- 1.5. Function and Form
  - 1.5.1. Introduction
  - 1.5.2. Breathing and Swallowing Disorders
  - 1.5.3. Breathing and Swallowing
  - 1.5.4. Bruxism
  - 1.5.5. Joint and Jaw Examination I
  - 1.5.6. Mandibular Dynamics Study II
  - 1.5.7. Bibliography
- 1.6. Speech Therapy Intervention
  - 1.6.1. Introduction
  - 1.6.2. Mouth Breathing
  - 1.6.3. Oral Dysfunction
  - 1.6.4. Speech Therapy Intervention in Oral Breathing
  - 1.6.5. Atypical Swallowing
  - 1.6.6. Speech Therapy Intervention in Atypical Swallowing
  - 1.6.7. Temporomandibular Joint (TMJ)
  - 1.6.8. Speech Therapy Intervention in TMJ
  - 1.6.9. Bibliography
- 1.7. Occlusion and Malocclusion
  - 1.7.1. Introduction
  - 1.7.2. Temporal Occlusion
  - 1.7.3. Temporal Occlusion Development
  - 1.7.4. Permanent Occlusion
  - 1.7.5. Permanent Occlusion Development
  - 1.7.6. Physiological and Non-Physiological Occlusion
  - 1.7.7. Static and Dynamic Occlusion
  - 1.7.8. Multidisciplinary Treatment
  - 1.7.9. Bibliography

- 1.8. Main Occlusion Classification
  - 1.8.1. Introduction
  - 1.8.2. Features
  - 1.8.3. Anteroposterior Classification
  - 1.8.4. Transversal Syndrome I
  - 1.8.5. Transversal Syndrome II
  - 1.8.6. Vertical Syndromes
  - 1.8.7. Etiopathogenesis of Malocclusions
  - 1.8.8. Bibliography
- 1.9. Dentistry and Speech Therapy
  - 1.9.1. Introduction
  - 1.9.2. Multidisciplinary Work
  - 1.9.3. Extraoral Examination
  - 1.9.4. Intraoral Examination
  - 1.9.5. Functional Examination
  - 1.9.6. Dentistry and Oral Function
  - 1.9.7. Bibliography
  - 1.9.8. Speech Therapy Intervention in Orofacial Disorder
- 1.10. Case Studies
  - 1.10.1. Introduction
  - 1.10.2. Case Study 1
  - 1.10.3. Case Study 2
  - 1.10.4. Case Study 3
  - 1.10.5. Case Study 4
  - 1.10.6. Bibliography



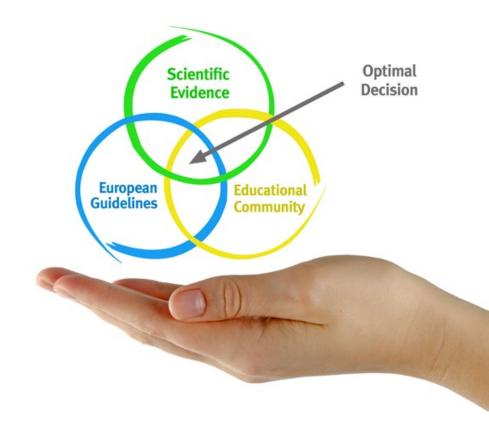


## tech 26 | Methodology

#### At TECH Education School we use the Case Method

In a given situation, what should a professional do? Throughout the program students will be presented with multiple simulated cases based on real situations, where they will have to investigate, establish hypotheses and, finally, resolve the situation. There is an abundance of scientific evidence on the effectiveness of the method.

With TECH, educators can experience a learning methodology that is shaking the foundations of traditional universities around the world.



It is a technique that develops critical skills and prepares educators to make decisions, defend their arguments, and contrast opinions.



Did you know that this method was developed in 1912, at Harvard, for law students? The case method consisted of presenting students with real-life, complex situations for them to make decisions and justify their decisions on how to solve them. In 1924, Harvard adopted it as a standard teaching method"

#### The effectiveness of the method is justified by four fundamental achievements:

- Educators who follow this method not only grasp concepts, but also develop their mental capacity, by evaluating real situations and applying their knowledge.
- 2. The learning process is solidly focused on practical skills that allow educators to better integrate the knowledge into daily practice.
- **3.** Ideas and concepts are understood more efficiently, given that the example situations are based on real-life teaching.
- **4.** Students like to feel that the effort they put into their studies is worthwhile. This then translates into a greater interest in learning and more time dedicated to working on the course.



## tech 28 | Methodology

#### Relearning Methodology

At TECH we enhance the case method with the best 100% online teaching methodology available: Relearning.

Our University is the first in the world to combine case studies with a 100% online learning system based on repetition, combining a minimum of 8 different elements in each lesson, which represent a real revolution with respect to simply studying and analyzing cases.

Educators will learn through real cases and by solving complex situations in simulated learning environments. These simulations are developed using state-of-the-art software to facilitate immersive learning.



## Methodology | 29 tech

At the forefront of world teaching, the Relearning method has managed to improve the overall satisfaction levels of professionals who complete their studies, with respect to the quality indicators of the best online university (Columbia University).

With this methodology we have trained more than 85,000 educators with unprecedented success in all specialties. All this in a highly demanding environment, where the students have a strong socio-economic profile and an average age of 43.5 years.

Relearning will allow you to learn with less effort and better performance, involving you more in your specialization, developing a critical mindset, defending arguments, and contrasting opinions: a direct equation to success.

In our program, learning is not a linear process, but rather a spiral (learn, unlearn, forget, and re-learn). Therefore, we combine each of these elements concentrically.

The overall score obtained by our learning system is 8.01, according to the highest international standards.

## tech 30 | Methodology

This program offers the best educational material, prepared with professionals in mind:



#### **Study Material**

All teaching material is produced by the specialist educators who teach the course, specifically for the course, so that the teaching content is really specific and precise.

These contents are then applied to the audiovisual format, to create the TECH online working method. All this, with the latest techniques that offer high quality pieces in each and every one of the materials that are made available to the student.



#### **Educational Techniques and Procedures on Video**

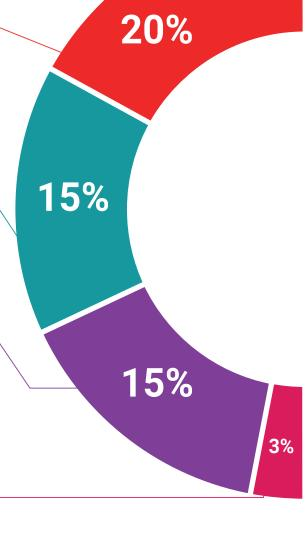
TECH introduces students to the latest techniques, with the latest educational advances, and to the forefront of Education. All this, first-hand, with the maximum rigor, explained and detailed for your assimilation and understanding. And best of all, you can watch them as many times as you want.



#### **Interactive Summaries**

The TECH team presents the contents attractively and dynamically in multimedia lessons that include audio, videos, images, diagrams, and concept maps in order to reinforce knowledge.

This exclusive multimedia content presentation training Exclusive system was awarded by Microsoft as a "European Success Story".





#### **Additional Reading**

Recent articles, consensus documents and international guidelines, among others. In TECH's virtual library, students will have access to everything they need to complete their course.

# Expert-Led Case Studies and Case Analysis extual. Therefore, TECH presents real cases in ocusing on and solving the different situations:

Effective learning ought to be contextual. Therefore, TECH presents real cases in which the expert will guide students, focusing on and solving the different situations: a clear and direct way to achieve the highest degree of understanding.



#### **Testing & Retesting**

We periodically evaluate and re-evaluate students' knowledge throughout the program, through assessment and self-assessment activities and exercises: so that they can see how they are achieving your goals.



#### Classes

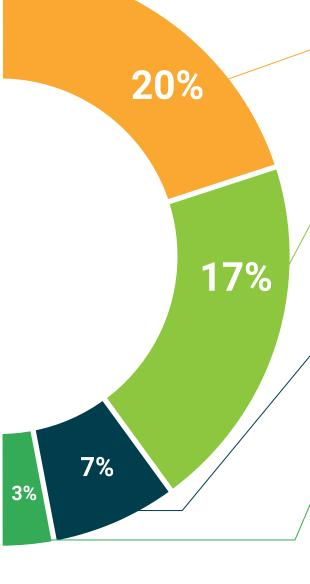
There is scientific evidence suggesting that observing third-party experts can be useful.

Learning from an Expert strengthens knowledge and memory, and generates confidence in future difficult decisions.



#### **Quick Action Guides**

TECH offers the most relevant contents of the course in the form of worksheets or quick action guides. A synthetic, practical, and effective way to help students progress in their learning.







## tech 34 | Certificate

The **Postgraduate Certificate in Dentistry and Orofacial Disorder** contains the most complete and up-to-date program on the market.

After the student has passed the assessments, they will receive their corresponding **Postgraduate Certificate** issued by **TECH Technological University** via tracked delivery\*.

The diploma issued by **TECH Technological University** will reflect the qualification obtained in the Postgraduate Certificate, and meets the requirements commonly demanded by labor exchanges, competitive examinations, and professional career evaluation committees.

Title: Postgraduate Certificate in Dentistry and Orofacial Disorder
Official N° of Hours: 150 h.



technological university



## Postgraduate Certificate Dentistry and Orofacial Disorder

- » Modality: online
- » Duration: 6 weeks
- » Certificate: TECH Technological University
- » Dedication: 16h/week
- » Schedule: at your own pace
- » Exams: online

