



Postgraduate Diploma
Digital Sculpture for Rigid
Surfaces, Machines
and Texturing

» Modality: online

» Duration: 6 months

» Certificate: TECH Technological University

» Dedication: 16h/week

» Schedule: at your own pace

» Exams: online

Website: www.techtitute.com/us/design/postgraduate-diploma/posgraduate-diploma-digital-sculpture-rigid-surfaces-machines-texturing

Index

 $\begin{array}{c|c} 01 & 02 \\ \hline & & \\ \hline &$

06 Certificate

p. 28





tech 06 | Introduction

Digital art professionals need to keep up to date with the latest advancements, since new computer tools are being incorporated into this field. Professionals need training to use and exploit these resources correctly. In this Postgraduate Diploma in Digital Sculpture for Rigid Surfaces, Machines and Texturing, the student will be able to master the different software, as well as the techniques to create machines: robots, *cybord*, ships, airplanes, land vehicles, staging accidents. The *cartoon*, its adaptation, evolution and realistic and non-photorealistic Hard Surface rendering.

You will learn everything related to texturing for digital sculpture: Systems and materials, PBR textures, color maps, mesh enhancements, texture managers, texture scanning, as well as everything related to texture *baking* and *baking* in joints. The different texture formats FBX OBJ and STL, *Low Poly* with *High Poly* detail and the treatment of materials with the *Substance Painter*. You will know how to make realistic effects with the Advanced *Substance Painter* and using SSS materials to make human skin.

This course is particularly relevant to those who work in or wish to venture into digital art, an industry where, due to rapid growth in recent years, job opportunities are being diversified, especially for experts in areas such as digital sculpture. That is why, during the program, you will also be able to specialize in sculptural techniques and their applications for the creation of rigid surfaces, as covered in the contents.

This Postgraduate Diploma, taught by TECH Technological University through an innovative, 100% *online*study methodology, allows the professional a continuous and efficient training using any device with an Internet connection. With the option to download the contents to review them offline and meet the course objectives for a Postgraduate Certificate in only 6 months.

This Postgraduate Diploma in Digital Sculpture for Rigid Surfaces, Machines and Texturing contains the most complete and up to date educational program on the market. Its most notable features are:

- Practical cases presented by experts in 3D modeling and digital sculpture
- The graphic, schematic, and practical contents with which they are created, provide scientific and practical information on the disciplines that are essential for professional practice
- Practical exercises where self assessment can be used to improve learning.
- Its special emphasis on innovative methodologies
- Theoretical lessons, questions to the expert, debate forums on controversial topics, and individual reflection assignments
- Content that is accessible from any fixed or portable device with an Internet connection



Make your way in the digital art industry and professionalize your talent with this Postgraduate Diploma in only 6 months"

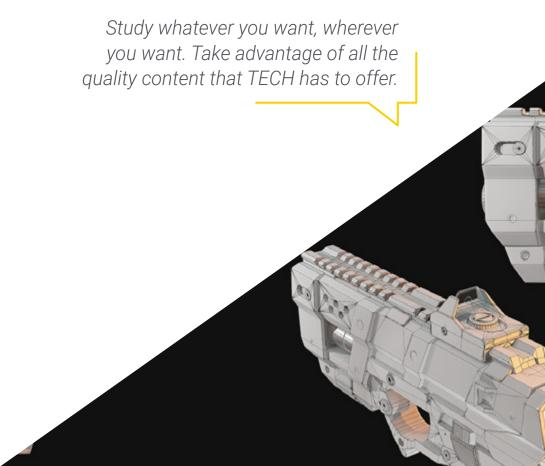


Manage the structural 3D modeling techniques commonly used in film, infoarchitecture or video games, from a professional point of view" Become skilled in digital sculpture and master the techniques for the creation of rigid surfaces, machines and textures.

The program's teaching staff includes professionals from the sector who contribute their work experience to this training program, as well as renowned specialists from leading societies and prestigious universities.

The multimedia content, developed with the latest educational technology, will provide the professional with situated and contextual learning, i.e., a simulated environment that will provide immersion training programmed to train in real situations.

This program is designed around Problem Based Learning, whereby the professional must try to solve the different professional practice situations that arise throughout the program. This will be done with the help of an innovative system of interactive videos made by renowned experts.







tech 10 | Objectives



General Objectives

- Understand the necessity of having an adequate topology at all levels of development and production
- Advanced handling and use of various organic modeling systems, *Edit Poly* and *Splines*
- Obtain specialized *Hardsurface* and infoarchitecture finishes
- Operate modeling, texturing and lighting systems in virtual reality systems
- Understand the current demands of the movie and video game industries in order to offer best results





Specific Objectives

Module 1. Hard Surface Creation

- Use modeling by means of Edit Poly and Splines
- Manage organic sculpting in an advanced way
- Create info-architecture and integrate it in Lumion
- Model scenographies using 3Ds Max and integrate them with ZBrush

Module 2. Texturing for Digital Sculpture

- Use PBR texture and material maps
- Use texturing modifiers
- Apply map-generating software
- Create baked texture
- Handle texturing to generate improvements in modeling
- Complex use of import/export systems between programs
- Advanced operation of Substance Painter

Module 3. Machine Creation

- Create, characterize and model robots, vehicles and cyborgs
- Manage internal modeling masks
- Evolve robots, vehicles and *cyborgs*, through time and study their decay by sculpting shapes and using Substance Painter
- Adapt to biomimicry, science fiction or cartoonaesthetics
- Create a lighting studio using Arnold
- Master rendering in photorealistic and non-photorealistic aesthetics.
- Launch Wireframe render



The implementation of digital sculpting in the industry is becoming more and more promising. Be prepared to overcome the challenges that come your way and open up new opportunities"






tech 14 | Course Management

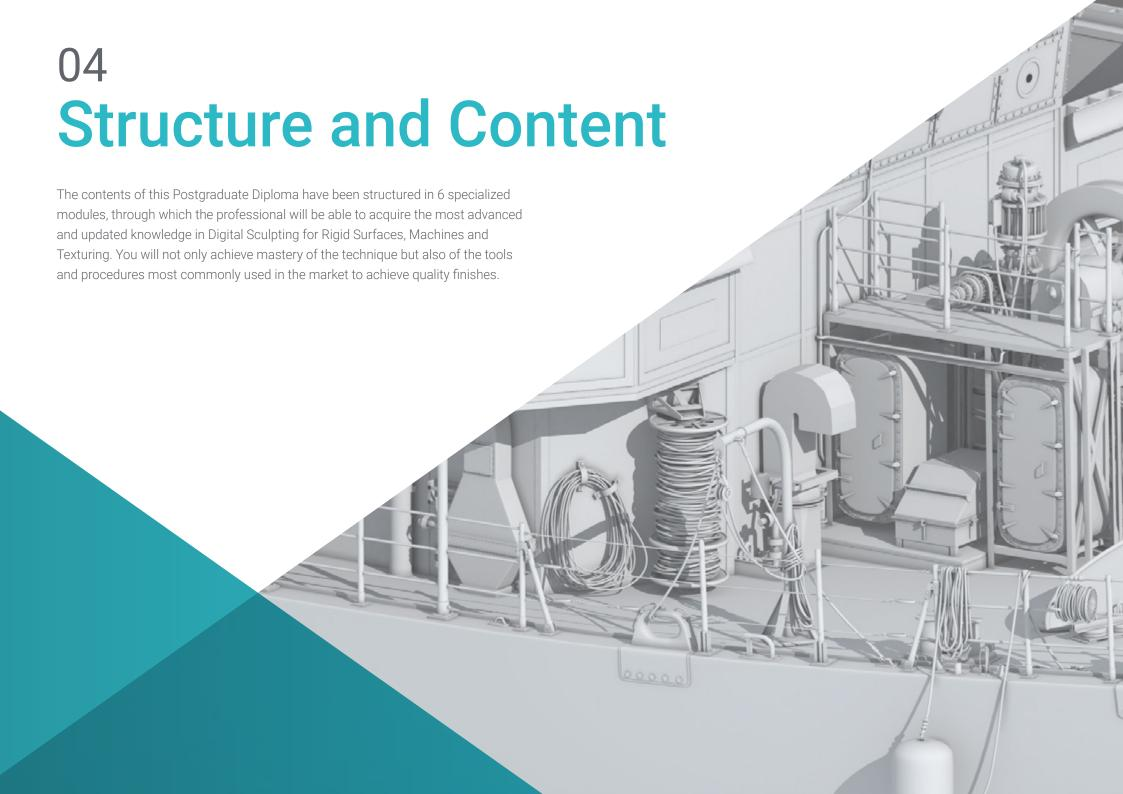
Management



Mr. Sequeros Rodríguez, Salvador

- Freelance 2D/3D modeler and generalist
- · Concept Art and 3D Models for Slicecore. Chicago
- Videomapping and modeling, Rodrigo Tamariz. Valladolic
- Professor of Higher Level Training Cycle in 3D Animation. Higher Education School of Image and Sound ESISV. Valladolic
- Professor of Higher Level Training Cycle GFGS in 3D Animation. European Institute of Design IED Madric
- 3D modeling for the falleros Vicente Martinez and Loren Fandos. Castellón
- Master's Degree in Computer Graphics, Games and Virtual Reality. URJC University. Madrid
- Degree in Fine Arts at the University of Salamanca (specializing in Design and Sculpture)








tech 18 | Structure and Content

Module 1. Hard Surface Creation

- 1.1. Sculpture Techniques and Applications
 - 1.1.1. Edit Poly
 - 1.1.2. Splines
 - 1.1.3. Organic Model
- 1.2. Edit Poly Monitoring
 - 1.2.1. Loops and Extrusions
 - 1.2.2. Containment Geometry for Smoothing
 - 1.2.3. Modifiers and Ribbon
- 1.3. Mesh Optimizations
 - 1.3.1. Quads, Trisand Ngons. When to Use
 - 1.3.2. Booleans
 - 1.3.3. Low Poly vs. High Poly
- 1.4. Splines
 - 1.4.1. Splines Modifiers
 - 1.4.2. Working Plots and Vectors
 - 1.4.3. Splines as Helpers in Scenes
- 1.5. Organic Structure
 - 1.5.1. ZBrush Interface
 - 1.5.2. Modeling Techniques in ZBrush
 - 1.5.3. Alphas and Brushes
- 1.6. Model Sheet
 - 1.6.1. Reference Systems
 - 1.6.2. Configuration of Modeling Templates
 - 1.6.3. Measurements
- 1.7. Modeling for Infoarchitecture
 - 1.7.1. Façade Modeling
 - 1.7.2. Follow-up of Plans
 - 1.7.3. Interior Modeling





Structure and Content | 19 tech

- 1.8. Scenography
 - 1.8.1. Creation of Attrezzo
 - 1.8.2. Furniture
 - 1.8.3. Detailing in ZBrush Organic Modeling
- 1.9. Masks
 - 1.9.1. Masking for Modeling and Painting
 - 1.9.2. Geometry Masks and IDS for Modeling
 - 1.9.3. Mesh Occultations, *Polygroups* and Cuts
- 1.10. 3D Design and Lettering
 - 1.10.1. Use of Shadow Box
 - 1.10.2. Model Topology
 - 1.10.3. ZRemesher Automatic Retopology

Module 2. Texturing for Digital Sculpture

- 2.1. Texturing
 - 2.1.1. Texture Modifiers
 - 2.1.2. Compact Systems
 - 2.1.3. Slate Node Hierarchy
- 2.2. Materials
 - 2.2.1. ID
 - 2.2.2. Photorealistic PBR
 - 2.2.3. Non-Photorealistic Cartoon
- 2.3. PBR Textures
 - 2.3.1. Procedural Textures
 - 2.3.2. Color Maps, Albedo and Diffuse
 - 2.3.3. Opacity and Specularity

tech 20 | Structure and Content

- 2.4. Mesh Enhancements
 - 2.4.1. Normal Mapping
 - 2.4.2. Displacement Map
 - 2.4.3. Vector Maps
- 2.5. Texture Managers
 - 2.5.1. Photoshop
 - 2.5.2. Materialize and Online Systems
 - 2.5.3. Texture Scanning
- 2.6. UVW and Banking
 - 2.6.1. Baked Hard Surface textures
 - 2.6.2. Baked Organic Textures
 - 2.6.3. Baking Joints
- 2.7. Exportations and Importations
 - 2.7.1. Texture Formats
 - 2.7.2. FBX, OBJ and STL
 - 2.7.3. Subdivision vs. Dinamesh
- 2.8. Mesh Paintings
 - 2.8.1. Viewport Canvas
 - 2.8.2. Polypaint
 - 2.8.3. Spotlight
- 2.9. Substance Painter
 - 2.9.1. ZBrush with Substance Painter
 - 2.9.2. Low Poly Texture Maps with High Poly Detail
 - 2.9.3. Material Processing
- 2.10. Substance Painter Advanced
 - 2.10.1. Realistic Effects
 - 2.10.2. Improving Baking
 - 2.10.3. SSS Materials, Human Skin



Module 3. Machine Creation

- 3.1. Robots
 - 3.1.1. Functionality
 - 3.1.2. Character
 - 3.1.3. Motor Skills in their Structure
- 3.2. Robot Exploded View
 - 3.2.1. IMM and Chisel Brushes
 - 3.2.2. Insert Mesh and Nanomesh
 - 3.2.3. Zmodeler in ZBrush
- 3.3. Cybord
 - 3.3.1. Sectioned by Means of Masks
 - 3.3.2. Trim Adaptive and Dynamic
 - 3.3.3. Mechanization
- 3.4. Ships and Aircraft
 - 3.4.1. Aerodynamics and Smoothing
 - 3.4.2. Surface Texture
 - 3.4.3. Cleaning of Polygon Mesh and Details
- 3.5. Land Vehicles
 - 3.5.1. Vehicle Topology
 - 3.5.2. Modeling for Animation
 - 3.5.3. Caterpillars
- 3.6. Passage of Time
 - 3.6.1. Credible Models
 - 3.6.2. Materials in Time
 - 3.6.3. Oxidants

- 3.7. Accidents
 - 3.7.1. Collisions
 - 3.7.2. Object Fragmentation
 - 3.7.3. Destruction Brushes
- 3.8. Adaptations and Evolution
 - 3.8.1. Biomimicry
 - 3.8.2. Sci-fi, Dystopias, Uchronies and Utopias
 - 3.8.3. Cartoon
- 3.9. Realistic Hardsurface Render
 - 3.9.1. Studio Scene
 - 3.9.2. Light
 - 3.9.3. Physical Camera
- 3.10. NPR Hardsurface Render
 - 3.10.1. Wireframe
 - 3.10.2. Cartoon Shader
 - 3.10.3. Illustration



Get a qualification with this Postgraduate Diploma and open the door to new opportunities in the labor market"





tech 24 | Methodology

Case Study to contextualize all content

Our program offers a revolutionary approach to developing skills and knowledge. Our goal is to strengthen skills in a changing, competitive, and highly demanding environment.



At TECH, you will experience a learning methodology that is shaking the foundations of traditional universities around the world"



You will have access to a learning system based on repetition, with natural and progressive teaching throughout the entire syllabus.



The student will learn to solve complex situations in real business environments through collaborative activities and real cases.

A learning method that is different and innovative

This TECH program is an intensive educational program, created from scratch, which presents the most demanding challenges and decisions in this field, both nationally and internationally. This methodology promotes personal and professional growth, representing a significant step towards success. The case method, a technique that lays the foundation for this content, ensures that the most current economic, social and professional reality is taken into account.



Our program prepares you to face new challenges in uncertain environments and achieve success in your career"

The case method is the most widely used learning system in the best faculties in the world. The case method was developed in 1912 so that law students would not only learn the law based on theoretical content. It consisted of presenting students with real-life, complex situations for them to make informed decisions and value judgments on how to resolve them. In 1924, Harvard adopted it as a standard teaching method.

What should a professional do in a given situation? This is the question we face in the case method, an action-oriented learning method. Throughout the program, the studies will be presented with multiple real cases. They will have to combine all their knowledge and research, and argue and defend their ideas and decisions.

Relearning Methodology

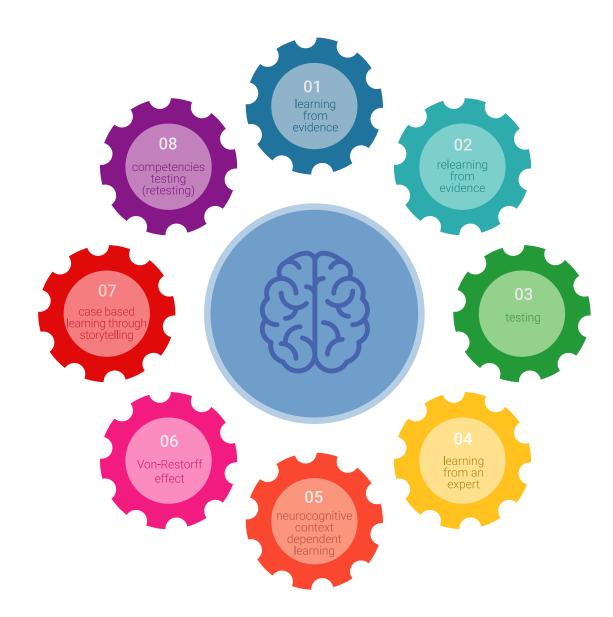
TECH effectively combines the Case Study methodology with a 100% online learning system based on repetition, which combines 8 different teaching elements in each lesson.

We enhance the Case Study with the best 100% online teaching method: Relearning.

In 2019, we obtained the best learning results of all online universities in the world.

At TECH you will learn using a cutting-edge methodology designed to train the executives of the future. This method, at the forefront of international teaching, is called Relearning.

Our university is the only one in the world authorized to employ this successful method. In 2019, we managed to improve our students' overall satisfaction levels (teaching quality, quality of materials, course structure, objectives...) based on the best online university indicators.



Methodology | 27 tech

In our program, learning is not a linear process, but rather a spiral (learn, unlearn, forget, and re-learn). Therefore, we combine each of these elements concentrically. With this methodology we have trained more than 650,000 university graduates with unprecedented success in fields as diverse as biochemistry, genetics, surgery, international law, management skills, sports science, philosophy, law, engineering, journalism, history, markets, and financial instruments. All this in a highly demanding environment, where the students have a strong socio-economic profile and an average age of 43.5 years.

Relearning will allow you to learn with less effort and better performance, involving you more in your training, developing a critical mindset, defending arguments, and contrasting opinions: a direct equation for success.

From the latest scientific evidence in the field of neuroscience, not only do we know how to organize information, ideas, images and memories, but we know that the place and context where we have learned something is fundamental for us to be able to remember it and store it in the hippocampus, to retain it in our long-term memory.

In this way, and in what is called neurocognitive context-dependent e-learning, the different elements in our program are connected to the context where the individual carries out their professional activity.

This program offers the best educational material, prepared with professionals in mind:



Study Material

All teaching material is produced by the specialists who teach the course, specifically for the course, so that the teaching content is highly specific and precise.

These contents are then applied to the audiovisual format, to create the TECH online working method. All this, with the latest techniques that offer high quality pieces in each and every one of the materials that are made available to the student.



Classes

There is scientific evidence suggesting that observing third-party experts can be useful.

Learning from an Expert strengthens knowledge and memory, and generates confidence in future difficult decisions.



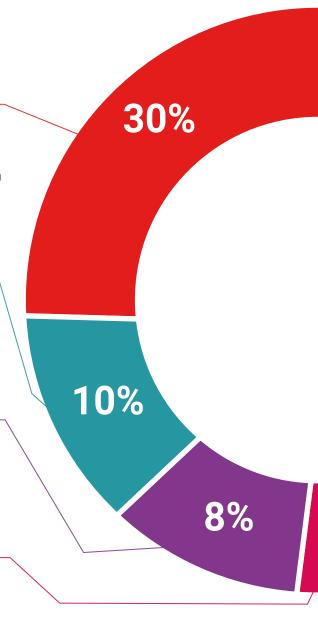
Practising Skills and Abilities

They will carry out activities to develop specific skills and abilities in each subject area. Exercises and activities to acquire and develop the skills and abilities that a specialist needs to develop in the context of the globalization that we are experiencing.



Additional Reading

Recent articles, consensus documents and international guidelines, among others. In TECH's virtual library, students will have access to everything they need to complete their course.





Students will complete a selection of the best case studies chosen specifically for this program. Cases that are presented, analyzed, and supervised by the best specialists in the world.



Interactive Summaries

The TECH team presents the contents attractively and dynamically in multimedia lessons that include audio, videos, images, diagrams, and concept maps in order to reinforce knowledge.

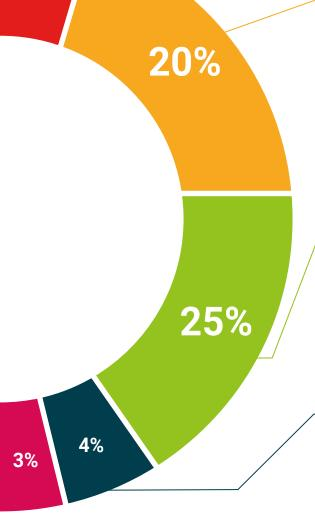


This exclusive educational system for presenting multimedia content was awarded by Microsoft as a "European Success Story".

Testing & Retesting

We periodically evaluate and re-evaluate students' knowledge throughout the program, through assessment and self-assessment activities and exercises, so that they can see how they are achieving their goals.









tech 32 | Certificate

This **Postgraduate Diploma in Digital Sculpture for Rigid Surfaces, Machines and Texturing** contains the most complete and up to date program on the market.

After passing the assessments, the student will receive their corresponding **Postgraduate Diploma** issued by **TECH Technological University** via tracked delivery*.

The diploma issued by **TECH Technological University** will reflect the qualification obtained in Postgraduate Diploma, and meets the requirements commonly demanded by labor exchanges, competitive examinations, and professional career evaluation committees.

Title: Postgraduate Diploma in Digital Sculpture for Rigid Surfaces, Machines and Texturing

Official No of hours: 450 h.



^{*}Apostille Convention. In the event that the student wishes to have their paper diploma issued with an apostille, TECH EDUCATION will make the necessary arrangements to obtain it, at an additional cost.

health confidence people education information tutors guarantee accreditation teaching institutions technology learning



Postgraduate Diploma
Digital Sculpture for Rigid
Surfaces, Machines
and Texturing

- » Modality: online
- » Duration: 6 months
- » Certificate: TECH Technological University
- » Dedication: 16h/week
- » Schedule: at your own pace
- » Exams: online

